

How Are The People of New York City Doing?

Fiscal 2022 Preliminary Plan Fact Sheet

COVID-19 in New York City

COVID-19 **Confirmed Cases**

NYC: 596,618 US: 27,993,504

*Excess Deaths:

NYC: 28,632 US: 536,566

Confirmed Deaths

NYC: 23,912 US: 498,993

COVID 19 Vaccine Total Doses Administered

NYC: 1,547,983 US: 65,032,083

Total Doses Delivered

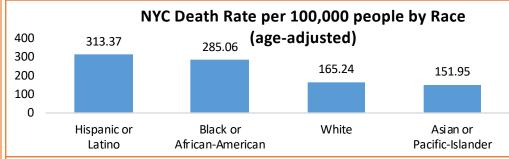
NYC: 2,010,010 US: 82,114,370

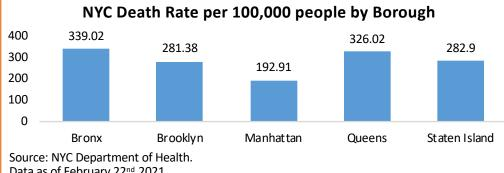
NYC Adults Vaccinated

Partially: 365,942 Fully: 410,523

Source: NYC Department of Health and CDC. Data as of February 23rd, 2021.

*Deaths that were found to be in excess of the seasonal expected baseline. Data as of February 6th, 2021.

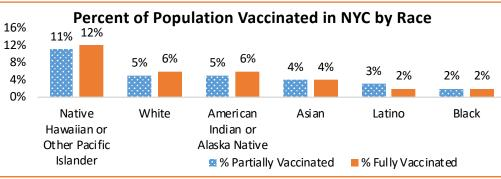


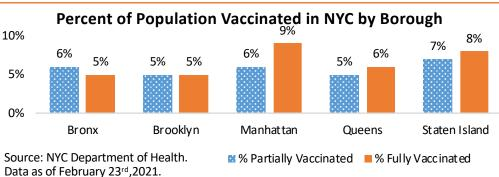


Data as of February 22nd,2021.

As of February 23rd,2021, there are 23,912 confirmed COVID-19 deaths in New York City. The highest rates of deaths were concentrated in communities of color and within the boroughs of Queens and the Bronx.

New York City COVID-19 Vaccination





Native Hawaiian or Other Pacific Islander have the highest rate of vaccination among adults in New York City while Black and Latinos are being left behind. Also, Manhattan and Staten Island have the highest vaccination rate among boroughs in New York.

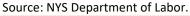
New York City Employment

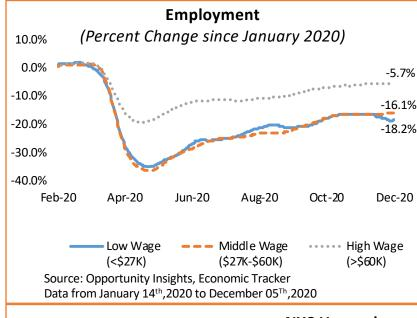
| New York City Employment (number in thousands) | December 2020 | Change from December 2019 to December 2020 | |
|--|------------------|--|---------|
| | | Number | Percent |
| Total Nonfarm | 4,161.8 | -579 | -12.2 |
| Natural resources, Mining and Construction | 137.8 | -19.1 | -12.2 |
| Manufacturing | 55.5 | -11.8 | -17.5 |
| Trade, transportation, and utilities | 567.1 | -84.8 | -13.0 |
| Information | 210.9 | -1.7 | -0.8 |
| Financial activities | 456.6 | -27.1 | -5.6 |
| Professional and business services | 719.4 | -88.0 | -10.9 |
| Education and health services | 1019.1 | -72.7 | -6.7 |
| Leisure and hospitality | 246.1 | -223.2 | -47.6 |
| Other Services | 164.5 | -31.7 | -16.2 |
| Government | 584.8 | -17.9 | -3.0 |

As of December 2020th, Information, government, financial activities, and education and health services sectors have had minimal job losses. However, leisure & hospitality has lost nearly half jobs over the past year.


Low & middle wage workers are seeing higher unemployment than high wage workers. Since January 2020, employment in low and middle wage income decreased by 18.2 percent and 16.1 percent respectively. Nearly three times the percent change of that of high wage workers.

All boroughs have seen big increases in unemployment, but the Bronx is by far worst hit.



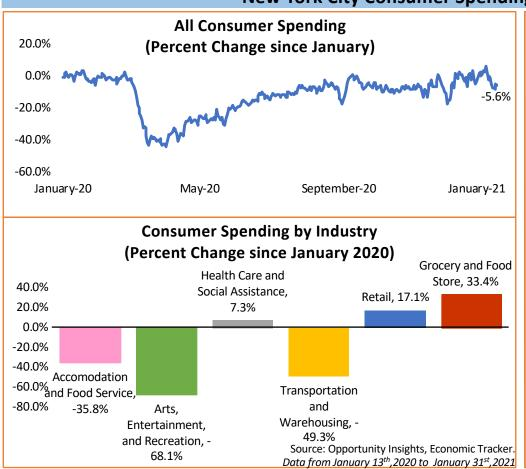


Data from March 28th, 2020 to February 13th, 2021





New York City Consumer Spending

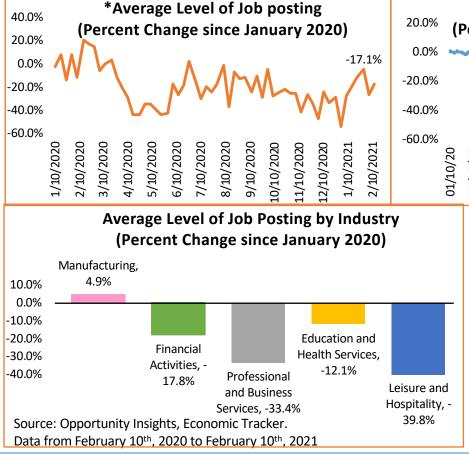


As of January 31, 2021, total spending by all consumers in NYC decreased by 13.9 percent compared to January 2020. This only accounts for people using credit/debit cards.

The arts, entertainment, and recreation industry has been hit the hardest with a loss of 68.1 percent since January of last year in consumer spending. Other industries, such as the transportation and warehousing, and the accommodation and food service industries saw lost in consumer spending during the same time period of 49.3 percent and 35.8 percent, respectively.

On the other hand, the grocery and food store industry saw a jump of 33.4 percent in consumer spending since January. Other industries such as retail and health care and social assistance saw a jump in consumer spending of 17.1 percent and 7.3 percent, respectively.

New York City Businesses



20.0% (Percent Change since January 2020)

0.0%

-20.0%

-40.0%

-60.0%

(Percent Change since January 2020)

0.0%

-20.0%

-20.0%

-41.5%

02/01/20

02/01/40

02/01/10

02/01/10

12/01/10

12/01/70

Small Businesses Open

Overall, there were 17.1 percent less job openings and 41.5 percent fewer small businesses open in New York City in February 10th, 2021 compared to January 2020.

The highest decreased in job postings in the city took place in the Leisure and Hospitality industry, followed by the professional and businesses services. The manufacturing industry was the only industry that gained job posting during the same time period.