# THE COUNCIL OF THE CITY OF NEW YORK

Hon. Corey Johnson Speaker of the Council

Hon. Daniel Dromm Chair, Finance Committee

Hon. Stephen T. Levin Chair, Committee on General Welfare

Hon. Rory I. Lancman Chair, Committee on Justice System



Report of the Finance Division on the Fiscal 2020 Executive Plan and the Fiscal 2019 Preliminary Mayor's Management Report for the

### Human Resources Administration's Office of Civil Justice

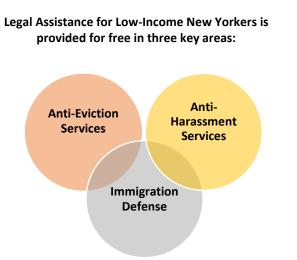
May 22, 2019

**Finance Division** Monica Pepple, Financial Analyst Peter Butler, Financial Analyst Eisha Wright, Unit Head

Latonia McKinney, Director Regina Poreda Ryan, Deputy Director Nathan Toth, Deputy Director Paul Scimone, Deputy Director

### Office of Civil Justice

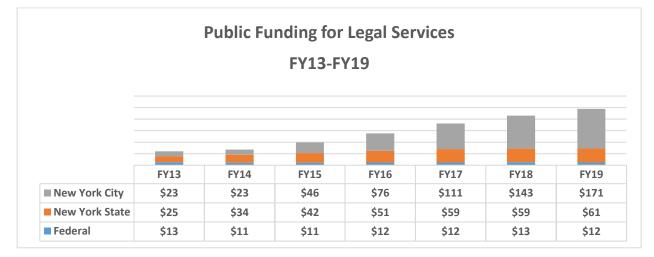
The Office of Civil Justice (OCJ or the Office) advises and assists the Administration in understanding and meeting the civil legal service needs of low-income New Yorkers. HRA's Office of Civil Justice oversees the provision of free civil legal services contracts for New Yorkers in need, including tenants facing eviction, immigrant New Yorkers in need of deportation defense and other services, access to benefits, support for survivors and victims domestic violence, assistance for veterans, and other legal assistance for tenants in need.



This report provides an overview of the portion of the HRA budget that supports the Office of Civil Justice. The first section provides a historical overview of public funding for civil legal services for New Yorkers. This is followed by a section which provides an overview of the Fiscal 2020 Executive Budget for civil legal services with a discussion of the year-over-year changes. The report then provides information on multi-agency initiatives OCJ is involved with, followed by a review of City Council Legal Services Initiatives managed by HRA.

# Public-Funding for Civil Legal Services

Public funding for civil legal services is primarily allocated through contracts administered by OCJ. During the last several years public funding for civil legal services has grown by more than 300 percent, from \$60.4 million in Fiscal 2013 to \$244.6 million in Fiscal 2019; this includes City, State, and federal funding. The Executive Budget proposes an allocation of \$153.2 million in Fiscal 2020. The chart below shows City spending for civil legal services. New York City's share has grown from \$22.6 million in Fiscal 2013 to \$171 million in Fiscal 2019. In Fiscal 2019, the Administration baselined funding of \$139.7 million, and City Council allocated discretionary funding of \$31.3 million, bringing the total City investment for civil legal services programs to \$171 million.



#### Dollars in Millions

Source: Office of Civil Justice 2018 Annual Report

### Fiscal 2020 Executive Budget Highlights

The Fiscal 2020 Executive Budget for legal services contracts within HRA's OCJ Office totals \$153.2

million, an increase of \$6.2 million compared to the Fiscal 2019 Adopted Budget of \$147 million. This increase is mainly due to the expansion of the Universal Access to Counsel initiative that offers free legal counseling and representation to New Yorkers in housing court.

The chart to the right provides an overview of the Other Than Personal Services (OTPS) budget for legal services as of the Fiscal 2020 Executive Budget. This includes actual expenditures for Fiscal 2017 and Fiscal 2018, the Fiscal 2019 Adopted Budget, and the Fiscal 2019 and 2020 Budgets as of the Executive Plan.

 \$159,627
 \$153,187

 \$100,082
 \$100,082

 \$100,082
 \$100,082

 \$100,082
 \$100,082

 \$100,082
 \$100,082

 \$100,082
 \$100,082

 \$100,082
 \$100,082

 \$100,082
 \$100,082

 \$100,082
 \$100,082

 \$100,082
 \$100,082

 \$100,082
 \$100,082

 \$100,082
 \$100,082

 \$100,082
 \$100,082

 \$100,082
 \$100,082

 \$100,082
 \$100,082

 \$100,082
 \$100,082

 \$100,082
 \$100,082

 \$100,082
 \$100,082

 \$100,082
 \$100,082

 \$100,082
 \$100,082

 \$100,082
 \$100,082

 \$100,082
 \$100,082

 \$100,082
 \$100,082

 \$100,082
 \$100,082

 \$100,082
 \$100,082

 \$100,082
 \$100,082

 \$100,082
 \$100,082

 \$100,082
 \$100,082

 \$100,082
 \$100,082

 \$100,082
 \$100,082

 \$100,

## Legal Services OTPS Spending

### Budget Structure and Staffing

Since OCJ is not an independent city agency, it does not have its own budget. The Office is funded in HRA, which is a \$10.2 billion agency with many other offices, divisions, and programs that support New Yorkers. Currently, neither the HRA budget, nor any of the supplementary budget reports provided by the Office of Management and Budget (OMB) include a section that schedules all of the resources used by OCJ. As a result, it is difficult to independently track how much of the budget supports OCJ operations, or how much OCJ is allocating to its various programs. The Council recognizes that HRA did create a new Unit of Appropriation (U/A) and program area for Legal Services in Fiscal 2017, and that a new Unit of Appropriation (U/A) for Personal Services will be introduced in

Fiscal 2020, per an agreement between the Council and the Administration that was made after the Executive Budget was announced. Since this agreement is brand new, the Executive Financial Plan does not recognize this change. The budget does, however, include a small amount of funding for the U/A 103 (public assistance) that the Council hopes will not be reflected in future fiscal years. Of the \$153.2 million amount budgeted, almost all of the funding (98 percent) is in U/A 107 (legal services). The U/As are broad and do not provide a breakdown of the legal service programs. While the budget does include specific budget codes tied to programs, funding is not appropriately allocated and therefore, not transparent.

The Office currently includes 41 staff, including central administration, program development staff, a contract management team, and a group of HRA liaisons located in the Housing Courts who help connect individuals to legal service providers and other HRA administered benefits as needed. OCJ is part of the Homelessness Prevention Administration (HPA) which was created to streamline HRA's work in homelessness prevention, rental assistance and early intervention. While HRA has always provided preventive services, the efforts are now housed in a single division. HPA works with the Department of Homeless Services (DHS), the NYC Housing Authority (NYCHA) and many other organizations and City agencies to prevent homelessness and assist families and individuals to of maintain stable, affordable housing in their communities.

### **Financial Plan Summary**

HRA's Legal Services Program Area provides funding for various legal services programs to assist individuals and families. The program area includes two OTPS units of appropriation for the Legal Services contracts (U/A 103 and U/A 107). Within the U/As are budget codes which more accurately define program spending: Access to Counsel, Anti-Eviction Services, Deportation Defense, and Other Expenses. The chart below provides actual expenditures for Fiscal 2017 and Fiscal 2018, the Fiscal 2019 Adopted Budget, and the Fiscal 2019 and 2020 Budgets as of the Executive Plan.

		2017	2018	2019	Executive Plan		*Difference
Dollars in Thousands		Actual	Actual	Adopted	2019	2020	2019-2020
Other than Personal Services Spending							
103 - Public Assistance		\$0	\$0	\$3,125	\$2,131	\$3,125	\$C
107 - Legal Services		100,082	120,977	143,900	157,496	150,063	6,163
	TOTAL	\$100,082	\$120,977	\$147,025	\$159,627	\$153,187	\$6,163
Funding							
City Funds				\$113,484	\$125,663	\$110,042	(\$3,442)
Federal - TANF				30,416	31,833	40,021	9,605
Intra City				3,125	2,131	3,125	0
	TOTAL	\$100,082	\$120,977	\$147,025	\$159,627	\$153,187	\$6,163
Contracts							
Homeless Family Services				139	139	77	(62)
Professional Services -Legal Services				0	1	0	0
	TOTAL			139	140	77	(62)

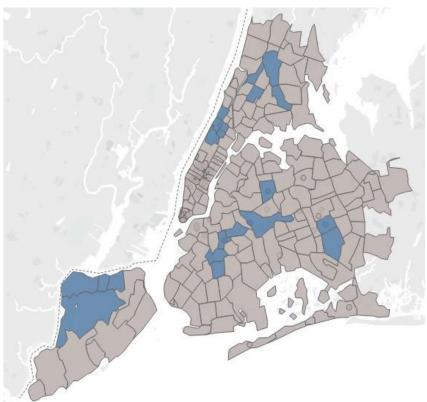
The Fiscal 2020 Executive Plan for legal services totals \$153.2 million, all of which funds contractual services through 77 contracts. Of that amount, approximately \$110 million is City tax-levy and \$43 million is non-city funding. The contracting level for Fiscal 2020 will increase after the budget is adopted and reflects the Council's discretionary funding. The Office's budget recognizes a \$6.2 million increase in Fiscal 2020, mainly due to increased funding for Access to Counsel. The Fiscal 2019 Budget

grew by \$12.6 million, the majority was directed toward Access to Counsel and a small portion, \$800,000, was allocated toward a single contract with Brooklyn Legal Services Corporation A for outreach services to community members in North Brooklyn. This contract was the result of a settlement associated with a decade long lawsuit against a housing developer. The \$800,000 in Fiscal 2019 represents the first year of a three-year contract totaling \$2.4 million; allocations will be added each year to represent the full contract amount to provide counseling and legal representation for local residents who believe they were discriminated against while seeking housing.

### Office of Civil Justice Programs Overview

### Anti-Eviction Services

**Homelessness Prevention Law Project (HPLP)/ Universal Access to Counsel.** The HPLP program offers legal representation in housing court to low-income New Yorkers facing eviction and displacement. People who earn up to 200 percent of the federal poverty level are eligible for free counsel. New Yorkers earning more than the federal poverty level receive free legal advice and help



navigating the court system. Program attorneys are available in all housing courts and provide an array of legal services that help ensure that low-income families facing eviction or other potential loss of housing remain housed and avoid becoming homeless and entering shelters. The HPLP acts as an umbrella for the associated contracts with Universal Access to Counsel. The Executive Plan includes \$75.9 million for the HPLP/ Universal Access to Counsel program.

**Universal Access to Counsel** In August 2017, New York City became the first city in the country to offer legal services to

tenants facing eviction in housing court and NYCHA tenancy termination proceedings. Once the program is fully implemented, any New Yorker who meets the income requirement will be guaranteed free legal representation while facing his or her landlord in court; those earning more will be offered free legal advice. The program will be phased in over the course of the next several years, adding new neighborhoods each year, for a total investment of \$155 million by Fiscal 2022. The Office has not identified the zip codes for Fiscal 2020 to the Council yet.

The City estimates an additional 400,000 New Yorkers each year will qualify for legal help in Housing Court. Neighborhoods targeted for services, identified by zip code, were based on several factors including: shelter entries, the prevalence of rent-regulated housing, the volume of eviction

proceedings in the zip code, availability of other OCJ-funded legal services programs, among others. The map above shows the current zip codes served as of Fiscal 2019.

		I	Households Assisted		Individuals Assisted			
		Brief/ Full Legal				Full Legal		
		Advice	Representation	Total	Brief/ Advice	Representation	Total	
	The Bronx	402	3,460	3,862	1,073	9,487	10,560	
	Brooklyn	146	1,822	1,968	313	4,247	4,560	
UA Zip	Manhattan	109	1,252	1,361	235	2,785	3,020	
Codes	Queens	145	421	566	396	1,300	1,696	
	Staten Island	45	465	510	119	1,380	1,499	
	Total	847	7,420	8,267	2,136	19,199	21,335	
	The Bronx	1,711	3,211	4,922	4,800	8,980	13,780	
New	Brooklyn	2,191	4,236	6,427	5,831	11,719	17,550	
Non-	Manhattan	978	1,446	2,424	2,045	3,498	5,543	
UA Zip Codes	Queens	1,237	1,680	2,917	3,649	4,994	8,643	
Codes	Staten Island	57	635	692	147	1,847	1,994	
	Total	6,174	11,208	17,382	16,472	31,038	47,510	
TOTAL NYC		\$7,021	\$18,628	\$25,649	\$18,608	\$50,237	\$68,845	

### Legal Services for Tenants Facing Eviction in Housing Court

Source: Office of Civil Justice Universal Access to Counsel 2018 Report

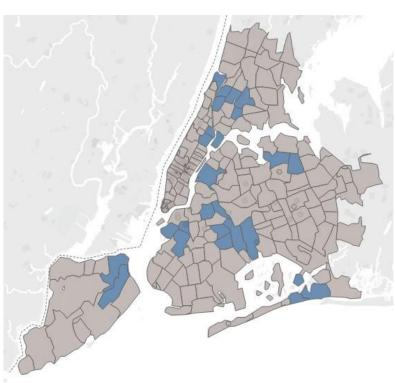
As shown in the table above, in Calendar Year 2018, OCJ provided legal services to over 25,649 families and 68,845 individuals facing eviction in housing court in every borough and 177 zip codes. Of those who were provided with full legal representation, 84 percent of households and 83 percent of individuals were allowed to remain in their residence, with only 16 percent and 17 percent of households and individuals, respectively, who were required to leave. Successful outcomes varied across the City; tenants in Manhattan (93 percent), the Bronx (90 percent), and Brooklyn (83 percent) remained in their homes and apartments at greater rates than in Queens and Staten Island (both 67 percent). Outcomes for tenants facing eviction in NYCHA administrative termination tenancy proceedings experienced higher rates of success with 97 percent of households and 98 percent of individuals who were allowed to remain in their residence.

#### Plans for Expansion of Universal Access to Counsel.

In addition to zip code expansion, according to the Office's Universal Access to Counsel 2018 Report, OCJ is working with legal providers and NYCHA to develop a program model to provide comprehensive access to legal services for NYCHA tenants facing termination of tenancy proceedings. The program will offer legal services on site where NYCHA administers termination proceedings for seniors in NYCHA households who are facing tenant termination and is a part of expansion of Universal Access.

**Anti-Harassment Tenant Protection (AHTP).** The Executive Plan includes \$44.3 million in Fiscal 2020 for AHTP. The November 2018 Plan added \$12.9 million in Fiscal 2019 to allow legal service providers to expand their operations across the city. The program provides legal representation in Housing Court and resources for tenant outreach and pre-litigation services with the intention of preventing

### Zip Codes Served by AHTP in Fiscal Year 2019



displacement. Services have been focused on several neighborhoods that have been identified as having a highrisk for landlord harassment including threats, housing disrepair, pressure tactics, and generally corrupt behavior. The map to the left shows the zip codes where the AHTP program is active.

Housing Help Program. The Executive Financial Plan includes \$3 million in Fiscal 2020 for the Housing Help Program. This program aims to prevent homelessness through holistic legal, financial and social service interventions that an help individuals avoid entering a shelter. It is a partnership with the Robin Hood Foundation, the Legal Aid Society, and the Mayor's Fund for the City of New York.

#### **Assigned Counsel Project for Seniors**

**(ACP).** The Executive Plan provides \$868,000 in Fiscal 2020 for ACP. This program provides legal services to seniors in New York City's Housing Court; the contract was previously housed in the Department for the Aging (DFTA), and moved to OCJ in Fiscal 2019. OCJ and DFTA work collaboratively to provide these services.

### Deportation Defense

Individuals without legal authorization to live in the United States, (those with expired visas or those who entered the United States without doing so through formal immigration processes) often have inadequate legal representation and face a myriad of barriers and fear of removal when seeking legal representation. The City has partnered with local community-based organizations to develop programs and support services for immigrant New Yorkers to help them navigate the country's complex legal system. During the past six fiscal years, City funding for immigration legal services has risen sevenfold, from \$6.8 million in Fiscal 2013 to \$48.3 million this year. The Council has increased its commitment to immigration legal services from \$4.6 million in Fiscal 2013 to \$17.4 million in Fiscal 2019.



#### Dollars in Millions

Source: Office of Civil Justice 2017 Annual Report

The Fiscal 2020 Executive Budget includes support for a variety of free legal services programs for low-income immigrant New Yorkers in need of legal advice or representation on immigration matters. Below are the programs associated with immigration and deportation defense within the OCJ Office, however, it is not clear within the budget how much funding is allocated to each specific program area. Funding for these programs rests within Deportation Defense and Anti-Eviction Services.

- Immigration Opportunity Initiative/ Deportation Defense (IOI). The Fiscal 2020 Executive Budget Plan includes \$19.6 million for IOI. The OCJ contracts with providers to deliver legal services to non-citizens to assist in matters ranging from complex cases, citizenship and lawful permanent residency applications, to more complex immigration matters, including asylum applications and removal defense work. Deportation Defense receives \$13.7 million, while the Immigration Opportunity Initiative includes \$5.9 million.
- ActionNYC. The Fiscal 2020 Executive Budget Plan supports an \$8.7 million investment for ActionNYC. ActionNYC is a joint program with the Mayor's Office of Immigrant Affairs (MOIA), HRA, and City University of New York (CUNY) that provides legal representation in immigration matters such as citizenship, green card renewals, temporary protected status, and others.
- **Community Services Block Grant Funded Legal Services (CSBG)**. The Fiscal 2020 Executive Budget Plan includes \$2.1 million to support CSGB. This program provides legal assistance to help adults and youth attain citizenship, as well as services targeted toward survivors of domestic violence

and human trafficking, and low-wage immigrant workers at risk of exploitation and violation of their rights, as well as immigrant youth in foster care.

• Legal Services for Immigrant Survivors of Domestic Violence. This program is not funded within the OCJ Office, but supports domestic violence related legal services for immigrant survivors. This program is administered by HRA's Office of Emergency Intervention Services in partnership with OCJ, MOIA, and the Office to End Gender based Violence. This investment was recommended by the New York City Domestic Violence Task Force in 2017 and is supported by a \$500,000 annual investment.

### Fiscal 2019 Preliminary Mayor's Management Report (PMMR) Performance Measures

The Fiscal 2019 PMMR outlines the responsibilities and goals of the Office of Civil Justice within HRA. OCJ's mission is to coordinate, evaluate, and improve civil legal services for low-income New Yorkers. The Fiscal 2019 PMMR mentions OCJ's service goal of providing homelessness prevention benefits and services to eligible children and adults. The chart highlights OCJ's performance statistics for Fiscal 2016 to 2018 and four-month actual data for Fiscal 2018 and Fiscal 2019.

Reduce Homelessness Among Children and Adults							
Performance Indicators	Actual			Target		4-Month Actual	
Performance indicators	FY16	FY17	FY18	FY19	FY10	FY18	FY19
Low-income cases facing eviction and							
homelessness who were assisted with legal							
services in Housing Court	11,837	16,702	25,156	*	*	8,014	8,899

- The caseloads have increased parallel with the increase of funding in Fiscal 2018 to Access to Counsel.
- The increased investment in civil legal services and right to counsel has led to a decrease in residential evictions by marshals across the City; As of February, residential evictions had declined 14 percent in 2018, to about 18,000, compared to 21,074 in 2017.<sup>1</sup>

### **City Council Initiatives**

In Fiscal 2019, the Council added \$25 million to HRA's budget for eight civil legal services initiatives, an increase of nine percent compared to \$23 million in Fiscal 2018. City Council-funded civil legal services initiatives managed by HRA include the following.

 Immigrant Opportunities Initiative – \$2.6 million. The Immigrant Opportunities initiative supports services that help immigrant adults to

2019 Council Inititives	
Dollars in Thousands	
Council Initiatives	
Immigrant Opportunities Initiative	2,576
Legal Services for Low Income New Yorkers	5,050
Legal Services for the Working Poor	3205
Legal Services for Veterans	450
Low Wage Worker Support	500
New York Immigrant Family Unity Project	10,000
Supportive Alternatives to Violent Encounters (SAVE)	850
Unaccompanied Minors Children and Families	2,282
TOTAL	\$24,913

gain access to information and resources to strengthen their participation in the democratic process. Specifically, this initiative provides legal services for recent immigrants to assist with applications for citizenship or permanent residency, and various other immigrant related legal services.

<sup>&</sup>lt;sup>1</sup> https://www1.nyc.gov/office-of-the-mayor/news/075-19/mayor-de-blasio-record-breaking-37-decrease-evictions-citywide

- Legal Services for Low-Income New Yorkers \$5 million. Legal Services for Low-Income New Yorkers provides full legal representation for matters that include unemployment insurance, supplemental security income, consumer-finance, education, and employment, family, juvenile, health, housing, income maintenance, individual rights and miscellaneous benefits.
- Legal Services for the Working Poor \$3 million. Legal Services for the Working Poor initiative provides full legal representation for working poor in matters that include assistance in preventing eviction, foreclosure, improvement of living conditions, removal of hazardous housing conditions, housing code enforcement actions, emergency grants to prevent homelessness, disability benefits, immigration assistance, workplace abuses, consumer protections from creditors, recovery of illegal rents, and improper rent changes, and domestic violence.
- Legal Services for Veterans \$450,000. Legal Services for Veterans supports legal representation for New York City veterans in the areas of family law, housing, public benefits, healthcare, homecare, financial planning and consumer protection.
- Low Wage Worker Support \$500,000. Funding supports outreach efforts and referral services to low-wage workers in need of employment related to civil legal services. In addition to funding from the Council, the Administration baselined \$2 million, making the total funding for this initiative \$2.5 million.
- New York Immigrant Family Unity Project \$10 million. The New York Immigrant Family Unity
  Project program supports full legal representation for New Yorkers detained and facing
  deportation who cannot afford an attorney. Services included are master calendar, bond and
  individual merit hearings, appeals and social work services. An additional \$1.6 million to support
  this program was included in the Executive Budget, due to testimony from advocates citing higher
  caseloads, more jail visits, and erratic court schedules, all contributing to higher hours required
  by attorneys to complete cases in a timely manner.
- Supportive Alternatives to Violent Encounters (SAVE) \$850,000. SAVE funding supports legal service organizations that provide domestic violence victims appearing in court with a range of services that include prevention, direct legal representation, counseling and referrals.
- Unaccompanied Minors and Families \$2.2 million. The Unaccompanied Minors and Families
  program funding supports legal counsel for children in removal proceedings, and social services
  to children appearing on the Juvenile and Surge Dockets in New York Immigration Court to assist
  minors in navigating the immigration system. This initiative also provides legal services to adults
  with children to ensure that adults and their children have access to critical educational, health
  and mental health services.

### Annual Report – 2018

In March 2019, the Office released its third annual report, along with a supplemental report on the first year of the Universal Access to Counsel. Overall, the Annual Report illustrates a combination of positive and concerning trends in Fiscal Year 2018. Some key takeaways are:

- **Reductions in Residential Evictions**. In 2018, 18,000 marshal evictions occurred, compared to 2013 when there were 29,000. This represent a 37 percent decline.
- Leveling the Playing Field in Housing Court. Only one percent of tenants appearing in Housing Court for eviction cases were represented by attorneys in 2013, compared to approximately 30

percent in the last quarter of Fiscal Year 2018. The rate increases to 56 percent in neighborhoods targeted in the first wave of implementing Universal Access.

- Foreclosure Cases are Declining. The number of foreclosures cases filed in the five boroughs fell by 42 percent from 2013 to 2017.
- Legal Representation Rates for Foreclosure are Dropping. The Bronx saw an increase in legal representation in foreclosure court cases, but every other borough is experiencing a decline. The overall rate in New York City took a steep drop to 48.4 percent in 2017, a significantly lower rate than in 2016, which was 53.4 percent.
- A Growing Segment of Immigrants Facing Deportation. While a majority of immigrants facing deportation in court are represented by counsel, there is a growing need for representation in the wake of escalated immigration enforcement, which has required OCJ to allocate increase funding.

This was OCJ's third annual report, and the presentation of information changed in ways that brought new questions for the Council.

- Elimination of the "Strategic Plan" section. The previous two reports included a section called "Strategic Plan," which would dive into the three-year projections and targets for each legal service offered. While some of this information was integrated elsewhere in the report, it is profoundly disappointing to the Council that three-year projections were omitted this year.
- Universal Access to Counsel Supplementary Report. In addition to the annual report, OCJ provided a supplementary report specifically on the new Universal Access to Counsel program. This supplementary report offered detailed numbers on which zipcodes and neighboods had UA implemented in Fiscal 2018, the first full year of operation. Unfortunately, this report does not explain the rationale on how neighborhoods were prioritized, nor does it give the schedule for future implementation.