FY 2025-2029

FIVE-YEAR CAPITAL PLAN PROPOSED AMENDMENT

SCHOOL-BASED EDITION **BY CITY COUNCIL DISTRICT**

February 2025

NYC School Construction Authority



Mayor Eric L. Ádams Department of Education

TABLE ERE

FY 2025-2029 Five-Year Capital Plan February 2025 Proposed Amendment

Cover Artwork Credit: Gisela Insuaste, *Crossings & Pathways*, 2022, PS 254, Brooklyn Natalia Nakazawa, *The Bronx Through Time*, 2022, Samara Community School, Bronx Alex Yanes, *Better than Yesterday*, 2022, Tommie Agee Educational Campus, Queens

Table of Contents

EXECUTIVE SUMMARY	5
CAPACITY	11
Introduction	13
New Capacity	16
Capacity to Support Removal of Temporary Structures	19
Temporary Structure Removal/Playground Redevelopment	19
Facility Replacement	19
Early Education	20
HEALTHY SCHOOLS	22
Introduction	24
Electrification	24
Heating Plant Upgrades	24
Athletic Field Upgrades	
Swimming Pool Upgrades	25
Gymnasium Upgrades	25
Playground Upgrades	26
Health & Nutrition	26
Cafeteria Experience Enhancement	26
CAPITAL INVESTMENT	28
Introduction	30
Capital Improvement Program	30
Exteriors	31
Interiors	31
School Enhancement Projects	32
Facility Enhancements	33
Accessibility	34
Facility Restructuring	34
Safety and Security	34
IDEAS: Innovative, Diverse, Equitable, Accessible Spaces	35
Kitchen Upgrades	35
Career-Connected Learning Infrastructure	36
Bathroom Upgrades	36
Elevators	36
Science Lab Upgrades	37
Library Upgrades	
Auditorium Upgrades	
Technology Enhancements	38
MANDATED	40
Introduction	42
Asbestos Abatement	42
Lead Abatement	
Compliance with NYC Building Code and other City Agency Regulations	43
Building Condition Surveys	44
Wrap-Up Insurance	44

Prior Plan Completion Cost	
Emergency, Unspecified & Miscellaneous	
FINANCING STRATEGY	
Capital Plan Funding	
FY 2025-2029 FIVE YEAR PLAN AMENDMENT PREPARATION	
New Capacity	
Current Utilization	
Enrollment Projections	
New Capacity Needs Assessment	
Existing Facilities	
Background	
Methodology	
Key Steps and Dates for Approval of the Proposed Amendment	51
Appendices Table of Contents	

L 49 W

EXECUTIVE SUMMARY



Artwork Credit: Jiyoun Lee-Lodge, The Arrival, 2019, PS 144 Addition, Queens

The Department of Education (DOE) and the School Construction Authority (SCA) are proposing an amendment to the FY2025-2029 Five-Year Capital Plan with a total funding of \$20.5 billion. Through this Plan, we will continue the progress we have made in recent years in expanding and enhancing school infrastructure to meet the needs of New York City's future generations of school children. Although the City faces significant economic headwinds, this \$20.5 billion plan demonstrates the City's unwavering pledge to invest in New York City's Public Schools.

The FY2025-2029 Plan is organized to encompass efforts in four categories: Capacity, Healthy Schools, Capital Investment, and Mandated. This Five-Year Capital Plan will continue the City's long-term commitment of investing in the creation of new seats, not only in areas of current overcrowding and projected enrollment growth, but also to help schools comply with recent state legislation requiring smaller class sizes. Introducing the newly created Healthy Schools category will enable us to allocate funds strategically for promoting healthier school environments, advocating health and nutrition, and broadening opportunities for physical education. We will also continue to invest in our existing infrastructure via the Capital Investment category which provides better facilities for New York City's students, teachers, and staff. The Mandated category includes funding to meet requirements by local law, City agency mandates, and other required elements such as remediation and building code compliance projects, insurance, and emergency projects.



In prior Five-Year Capital Plans, we focused primarily on building new seats where we had identified a need for new capacity. While citywide enrollment stabilized in school year 2023/2024 after multi-year decline, the City continued to experience reduction in the overall need for new capacity due to decrease in birth rate over a decade. In order to assist efforts to achieve compliance with the state's class size legislation as well as to advance equity and excellence throughout the five boroughs, we have shifted our focus to provide targeted support to schools. As such, we have combined the successful New Capacity program with the Class Size Reduction program from prior Plans to create a re-envisioned New Capacity program.

Since the publication of the Proposed FY2025-2029 Five-Year Plan in November 2023, we have engaged in numerous constructive dialogues with external stakeholders, gathering valuable feedback and addressing inquiries. In this proposed February 2025 Amendment to the FY2025-2029 Five-Year Capital Plan, we have incorporated additional details regarding the funding and plans for the New Capacity Category. We will continue expanding successful key programs such as Facility Replacement, Capacity to Support

the Removal of Temporary Structures, as well as the Early Learn program. By generating new capacity through all four programs, we will further increase equity throughout the system.

The creation of the new Healthy Schools category stands as a testament of our dedication to providing students with an environment that is not only conducive to learning but also prioritizes their well-being and physical fitness. Within this category, we are committed to leading the way in pioneering methods for the construction and renovation of school buildings that support sustainability and energy efficiency. By doing so, we aim not only to meet the immediate needs of students, but also to set a benchmark for future developments in educational infrastructure. This visionary approach underscores our commitment to providing an enduring legacy of healthy, vibrant, and environmentally conscious learning spaces for generations to come.

New York City is faced with challenges to both achieve class size compliance and keep its aging infrastructure in a state of good repair. The demand for capital investment always exceeds the available funding, so capital needs must be prioritized to ensure the most critical issues are addressed first. Every year, the SCA conducts a thorough and in-depth assessment of our existing buildings. This evaluation serves as the foundation for prioritizing projects within our current building inventory with the ultimate goal of providing facilities that are secure and conducive to learning.

The DOE/SCA is dedicated to developing and expanding comprehensive programs that are closely aligned with educational objectives and priorities. This integrated approach includes the improvement of bathroom facilities, increased accessibility for our buildings, augmentation of safety and security measures, and upgrades to school infrastructure that better supports digital learning — all with the overarching goal of preparing students for success in both college and professional careers.

The FY2025-2029 Capital Plan features the following proposed investments:

- \$6.98 billion for Capacity. The Capacity program includes five elements:
 - \$6.13 billion for New Capacity funds new seats and helps alleviate existing overcrowding, responds to ongoing pockets of growth in certain neighborhoods, and supports schools in their effort to achieve compliance with the state class size law. In this Plan, we have merged the New Capacity and Class Size Reduction programs into one. This consolidation is to recognize that both programs share a common objective: augmenting capacity and infusing fresh resources into schools, communities, and neighborhoods. By streamlining these efforts, we aim to develop finely tuned solutions to the unique demands of schools and



communities, optimize their impact, deliver more comprehensive benefits, and reach more students in a timely manner. In addition, we have secured and will continue to seek opportunities to include new public-school facilities across the city within major, predominantly residential development rezoning projects in areas of existing or projected overcrowding.

- \$200 million for Capacity to Support Removal of Temporary Structures funds the expanded effort of building capacity to support the removal of temporary structures throughout the city. Building on the successful implementation of the Temporary Classroom Unit (TCU) removal program, we have extended this initiative to other temporary structures within our system, particularly targeting schools that might require additional support due to over-utilization. This investment reflects our continued commitment to reducing our reliance on temporary structures and providing educational environments that facilitate effective learning experiences for our students.
- \$50 million for Temporary Structure Removal/Playground Redevelopment funds the removal of temporary structures where schools no longer need those spaces. This program will also allow for the creation of brand-new playgrounds after the TCUs are removed, enhancing the outdoor recreational environment for our students.
- \$400 million for Facility Replacement funds the development of seats for schools that must be relocated during this Plan and aims to provide a seamless and undisrupted learning environment for our students during the transitional period.
- \$200 million for Early Education funds our continued effort to incorporate the ACS Early Learn sites transferred into the DOE portfolio.
- **\$2.28 billion for Healthy Schools**. The Healthy Schools portion of this Plan is comprised of:
 - \$1.40 billion for Electrification includes funding to support electrification of existing buildings, eliminate reliance on fossil fuels, and provide a cleaner and more sustainable environment. This pioneering program demonstrates the Adams Administration's commitment towards ambitious sustainability objectives.
 - **\$350 million for Heating Plant Upgrades** allocates funding to upgrade heating systems in existing school buildings where electrification is not the optimal option.

- \$354 million for Physical Education Projects includes funding to modernize and expand our physical education facilities, including athletic fields, swimming pools, and playgrounds. Recognizing that physical education constitutes a critical component of comprehensive school instruction, this program represents an indispensable investment in the overall well-being of our students. By renovating and expanding our athletic infrastructure, we are not only providing students with state-of-the-art facilities but are also creating an environment that encourages active participation in sports and physical activities.
- \$180 million for Health & Nutrition Projects provides funding for the creation of unique educational spaces, such as learning gardens, with a special emphasis on health and nutrition. Under this program, funding is also included to extend the successful implementation of the Cafeteria Enhancement Experience initiative started in the prior Plan that transforms cafeterias into comfortable, pleasant, and attractive dining environments.
- \$7.54 billion for Capital Investment. The Capital Investment portion of this Plan includes two main categories:
 - \$3.44 billion for the Capital Improvement Program (CIP) includes exterior and interior building upgrades and other necessary capital repairs to our buildings, such as life safety and security systems so that we maintain the highest standards of safety at school facilities for all students.
 - \$2.88 billion for School Enhancement Projects strengthens educational opportunities for our students. This category funds technology enhancements, realignment of existing facilities to better suit instructional needs, bathroom upgrades, science labs, accessibility, the Innovative, Diverse, Equitable, Accessible (IDEAS) program, the Career-Connected Learning (CCL) program, and other necessary improvements.
 - In addition, **\$1.22 billion** has been allocated by Mayoral/Council sources for targeted investments at specific schools.
- \$3.72 billion for Mandated Programs. This program provides funding to meet requirements of local law, City agency mandates, and other required elements such as remediation, building code compliance, insurance, and emergency projects.

Public Review




The FY2025-2029 Capital Plan will continue the public input process implemented since the FY2005-2009 Plan. During this process, a proposed Plan is released by November 1st. The public review period extends from November through January, during which time the DOE/SCA meets with Community Education Councils (CECs), Community Boards, City Council borough delegations, and other elected officials. An updated Plan incorporating the results of the meetings will be released by February 1st. The Panel for Educational Policy reviews the Plan and, if approved, it is forwarded to the Mayor and the City Council for

review and approval as part of the City's annual budget adoption process in June.

In subsequent years, the DOE/SCA will release amendments to the Five-Year Capital Plan annually. The annual amendment process allows the DOE/SCA to reassess priorities and to account for shifts in enrollment, variations in housing growth, changes in building conditions, new educational initiatives, adjustments in the construction marketplace, and any impact from financial changes implemented by the City or State. This annual review has proven to be the most effective way to make the Capital Plan a living, working document that, within budgetary constraints, keeps pace with the needs of the educational system. This process provides increased transparency and results in expanded review and dialogue for stakeholders. All proposed amendments and original five-year capital plans are subject to this public review and City Council adoption.



Artwork Credit: Allison Bianco, Curious Tide, 2022, PS 958, Brooklyn







Artwork Credit: Kerry Thompson, Flight Path, 2023, PS 206 Addition, Queens

Introduction



The Capacity category encompasses all aspects of creating the seats necessary to allow for the expansion of our school system. This category provides the infrastructure necessary to continue advancing our goals of growth, sustainability, equity, and resilience. By building new facilities, the City will meet local enrollment demands, support effort to achieve class size mandates, strategically grow and replace buildings to meet future needs and eliminate our reliance on temporary structures.

While public school enrollment stabilized in the most recent school year, continuous declines in the city's birth rate and public school enrollment over the prior years have decreased the need for new capacity. At the same time, many of our schools are playing an important role in providing support to families seeking asylum, welcoming their children into our schools. These factors require a shift in our methodology to meet capacity needs in targeted areas of the city by addressing specific challenges faced at the school level. This change in our strategy is also necessary to support the schools that face challenges in meeting the class size mandate within their existing space. In light of the State class size law, the DOE and SCA have been diligently collaborating with stakeholders to conduct a comprehensive evaluation and assessment of the viability, effectiveness, and potential implications of the various strategies required for compliance, including around ensuring adequate space. The DOE has assembled a diverse Class Size Working Group, comprised of dedicated representatives from diverse backgrounds including parents, advocates, community leaders, educators, and elected officials. This collective effort aims to construct a robust toolkit, consisting of an array of resources and measures tailored to address the diverse needs of schools. Through this collaborative approach, we are working to equip schools with the necessary support and tools to effectively navigate the tradeoffs posed by the class size law, ensuring an optimal learning environment for all students, while prioritizing equity, as the law requires.

In order to respond to the changing needs of our city, we have strategically combined the New Capacity program

and Class Size Reduction program to ensure we can react more swiftly to the need identified on a more localized level. This re-envisioned approach ensures that our response is not only prompt but also finely tuned to the unique demands of each situation, ultimately enhancing our ability to deliver effective support in a timely manner. By adapting to these changing circumstances, we will be able to advance equity across school districts by appropriately responding to the actual needs of our schools through the reinvented New Capacity program.

After listening to feedback from various stakeholders, and as a result of close collaboration with the Department of



Education to further understand and assess classroom need and potential tools available to schools, this Amendment identifies a dozen districts and sub-districts for elementary or middle school level seats, as well as two boroughs for high school level seats under the New Capacity Program. These boroughs, districts and sub-districts are identified because the existing facilities in those areas are unable to provide sufficient physical space either currently or within the timeframe of the Plan. The identification is based on the latest enrollment projections, anticipated and approved housing developments, and the most recent class size compliance data. As is our current standard operating process, we will evaluate the data and update our plan accordingly on an annual basis. This allocation underscores the broader need for additional spaces in these areas. Meanwhile, funding

remains available for schools in areas not specified in this Amendment should it be determined that some type of capital strategy is the only feasible solution to increase their capacity in order to comply with the class size law. By implementing these changes, we can not only highlight areas with clusters of schools with high level of need but also preserve our ability to promote equity across the city by addressing the specific needs of individual schools in all localized areas.



Willet Stained Glass Studios, Bay Ridge United Methodist Church Rose Window, 1963/ 2013, PS/IS 30, Brooklyn

In alignment with the priorities of equity and excellence, in the FY2025-2029 Five-Year Capital Plan the DOE and SCA continue to recognize the need to create new District 75 seats and to maximize inclusion opportunities in general education programs for students with disabilities who would otherwise need to enroll in District 75 programs. This funding will allow for the identification of new capacity that will meet District 75 demand and promote inclusive educational models across the city.

In this Plan, we are extending our successful program of supporting the removal of TCUs to include other temporary structures to move closer to our goal of eliminating reliance on temporary structures. In many instances, these structures


do not provide efficient educational programming space, and this effort will offer the opportunity to rethink and reimagine a better usage of learning environments while generating additional seats. Funding will go towards the removal of these temporary structures as well as the construction of new playgrounds to improve outdoor recreational space available at schools.

The Facility Replacement program provides funding for replacement sites for schools that must vacate their current locations, largely due to lease terminations. These replacement schools will provide modern teaching and learning facilities.

In addition to the above capacity efforts, the DOE/SCA has allocated funding specifically to support fully incorporating the Early Learn portfolio that was transferred from ACS to DOE in the FY2020-2024 Plan.

The DOE/SCA continues to work with the Adams Administration on the City's historic effort to build "A Little More Housing in Every Neighborhood," which aims to create an additional 100,000 homes for New Yorkers over the next decade. These significant efforts may lead to capacity needs. The DOE/SCA will continue collaborating with our partners in government on any land use proposal or other actions as part of the "City of Yes for Housing Opportunity" proposal and will also work with City agencies to ensure that appropriate resources are in place to mitigate the impact of any resulting housing growth.

In addition to new construction, the DOE/SCA will continue to employ, wherever possible, two strategies undertaken in the prior Capital Plans to create new capacity — developing public/private partnerships and leasing sites. Public/private partnerships will be supported by the Educational Construction Fund (ECF). This development vehicle is focused on constructing mixed-use real estate projects which feature new school facilities. During prior Capital Plans, the DOE/SCA secured the opportunity to include new public-school facilities across the city within several major, predominantly residential, development projects



Sarah Sze, Momentum and Its Conservation, 2010, Mott Haven Educational Campus, Bronx

undertaken by private developers in areas of existing or projected overcrowding. The partnerships with these developers allowed the DOE/SCA to provide new school facilities in areas of need with contributions of land or space by those developers. Continuing this practice, seats within developments are funded for either design or design and construction and include: Hudson Square and Hudson Yards in Manhattan, Greenpoint Landing in Brooklyn, and Halletts Point and Willets Point in Queens. Across the city, we will closely monitor the enrollment trend while continuing to seek opportunities to collaborate with developers and the City to create more seats.

Our second strategy is to expand efforts to lease sites. This will allow the DOE/SCA to continue building seats in districts and neighborhoods where finding property for new construction has proven difficult.

Given the time it takes to design and complete school buildings, many of the capacity projects created by the FY2020-2024 Capital Plan will open over the next several years.

- September 2025: 5,969 seats
- September 2026: 4,819 seats
- September 2027: 2,690 seats
- September 2028: 696 seats

The table below shows the geographic details of the seats that will be opening through the Capacity program in the coming years.

Borough	School District	Sept. 2025	Sept. 2026	Sept. 2027	Sept. 2028	Total
Manhattan						
	78M		275	170		445
Bronx						
	10				696	696
	11	344				344
Brooklyn						
	15		583			583
	20			461		461
	21	640	553			1,193
	22		517			517
Queens						
	24		451			451
	25		547			547
	26	399	463			862
	27	229				229
	28	454				454
	29		554			554
	30			547		547
	78Q	3,066	876	1,229		5,171
Staten Island						
	31	837		283		1,120
Total		5,969	4,819	2,690	696	14,174

New Capacity



The creation of additional capacity is directly connected with the goals of supporting student enrollment growth, achieving class size mandates, and improving sustainability, access, equity, excellence, and resilience. In service of these goals, the DOE/SCA has identified prospective investments by gathering the best possible information about capacity needs in local communities and the available resources in the system to meet those needs as well as adopting the latest planning tools.

This process starts with understanding challenges that can be solved through structural and systematic solutions. Such challenges might include overcrowding, patterns of student

enrollment, and unmet demand for particular types of schools or programs within schools. The City will seek solutions to these challenges first through the resources that already exist within the DOE/SCA. Thus, where the DOE/SCA proposes future investment in this Plan, we do so having assessed our ability to change structures and having concluded that capital investment is the optimal — perhaps only — means by which to address current or future needs.

In close collaboration with the DOE, the SCA has updated its annual comprehensive analysis to incorporate current capacity figures, projected capacity becoming available over the coming years, long-term enrollment trends, housing projections, and the most recent class size compliance data. This analysis has identified specific boroughs, districts and sub-districts where additional space is needed due to anticipated growth from demographic and socioeconomic trends, approved housing developments, or the collective need for more instructional spaces to achieve class size compliance., Funding remains available for schools in areas not specified in this Amendment should it be determined that some type of capital strategy is the only feasible solution. This strategic approach ensures that resources are channeled to where capital investment is essential to address space needs thereby maximizing the program's effectiveness. At the same time, it maintains flexibility to assist schools outside the designated areas, prioritizing equity and addressing local needs comprehensively.

The following chart lists the identified and sited projects by district and sub-district. We have also included information in the chart to show the specific districts where D75 seats have been sited.

District	Sub-District	Feb 2025 Total Funded Need	Feb 2025 Funded Need (Non-District 75)	Feb 2025 Funded Need (District 75)	Number of Seats Completed or in Process
2	CHELSEA / MIDTOWN WEST*	686	686	0	686
2	TRIBECA / VILLAGE	433	433	0	433
2	UPPER EAST SIDE	451	451	0	0
8	SOUNDVIEW	104	92	12	104
10	SPUYTEN DUYVIL / RIVERDALE / FIELDSTON / NORTH RIVERDALE	547	451	96	547
11	VAN NEST / PELHAM PARKWAY	451	451	0	0
12	TREMONT / WEST FARMS	451	451	0	0
15	CARROLL GARDENS / GOWANUS / REDHOOK	557	461	96	557
20	BOROUGH PARK / KENSINGTON / BENSONHURST	451	451	0	0
20	DYKER HEIGHTS	451	451	0	0
20	OWLS HEAD PARK / PAY RIDGE	547	451	96	547
21	GRAVESEND	451	451	0	0
24	NORTH CORONA / SOUTH CORONA / LEFFAK CITY / ELMHURST	451	451	0	0
25	BEECHHURST / COLLEGE POINT / WHITESTONE	451	451	0	0
25	FLUSHING/MURRAY HILL/WILLETS POINT	696	600	96	696
26	BAYSIDE / AUBURNDALE	451	451	0	0
26	OAKLAND GARDENDS / FRESH MEADOWS	182	182	0	182
27	FAR ROCKAWAY	419	323	96	419
27	OZONE PARK / SOUTH OZONE PARK / RICHMOND HILL / WOODHAVEN	696	600	96	696
28	REGO PARK / FOREST HILLS / KEW GARDENS / JAMAICA	451	451	0	0
30	LONG ISLAND CITY / RAVENSWOOD	1,146	1,050	96	1,146
31	NEW DORP	764	668	96	764
31	NORTH SHORE	781	685	96	330
31	SOUTH SHORE	451	451	0	0
Brooklyn	High School	1,842	1,746	96	1,271
Queens H	ligh School	2,010	2,010	0	868
Staten Isl	and High School	1,350	1,254	96	1,350
Citywide		15,696	15,696	0	0
	Total	33,417	32,349	1,068	10,596

* District with design-only project

FY 2025-2029 Five-Year Capital Plan February 2025 Proposed Amendment

Sited Projects Summary by Borough

			Small PS	5		PS/IS			IS/HS			Total	
Boro	District	# Bldgs	# Seats	Cost	# Bldgs	# Seats	Cost	# Bldgs	# Seats	Cost	# Bldgs	# Seats	Cost
Manhattan	2 *	1	433	\$68.84	1	686	\$7.91	0	0	\$0.00	3	1,570	\$152.75
Manhattan Tota		1	433	\$68.84	1	686	\$7.91	0	0	\$0.00	3	1,570	\$152.75
Bronx	8	0	0	\$0.00	1	104	\$3.58	1	0	\$0.00	1	104	\$3.58
Bronx	10	1	547	\$82.71	0	0	\$0.00	0	0	\$0.00	1	547	\$82.71
Bronx	11	0	0	\$0.00	0	0	\$0.00	0	0	\$0.00	1	451	\$70.63
Bronx	12	0	0	\$0.00	0	0	\$0.00	0	0	\$0.00	1	451	\$75.78
Bronx Total		1	547	\$82.71	1	104	\$3.58	1	0	\$0.00	4	1,553	\$232.70
Brooklyn	15	0	0	\$0.00	0	0	\$0.00	1	557	\$135.91	1	557	\$135.91
Brooklyn	20	1	547	\$66.62	0	0	\$0.00	0	0	\$0.00	3	1,449	\$209.27
Brooklyn	21	0	0	\$0.00	0	0	\$0.00	0	0	\$0.00	1	451	\$70.20
Brooklyn	HS	0	0	\$0.00	0	0	\$0.00	2	1,271	\$334.99	3	1,842	\$403.94
Brooklyn Total		1	547	\$66.62	0	0	\$0.00	3	1,828	\$470.90	8	4,299	\$819.32
Queens	24	0	0	\$0.00	0	0	\$0.00	0	0	\$0.00	1	451	\$70.20
Queens	25	1	696	\$136.88	0	0	\$0.00	0	0	\$0.00	2	1,147	\$207.30
Queens	26	1	182	\$27.03	0	0	\$0.00	0	0	\$0.00	2	633	\$103.03
Queens	27	2	1,115	\$212.61	0	0	\$0.00	0	0	\$0.00	2	1,115	\$212.61
Queens	28	0	0	\$0.00	0	0	\$0.00	0	0	\$0.00	1	451	\$71.55
Queens	30	1	547	\$119.12	0	0	\$0.00	1	599	\$85.88	2	1,146	\$205.00
Queens	HS	0	0	\$0.00	0	0	\$0.00	3	868	\$74.20	5	2,010	\$252.56
Queens Total		5	2,540	\$495.64	0	0	\$0.00	4	1,467	\$106.08	15	6,953	\$1,122.2
Staten Island	31	1	330	\$96.08	1	764	\$127.82	0	0	\$0.00	4	1,996	\$354.73
Staten Island	HS	0	0	\$0.00	0	0	\$0.00	1	1,350	\$305.74	1	1,350	\$305.74
Staten Island To	tal	1	330	\$96.08	1	764	\$127.82	1	1,350	\$305.74	5	3,346	\$660.47
Citywide		0	0	\$0.00	0	0	\$0.00	0	0	\$0.00	24	15,969	\$1,966.30
Citywide Total		0	0	\$0.00	0	0	\$0.00	0	0	\$0.00	24	15,969	\$1,966.36
	Total	9	4,397	\$809.89	3	1,554	\$139.31	9	4,645	\$936.72	59	33,417	\$4,953.8
Remaining Site A	Acquisition	Costs**			-	-	-	-	-		-	-	\$876.70

*Districts that include seats funded for design in this Plan and construction in the next Plan.

**Includes site acquisition costs for all capacity projects.

Notes: Number of projects may vary depending upon availability and configuration of sites and appropriate leased spaces.

All dollar amounts are represented in millions.

Excludes \$294.45 mm for potential site specific/environmental/code cost.

Capacity to Support Removal of Temporary Structures



The effort to remove transportable classroom units (TCUs) began in 2013 and continues to be a major focus of the DOE/SCA. We are expanding this program to include all other temporary structures in this proposed Plan. Many temporary structures cannot be removed unless additional capacity is built because schools are overcrowded. This program funds the construction of additional capacity in order to remove those temporary structures where students are currently receiving instruction.

Temporary Structure Removal/Playground Redevelopment



The DOE/SCA will continue its commitment to remove 24 remaining Transportable Classroom Units as well as 54 other temporary structures across the city. Presently, 11 of the remaining 62 TCUs were removed, 27 are undergoing removal efforts, and we are in ongoing collaboration with the DOE to strategize the removal of the final 24 TCUs. Sixteen of the 54 other temporary structures are in the process of being removed while we work on finalizing plans to remove the rest. After the temporary structures are removed, schools will receive brand-new playgrounds to enhance outdoor recreational space for our students.

Facility Replacement




The Facility Replacement program allocates \$400 million to provide for the development of seats for schools that must be relocated. The seats will be provided through new construction or alternative leasing opportunities, similar to new capacity.

Early Education




Funding in this category allows for upgrades to certain Early Learn centers as part of the ACS transfer of a number of sites into the DOE's portfolio as well as completing the final Pre-K center project. The goal is to ensure that our youngest students are learning in quality facilities.



Artwork Credit: Natalia Nakazawa, *The Bronx Through Time*, 2022, Samara Community School, Bronx




HEALTHY SCHOOLS



Healthy Schools

Introduction



The creation of the new Healthy Schools category demonstrates our commitment to providing students with school buildings that not only support learning but also considers their over-all well-being. This category combines previously successful efforts such as athletic field improvements and cafeteria enhancements with new efforts to create a more sustainable city by reducing greenhouse gas emissions and creating more environmental educational opportunities.



Electrification

In October 2022, Mayor Adams announced an ambitious plan, Leading the Charge, to start transitioning all New York City schools to operate on electric power. With planned capital funding, the goal is to continue the effort by electrifying existing school buildings. With this substantial investment, the City aims to significantly reduce its carbon footprint and take a major step towards a more environmentally friendly and energy-efficient educational infrastructure.

Heating Plant Upgrades



This program includes funding to facilitate necessary repairs and renovations with the most environmentally friendly energy sources available where electrification is not the optimal option.

Athletic Field Upgrades



One of the most visible upgrades we make to our school infrastructure involves our athletic fields which provide critical facilities to both schools and communities. Improved facilities provide a safer and more conducive environment for athletes. Second, modernized fields enhance the overall experience for participants, spectators, and the community, fostering a sense of pride and engagement in schools and their teams. Overall, investing in athletic fields yields far-reaching benefits, positively impacting both the school community and the broader neighborhood.

Swimming Pool Upgrades



Investing in renovating and upgrading existing swimming pools to ensure they are operational is crucial for addressing the shortage of swimming facilities in New York City. Many children, especially those in disadvantaged neighborhoods, lack access to proper aquatic education. Pools not only provide safe and accessible places for children to learn how to swim but can also provide critical civic infrastructure for the entire community.



Gymnasium Upgrades

Some of our existing gym facilities need upgrades to better serve their school. Upgrading equipment and improving floors, lighting, and safety measures will greatly enhance the overall fitness experience for students and positively impact students' physical and mental well-being.

Playground Upgrades



Providing children with access to an outdoor play space is essential for their holistic development. It fosters physical activity, social interaction, and imaginative play. Investing in safe and high-quality playgrounds is crucial to promoting a healthier lifestyle from an early age.

Health & Nutrition



Incorporating funding to create unique instructional spaces such as learning gardens is invaluable, as it provides students with hands-on experiences in agriculture, fostering a deeper understanding of food production, sustainability, and environmental stewardship. This experiential learning not only enriches their educational experience but also instills vital life skills and an appreciation for the natural world.



Cafeteria Experience Enhancement

Enhancing the physical condition of cafeterias is crucial in creating an inviting and appealing environment that encourages healthy eating habits among students, ultimately contributing to their overall well-being and academic performance. Allocated funding builds on the successful implementation of this initiative in the prior Plan and will guarantee that students across the city can benefit from these improvements.



Artwork Credit: Bob Zoell, Happy Place, 2022, Trinity Place Learning Center, Manhattan



CAPITAL INVESTMENT



Artwork Credit: Adam Cvijanovic, City Tree, 2020, District 19 S.T.E.M. Academies, Brooklyn

Capital Investment






The Capital Investment category includes two elements — the Capital Improvement Program and School Enhancement Projects. The ongoing capital improvements for existing facilities outlined in the Proposed FY2025-2029 Five-Year Plan demonstrates the DOE/SCA's commitment to provide safe and comfortable learning environments. While progress has been made in enhancing our school buildings' quality, the sheer scale and age of our building inventory necessitates ongoing investments. The Capital Improvement Program consists of a wide range of construction projects including building exterior and interior upgrades, and system replacements. Complementing this, School Enhancement

projects aim to provide upgrades and enhancements to existing facilities to support modern instructional models.

Capital Improvement Program



The emphasis of the prior capital plans was on exteriors, to safeguard existing buildings from water infiltration, and interior improvements. Because of the size and age of our inventory, the efforts to safeguard existing buildings from water infiltration will continue, and to the extent our funding allows, additional resources are proposed to fund interior improvements.

This proposed Plan includes a Capital Improvement Program for existing buildings totaling \$3.44 billion. This funding allows the DOE/SCA to address the most critical building elements, those rated "poor" or "fair to poor" by the Building Condition

Assessment Survey (BCAS). A small number of building elements that were rated "fair" but have deficiencies that may adversely impact life safety, or the structure of the building will also be included.

Capital Improvement Program Overview

Program	Proposed Amendment	2024 Adopted Plan
Exterior	\$2,778.3 mm	\$2,721.0 mm
Interior	\$423.2 mm	\$381.0 mm
Other	\$237.0 mm	\$230.0 mm
TOTAL	\$3,438.5 mm	\$3,332.0 mm

Exteriors



Water infiltration is the single greatest cause of accelerated deterioration of existing facilities. The costs stemming from water infiltration include measures needed to correct damage to interior walls, floors, and ceilings. It also includes related asbestos and lead abatement. For that reason, the prior Five-Year Plans focused on making schools watertight. This Plan continues that important effort.

The major components of the building exterior are roofs, parapets, windows, and masonry. If the BCAS ratings for any building indicated that any of these four major components were in "poor" or "fair to poor" condition, then most of the

other major exterior components rated "fair" or worse will be included in the project. The proposed funding for exterior components is summarized below.

Exteriors Overview

Program	Proposed Amendment	2024 Adopted Plan
Reinforcing Cinder Concrete Slabs	\$7.6 mm	\$0.0 mm
Flood Elimination	\$750.5 mm	\$850.0 mm
Reinforcing Support Elements	\$25.0 mm	\$20.0 mm
Roofs	\$634.3 mm	\$540.8 mm
Parapets	\$387.8 mm	\$381.7 mm
Exterior Masonry	\$674.1 mm	\$640.5 mm
Windows	\$298.9 mm	\$288.0 mm
Safety Systems	\$0.1 mm	\$0.0 mm
TOTAL	\$2,778.3 mm	\$2,721.0 mm





Components of the interior program include electrical upgrades, plumbing, low-voltage electrical systems, and mechanical systems that need to be replaced rather than repaired based on age, condition, and future ability to maintain. In this Plan, funding will be used to replace antiquated fire alarms, install building-wide public address systems, and upgrade interior spaces.


Interior work in occupied buildings continues to be one of our most challenging undertakings. The SCA has developed extensive protocols to perform the most intrusive work over the summer months, schedule work after normal school hours during the school year and work closely with the school community to schedule work during holidays. This ensures the safety of our students and teachers and minimizes the disruption to instructional programs.

The major interior systems addressed are summarized below:

Interiors Overview

Program	Proposed Amendment	2024 Adopted Plan
Climate Control	\$50.0 mm	\$0.0 mm
Low-Voltage Electrical System	\$110.0 mm	\$110.0 mm
Lighting Fixtures	\$1.4 mm	\$0.0 mm
Interior Spaces	\$10.0 mm	\$11.0 mm
Electrical Systems	\$6.8 mm	\$0.0 mm
Ventilation	\$234.0 mm	\$250.0 mm
Domestic Piping	\$1.0 mm	\$0.0 mm
Floors	\$10.0 mm	\$10.0 mm
TOTAL	\$423.2 mm	\$381.0 mm

School Enhancement Projects



Introduction

This allocation supports technological improvements; reconfiguration of current facilities to align with instructional requirements; restroom modernization; science lab upgrades; accessibility enhancements; the Innovative, Diverse, Equitable, Accessible (IDEAS) initiative; the Career and Technical Education (CTE) program; and additional essential upgrades.

School Enhancement Overview

Program	Proposed Amendment	2024 Adopted Plan
Facility Enhancements	\$1,630.0 mm	\$1,630.0 mm
Technology	\$1,252.0 mm	\$1,252.0 mm
TOTAL	\$2,882.0 mm	\$2,882.0 mm

Facility Enhancements



The Facilities Enhancement program funds upgrades to interior spaces. This initiative works in conjunction with new capacity investments to enhance learning environments, meet schools' needs, utilize space effectively, and ultimately elevate student achievement. Projects include improvements to science labs, libraries, auditoriums, bathrooms, and physical fitness facilities. The Facilities Enhancement program also upgrades safety and security systems and expands the functional accessibility of our facilities.

Facility Enhancements Overview

Program	Proposed Amendment	2024 Adopted Plan
Accessibility	\$800.0 mm	\$800.0 mm
Facility Restructuring	\$250.0 mm	\$250.0 mm
Safety & Security	\$150.0 mm	\$150.0 mm
IDEAS: Innovative, Diverse, Equitable, Accessible Spaces	\$100.0 mm	\$100.0 mm
Kitchen Upgrades	\$75.0 mm	\$75.0 mm
Career-Connected Learning Infrastructure	\$75.0 mm	\$75.0 mm
Bathroom Upgrades	\$60.0 mm	\$60.0 mm
Elevators	\$50.0 mm	\$50.0 mm
Science Lab Upgrades	\$40.0 mm	\$40.0 mm
Library Upgrades	\$15.0 mm	\$15.0 mm
Auditorium Upgrades	\$15.0 mm	\$15.0 mm
TOTAL	\$1,630.0 mm	\$1,630.0 mm

Accessibility



The DOE/SCA strives to offer access to a range of programs in buildings for students with mobility impairments and other physical disabilities. Building on prior Plans, the city has increased the funding for this program again to accelerate the creation of additional accessible options throughout the city while continuing to upgrade our existing partially accessible buildings. Partial accessibility renovations include widening partitions and doors; making public assembly spaces ADA compliant; creating accessible bathrooms; and installing wheelchair lifts, ramps, and automatic door openers. Projects are selected to ensure equity across school districts by the DOE/SCA's Accessibility Committee which is a cross-functional

committee that includes the Space Management and District Planning Offices, Office of Accessibility, Division of School Facilities, Office of Student Enrollment, Division of Specialized Instruction, Office of the General Counsel, and the School Construction Authority.



Facility Restructuring

The Facility Restructuring program funds interior renovations to improve building environments and enhance instructional offerings at schools. As schools' needs change over time, adjustments to existing spaces can be made to more effectively utilize building resources and optimize learning environments. The restructuring of existing buildings includes conversion of extra-large classrooms to create more capacity.





The Safety and Security Program provides schools with stateof-the-art security technology as a key component of the comprehensive strategy to promote and sustain a climate of safety in all New York City public schools. Enhancements have been implemented through prior capital plans in the areas of network-based video surveillance and metal detection as well the new Safer Access program initiated in FY2024 to install a School Entry Locking and Emergency Notification System in all school buildings.

In the proposed plan for FY2025-2029, the DOE/SCA will continue installing Internet Protocol Digital Video Surveillance

(IPDVS). The IPDVS application allows authorized school officials to view live and archived camera images directly on their computer stations and provides remote viewing capability to authorized personnel from borough and

central offices. As of October 1, 2024, this application has been successfully implemented in 833 buildings with more than 38,000 cameras online and an additional 373 buildings in the design and construction pipeline for completion during 2024-2026.

The proposed plan would allocate sufficient funding to provide IPDVS to an estimated 150 more buildings so that almost all remaining eligible school buildings would be completed by 2027. The IPDVS projects include seamless integration of the security intercom cameras installed as part of the Safer Access program. In addition, an estimated 190 sites that had camera systems installed between 2010 and 2012 will receive a complete technical refresh, including the replacement of their current cameras that are no longer supportable with the latest digital cameras that provide much greater resolution and viewing clarity than those previously deployed.

IDEAS: Innovative, Diverse, Equitable, Accessible Spaces



This program category will continue to foster the creation of dynamic and innovative learning spaces in ways that empower communities, showcase students' voices, encourage new partnerships, and advance diversity, integration, and inclusion. These efforts will further support the DOE's work to educate through equity and excellence by providing access to 21st century learning opportunities to more students across New York City.

Kitchen Upgrades



Upgrades to kitchen facilities provide school food staff with new equipment, such as walk-in refrigerators and freezers, and air conditioning in kitchen areas to offer a more comfortable working environment for school food staff.

\$75.0 mm 2024 Adopted Plan

Career-Connected Learning Infrastructure



Investing in Career-Connected Learning Infrastructure is critical for expanding educational opportunities and equipping students with practical, job-specific skills to help them be prepared for future careers. Additionally, investment in Career-Connected Learning Infrastructure promotes inclusivity and equity. It provides a valuable alternative for students who may not thrive in a traditional academic setting, ensuring that all learners have access to meaningful educational pathways. As technology advances and industries transform, there is an increasing need for workers with specialized skills. By investing early in a student's educational

journey, we prepare them to enter the workforce with a competitive edge to meet the demands of a dynamic and rapidly changing job market.



Bathroom Upgrades

As our large inventory of buildings ages, the need to upgrade certain facilities within our buildings becomes more pressing, and bathroom upgrades are frequently requested by the school community. Although bathrooms are functional, some may be outdated. Under this proposed Plan, we will continue efforts to upgrade student bathrooms.

Elevators



These funds are dedicated to repairing, upgrading, and modernizing elevators. This not only keeps them in good working order but also ensures all students and staff can easily access each floor of tall, multi-story school buildings.

Science Lab Upgrades



One of the DOE/SCA's priorities is to provide quality instructional space for science classes. Funding dedicated in prior Plans significantly increased access to science labs for students across the city. This Plan will continue efforts to improve science labs in schools.

Library Upgrades



Libraries play a crucial role in fostering a love of reading and offer access to a diverse range of educational resources. Capital investment to maintain and modernize school libraries is important for student academic achievement and development.



Auditorium Upgrades

Auditoriums are an important part of schools and serve as a versatile space for not only school assemblies and ceremonies but also play host to cultural events, theatrical productions, concerts, and community meetings. These gatherings foster a sense of belonging and provide valuable opportunities for artistic expression, skill development, and collective enrichment. This program will continue prior efforts to upgrade and improve these spaces.

Technology Enhancements



Introduction

The FY2020-2024 Five-Year Capital Plan funded a wide range of programs to increase the technological capacity of schools including: increasing bandwidth, procuring mobile devices for students, creating a disaster recovery data center, upgrading the primary data center, and replacing several legacy application systems.

The proposed FY2025-2029 Capital Plan builds on the work done in the prior plan and will fund further bandwidth increases and investments to replace outdated telephone systems. It also funds upgrades to the DOE's data security tools, replacement of additional legacy application systems,

and purchase of student mobile devices for high-priority needs.

The DOE has significantly increased the number of wireless-enabled devices available to students. Over one million devices connect to the DOE's network, and this number is expected to grow as more students and teachers access online resources. Additionally, the bandwidth in school buildings should meet the Federal Communications Commission's E-Rate Modernization Order, which recommends a bandwidth allocation of 1 Gbps per 1,000 students. To achieve this standard, the DOE/SCA will continue to invest in the necessary network infrastructure and wireless technology to create a resilient, scalable, and robust core network that enables schools to meet the instructional needs of students and supports future digital education goals.

The DOE plans to use fifty-six percent of the overall program funding to refresh core data network infrastructure at schools. This upgrade includes data network infrastructure and wireless access points that allow more concurrent connectivity at much higher speeds and improved bandwidth. The modern classroom has become an "always connected learning atmosphere," and these upgrades will support current and future technology challenges and initiatives. One such upcoming need is supporting the transition to the New York State online assessment by ensuring higher connection speeds with intensive concurrent users. New York State's Smart Schools Bond Act will support the cost to modernize the infrastructure backbone of public-school buildings and

purchase classroom technology including laptops, tablets, and desktops throughout the five boroughs. This will afford students more access to educational applications aimed at differentiated instruction and blended learning programs. Supporting digital learning and teaching initiatives requires our school buildings to have the ability to accommodate the ancillary devices and components that allow students and educators to connect to the internet and/or servers where digital resources reside. The DOE/SCA will also purchase and install equipment to properly cool and secure the network infrastructure equipment in more than 300 school buildings.



Twenty-two percent of the plan is allocated to replacing obsolete, unsupported, and end-of-life telephone systems in 800 schools that no longer provide the functionality needed to support day-to-day operations. Transitioning to voice over IP telephony using schools' upgraded data networks will reduce tax levy costs for the DOE and modernize telephone services. Replacing these outdated phone systems will improve call capacity, improve the user experience, reduce the frequency of school-wide or partial outages, address current safety concerns, and improve system reliability. These new telephone systems will further foster collaboration and communication among school administrative staff, teachers, and parents.

Five percent of the plan is dedicated to enhancing network security so that our students can access the internet and other instructional content safely and securely. These upgrades will enable us to identify, remediate, and mitigate threats to our users and devices; and improve the security posture of our cloud services by protecting them from cyber threats and data breaches. We also will monitor and analyze security data from various sources to detect and respond to potential threats in real-time and consolidate and preserve this data for analysis and use in incident response investigations.

Five percent of the program allocation will fund acquiring devices for students. This will allow schools to obtain centrally-funded devices for students with high-priority needs to ensure these students are connected to digital resources anywhere and anytime.

The remaining twelve percent of funding will be used to replace critical, legacy applications that help administrators support the goals and efforts of students and educators. These upgrades will improve the DOE's existing finance systems, human resources systems, payroll systems, and other enterprise applications that will help the DOE meet critical operational needs.

Enhancement	Proposed Amendment	2024 Adopted Plan
Classroom Connectivity Universal (CCU)	\$675.0 mm	\$675.0 mm
MDF Upgrades	\$25.0 mm	\$25.0 mm
Telephone Upgrade (Voice over IP)	\$280.0 mm	\$280.0 mm
Data Security Tools	\$42.0 mm	\$42.0 mm
Advanced Network Routing	\$24.0 mm	\$24.0 mm
Fund 20K Devices per Year	\$58.0 mm	\$58.0 mm
Finance Systems	\$70.0 mm	\$70.0 mm
Human Resources and Payroll Systems	\$50.0 mm	\$50.0 mm
Other Enterprise Applications	\$28.0 mm	\$28.0 mm
TOTAL	\$1,252.0 mm	\$1,252.0 mm

Technology Enhancements Overview



MANDATED




Photo credit: Etienne Frossard Artwork Credit: Jeffrey Gibson, Nephelococcygia (Cloud Cuckoo Land), 2012, PS 264, Brooklyn

Mandated

Introduction



This category encompasses a number of items including asbestos remediation, lead paint abatement, and other projects required by local law or City agency mandates. It also includes funding for building condition surveys, code compliance, and insurance.

Mandated Programs Overview

Enhancement	Proposed Amendment	Proposed Amendment
Asbestos Remediation	\$250.0 mm	\$250.0 mm
Lead Paint Removal	\$10.0 mm	\$10.0 mm
Code Compliance	\$332.0 mm	\$332.0 mm
Building Condition Surveys	\$100.0 mm	\$100.0 mm
Wrap-Up Insurance	\$900.0 mm	\$900.0 mm
Prior Plan Completion	\$1,406.8 mm	\$1,405.9 mm
Emergency, Unspecified & Miscellaneous	\$726.4 mm	\$726.4 mm
TOTAL	\$3,725.2 mm	\$3,724.3 mm

Asbestos Abatement




The DOE/SCA's Asbestos Abatement program is federally mandated by the Asbestos Hazard Emergency Response Act (AHERA) of 1986. The Act requires that every public and private school building be inspected once every three years. The location of any asbestos must be documented and a plan developed for the continuous management of the asbestos in the building.

Asbestos abatement removes the potential health hazard presented by airborne asbestos fibers. Asbestos is found most commonly in schools in pipe and boiler insulation, plaster, floor tiles, and spray-on insulation. Only asbestos in a loosely

bound or "friable" condition is dangerous and must be removed. Asbestos must be removed from construction areas prior to being disturbed during construction or maintenance activities.

The cost of asbestos abatement is included in the individual project costs for building modernizations and individual interior and exterior upgrades where asbestos is present. This funding category provides for abatement of disturbed asbestos in buildings where no related major capital projects are planned.

Lead Abatement



Lead paint abatement is mandated by the U.S. Environmental Protection Agency (EPA) and New York City Department of Health and Mental Hygiene (DOHMH) regulations. The targeted population includes Pre-Kindergarten, Kindergarten, day care in schools, special education, and first grade students. The DOE/SCA continues to remediate areas identified by lead inspections and DOHMH referrals.

Lead abatement is included as an integral part of individual capital projects that affect surfaces that may contain lead paint, e.g., window replacements and paint removal from exterior walls prior to re-pointing. This proposed funding

provides for lead paint abatement in buildings where no related major capital projects are planned.

Proposed Amendment \$332.0 mm 2024 Adopted Plan \$332.0 mm

Compliance with NYC Building Code and other City Agency Regulations

This category is an ongoing program to bring all school buildings into conformance with safety-related regulations. Although many schools are old enough to predate the New York City Building Code, code requirements relating to life and fire safety systems apply retroactively so that buildings not in compliance must be retrofitted accordingly. DEP requires buildings to have Reduced Pressure Zone (RPZ) devices that prevent backflow. Local Law 10 (Owners' Inspection of Building Facades) and its successor legislation, Local Law 11, require that the exterior masonry for buildings over a certain height be inspected every five years. If hazardous conditions are discovered during an inspection, a sidewalk shed must be

installed immediately and plans to make the necessary repairs must be developed. At present, all repairs required by Local Law 10/11 have been completed and a system of ongoing maintenance is in place. As projects are created to address Local Law 11 deficiencies, the cost of those projects will be included under corresponding exterior components. Local Law 14 also applies retroactively and, in general, requires that commercial kitchens, including those in school buildings, have a grease trap installed. A grease trap is a plumbing device designed to intercept and retain grease and solids before they enter the wastewater system. This helps prevent clogs and blockages in the plumbing and sewer systems. The DOE/SCA is also continuing work to bring all school buildings into compliance with the emergency lighting requirements of Local Law 26 which requires that exit signs have their own power source. All school buildings are assessed for compliance with these requirements and necessary upgrades are proposed as needed.

Local Laws 6, 31, 32, 94, and 97 will significantly impact the budget for this and subsequent Plans. Together, these laws raise the standard for green construction by requiring that any projects involving new construction or substantial renovation meet more stringent energy efficiency and green building standards. The costs associated

with these requirements are included in costs for individual categories and are therefore reflected in the Capacity and Capital Investment sections rather than listed here.





Keeping the baseline data of building conditions in school facilities up to date is essential to the DOE/SCA's ability to program capital improvement projects. The SCA conducts an annual Building Condition Assessment Survey (BCAS) in preparation for the Five-Year Plan and its Amendments.



Wrap-Up Insurance

Since 1990, the SCA has maintained an Owner Controlled Insurance Program (OCIP) that provides insurance coverage for the SCA and contractors and subcontractors working on SCA projects. Rather than the traditional approach of having each contractor and subcontractor procure its own insurance, the SCA negotiates and purchases coverage for Workers Compensation and Employers Liability, General Liability, Excess Liability, and Builder's Risk. The cost of this program is uncertain. The annual cost will depend upon the ultimate loss experienced.

Prior Plan Completion Cost



Many projects funded in the FY2020-2024 Plan will still be in progress during this Five-Year Capital Plan period. Although construction contracts are obligated in the FY2020-2024 Capital Plan, other costs, such as furniture and equipment purchases as well as construction change orders, may occur during the FY2025-2029 Capital Plan period. This category provides the funding to complete these projects after the end of FY2024.


Emergency, Unspecified & Miscellaneous



Any building condition found to be potentially dangerous is immediately referred to the SCA for further evaluation. If necessary, sidewalk bridging is installed to safeguard the community. If any condition needs immediate attention, capital funding from the Plan's Emergency, Unspecified & Miscellaneous allocation will be used to remedy the condition without delay.

This lump sum funding allows the DOE/SCA to respond to emergencies and unforeseeable needs without having to divert funds from other projects. By law, funding allocated from this category cannot exceed five percent of the total

estimated cost of the Five-Year Plan.



FINANCING STRATEGY

Capital Plan Funding

The FY2025-2029 Five-Year Capital Plan is financed primarily by City funds. The DOE/SCA will continue to work with the NYC Educational Construction Fund and its private partners to investigate appropriate financing options to supplement and/or leverage City and State funding over the five-year plan period.



The Plan's total appropriation of \$20.5 billion during its five-year term will support the DOE/SCA's goals of improving educational performance and sustaining its diverse portfolio of existing facilities in a state of good repair. Thirty-four percent is for the creation of school seats and support of ACS sites.


Eleven percent of the total funding is allocated to the newly created Healthy Schools category. This allocation is geared towards launching and prioritizing efforts aimed at creating healthy and sustainable school environments that nurture students' academic, physical and mental development and wellness.

Thirty-seven percent of the total funding is targeted toward capital investment in basic facility needs and enhancing school facilities — both system-wide and to support specific instructional programs. These programs include technology improvements, safety enhancements, and other general improvements to learning environments. The remaining 18

percent is dedicated to mandated programs.

To complement Plan funding, both City and State elected officials allocate additional capital funds for specific projects at individual schools. These funds are targeted towards a specific school's needs in areas such as technology, science labs, sports/athletic fields, playgrounds, bathrooms, and other quality-of-life facility upgrades/enhancements. The typical total funding allocated by the City's elected officials ranges from \$100 million to \$200 million annually. Some State elected officials have also sponsored capital projects in individual schools through various grant programs administered by the Dormitory Authority of the State of New York (DASNY) such as the Community Capital Assistance Program (CCAP), New York State Technology and Development Program (NYS TAD), New York State Economic Development Assistance Program (NYS EDAP), and the State and Municipal Facilities Program (SAM). The DOE/SCA greatly appreciates the support of our elected partners whose contributions enable additional enhancements in the buildings throughout the city.

The DOE/SCA will also continue to be diligent in its effort to pursue new federal programs pertaining to financing and funding for school building and technology infrastructure.



FY 2025-2029 FIVE YEAR PLAN AMENDMENT PREPARATION

New Capacity

The New Capacity portion of the Plan is based upon an enormous volume of data that the SCA collects and analyzes each year in order to accurately project when and where additional seats will be needed. This data includes the capacity of existing schools, as well as demographic projections of future student enrollment, including increased demand resulting from projected new housing. Ultimately, if the demand is greater than the supply, the districts and sub-districts are deemed overcrowded.

Current Utilization

The first step in identifying new capacity needs is to assess existing school facilities. The DOE/SCA maintains an inventory of the amount of space and utilization of every DOE/SCA facility. This allows the DOE/SCA to ensure that space is being used efficiently before proposing to spend capital funds on the creation of additional seats.

Each year the SCA conducts a Principals Annual Space Survey (PASS) to update information regarding the size, function, and use of each room in every school building. School principals complete the surveys, which are then analyzed to determine capacity. Building capacity is defined as the maximum number of students who can be accommodated reasonably in a facility without adversely affecting educational services and programs. The utilization rate for each school building is then determined by comparing capacity with actual enrollment figures.

The detailed results of this analysis on a school-by-school basis can be found on the NYC School Construction Authority's website www.nycsca.org in the reports titled "Enrollment, Capacity, Utilization Report," known as the "Blue Book."

Enrollment Projections

The next task in developing the capacity program is to project the future demand for seats. The enrollment projection process entails 128 separate demographic projections, taking into account the unique migration, birth, and enrollment trends in each Community School District. These projections are used to develop total enrollment projections by district, borough, and the city as a whole. Projections are prepared for five and ten years into the future in order to ensure that capital funds are not expended to meet only short-term anomalies in enrollment. For this Proposed Amendment, the projection years were 2025 to 2029.

These demographic projections can be found on the NYC School Construction Authority's website www.nycsca.org in the report entitled "Enrollment Projections 2025 to 2029 New York City Public Schools."

New Capacity Needs Assessment

The enrollment projections for 2024 were used to determine future utilization. This is, in effect, a supply and demand analysis. The future enrollment projections are compared to the existing capacity of seats in school buildings. When demand exceeds supply, additional seats must be provided, or overcrowding will result. This analysis was performed below the district level. Areas within each district were analyzed to determine need and recommendations were developed accordingly.

In order to project future utilization accurately, it is necessary to fine-tune the analysis. The cohort survival projection methodology used by the SCA's demographers considers most of the factors that affect enrollment. These factors include migration within the city, in-migration to the city from outside, movement out of the city, births, transfers, long-term absences, and dropouts. However, policy changes and international economic and political events can undo even the best projections. For example, dramatic economic trends or changes in federal immigration policy may result in unforeseeable increases or decreases in enrollment. In addition, new housing

development projects can stress the local schools by introducing an influx of new students. The SCA carefully tracks new housing starts and builds the expected increase in school-age population into projections.

Existing Facilities

Background

Preparation of the Capital Improvement Program begins with a baseline survey of the DOE/SCA's approximately 138,000,000 square feet of space, including school buildings, administrative buildings, leased facilities, annexes, mini-schools, temporary buildings, playgrounds, athletic fields, and field houses.

Methodology

Every year, a detailed visual inspection of each school facility is conducted by a four-person team consisting of two architects, an electrical engineer, and a mechanical engineer. Averaging one school per day, the inspectors visually assess each facility's physical condition. The teams rate each building's main systems and underlying components, identifying and quantifying any deficiencies.

The condition of each building system is assessed in various ways beginning with interviewing building personnel, including the principal(s) and custodian, quantifying the existing deficiencies through a visual inspection, reviewing violation information, and assessing remaining useful life. This assessment is performed at a component level and then the information is combined to present an evaluation of the overall system condition.

After the building deficiencies are identified, a program is used to assign order-of-magnitude costs to repair each deficiency. These data are then grouped into capital projects falling into one of 60 capital planning categories. Once the projects are created, an analysis is conducted to ensure that the project costs reflect the approximate budget necessary to accomplish the repair needed.

Key Steps and Dates for Approval of the Proposed Amendment

November 2024

• Proposed Amendment released

November 2024 – January 2025

• Meet with Community Education Councils and other community representatives

February 2025

• Issue a revised Amendment to the Panel for Educational Policy

March/April 2025

• Submit Panel-approved proposed Plan to Mayor and City Council

June 2025

• Adoption by City Council

Appendices Table of Contents

Plan Summary	C-1
Borough Summary	X-1
Borough Summary	K-1
Borough Summary	M-1
Borough Summary	Q-1
Borough Summary	R-1
Capacity Program	CR-1
FY 2025 - 2029 Capacity Program Site Locations	CR-5
FY 2020 - 2024 Capacity Program Projects in Process	CR-6
Pre-Kindergarten Projects	CR-8
Pre-Kindergarten Site Locations	CR-9
Facility Replacement Program	CR-10
Facility Replacement Site Location	CR-11
Innovative, Diverse, Equitable, Accessible Spaces	CR-12

Project Listing by City Council Districts

City Council District 1	CC1-1
City Council District 2	CC2-1
City Council District 3	CC3-1
City Council District 4	CC4-1
City Council District 5	CC5-1
City Council District 6	CC6-1
City Council District 7	CC7-1
City Council District 8	CC8-1
City Council District 9	CC9-1
City Council District 10	CC10-1
City Council District 11	CC11-1
City Council District 12	CC12-1
City Council District 13	CC13-1
City Council District 14	CC14-1
City Council District 15	CC15-1
City Council District 16	CC16-1
City Council District 17	CC17-1
City Council District 18	CC18-1
City Council District 19	CC19-1
City Council District 20	CC20-1
City Council District 21	CC21-1
City Council District 22	CC22-1
City Council District 23	CC23-1
City Council District 24	CC24-1
City Council District 25	CC25-1
City Council District 26	CC26-1
City Council District 27	CC27-1
City Council District 28	CC28-1
City Council District 29	CC29-1
City Council District 30	CC30-1
City Council District 31	CC31-1
City Council District 32	CC32-1

City Council District 33	CC33-1
City Council District 34	CC34-1
City Council District 35	CC35-1
City Council District 36	CC36-1
City Council District 37	CC37-1
City Council District 38	CC38-1
City Council District 39	CC39-1
City Council District 40	CC40-1
City Council District 41	CC41-1
City Council District 42	CC42-1
City Council District 43	CC43-1
City Council District 44	CC44-1
City Council District 45	CC45-1
City Council District 46	CC46-1
City Council District 47	CC47-1
City Council District 48	CC48-1
City Council District 49	CC49-1
City Council District 50	CC50-1
City Council District 51	CC51-1

Category	FY25	FY26	FY27	FY28	FY29	Total
I. State of Good Repair						
A. New Construction						
1. Building Replacement	0.00	0.00	0.00	0.00	0.00	0.00
B. Major Modernizations and Rehabilitations						
1. Full Modernizations	0.00	0.00	0.00	0.00	0.00	0.00
2. Interior Modernizations	0.00	0.00	0.00	0.00	0.00	0.00
3. Exterior Modernizations	0.00	0.00	0.00	0.00	0.00	0.00
C. Building Upgrade						
1. Asbestos	50.00	50.00	50.00	50.00	50.00	250.00
2. Boiler Conversion	0.00	0.00	0.00	0.00	0.00	0.00
3. Climate Control	24.40	13.21	5.49	3.32	3.58	50.00
4. Indoor Air Pollution Abatement	0.00	0.00	0.00	0.00	0.00	0.00
5. Kitchen Conversion	0.00	0.00	0.00	0.00	0.00	0.00
6. Low-Voltage Electrical System	21.00	36.74	10.61	23.22	18.43	110.00
7. Lighting Fixtures	1.34	0.09	0.00	0.00	0.00	1.43
8. Elevators and Escalators	5.00	15.00	10.00	10.00	10.00	50.00
9. Reinforcing Cinder Concrete Slabs	7.49	0.05	0.10	0.00	0.00	7.63
10. Flood Elimination	82.05	110.57	77.45	198.96	281.45	750.48
11. Air Conditioning Retrofit	0.00	0.00	0.00	0.00	0.00	0.00
12. Lead Paint Abatement	2.00	2.00	2.00	2.00	2.00	10.00
13. Reinforcing Support Elements	15.38	9.12	0.50	0.00	0.00	25.00
14. Interior Spaces	5.85	1.07	1.16	1.00	0.92	10.00
D. Rehabilitation of Physical Education Facilities						
1. Athletic Fields	93.07	28.65	10.33	10.80	10.74	153.60
2. Playground Redevelopment	24.37	9.45	6.18	4.00	6.00	50.00
3. Swimming Pools	93.91	3.72	1.34	0.59	0.00	99.55
E. System Replacements						
1. Roofs	258.17	162.39	118.83	58.52	36.34	634.25
2. Parapets	101.11	100.70	42.59	83.75	59.62	387.76
3. Painting and Plastering	0.00	0.00	0.00	0.00	0.00	0.00
4. Windows	124.99	102.76	23.47	27.38	20.30	298.91
5. Exterior Masonry	264.57	219.39	125.81	34.93	29.45	674.14
6. Electrical Systems	6.66	0.08	0.06	0.00	0.00	6.81
7. Heating Plant Upgrade	24.58	86.18	66.39	66.06	106.79	350.00
7b. Ventilation	30.83	44.80	46.42	47.51	64.43	234.00

Category	FY25	FY26	FY27	FY28	FY29	Total
7c. Electrification	304.89	157.53	291.31	280.54	365.73	1,400.00
8. Domestic Piping	8.40	26.89	8.83	15.19	15.19	74.50
9. Toilets - Students	6.89	17.12	12.00	12.00	12.00	60.00
10. Toilets - Staff	0.00	0.00	0.00	0.00	0.00	0.00
11. Floors	5.40	4.05	0.29	0.25	0.00	10.00
12. Paved Area - Blacktop	1.27	0.03	0.00	0.00	0.00	1.31
13. Paved Area - Concrete	19.76	13.08	1.44	0.03	0.00	34.31
14. Fencing	1.28	0.08	0.00	0.00	0.00	1.36
15. Kitchen Areas	19.53	14.00	14.00	14.00	13.47	75.00
16. Containerization	0.00	0.00	0.00	0.00	0.00	0.00
17. Auditorium Upgrade	3.52	2.38	3.10	3.00	3.00	15.00
18. Gymnasium Upgrade	4.72	10.72	8.00	8.57	7.99	40.00
19. Asset Management Program	0.00	0.00	0.00	0.00	0.00	0.00
20. CIP Response	0.00	0.00	0.00	0.00	0.00	0.00
21. Cafeteria / Multipurpose Room Upgrade	50.51	26.57	23.98	24.48	24.47	150.00
I. State of Good Repair Yearly Totals:	1,662.94	1,268.43	961.68	980.09	1,141.89	
		I. Sta	ate of Goo	d Repair T	otal:	6,015.04
II. System Expansion						
A. New Construction-Additional Capacity						
1 Now Cohoolo						
1. New Schools	553.31	767.83	314.01	89.56	84.70	1,809.41
1. New Schools 1a. New Schools Allocation	553.31 18.02	767.83 139.48	314.01 1,001.13			1,809.41 2,742.71
1a. New Schools Allocation	18.02	139.48	1,001.13	1,108.94	475.14	2,742.71
1a. New Schools Allocation2. Building Additions	18.02 107.56	139.48 23.58	1,001.13 6.72	1,108.94 2.70	475.14 1.94	2,742.71 142.50
1a. New Schools Allocation2. Building Additions2a. Building Additions/Modernizations	18.02 107.56 0.00	139.48 23.58 0.00	1,001.13 6.72 0.00	1,108.94 2.70 0.00	475.14 1.94 0.00	2,742.71 142.50 0.00
1a. New Schools Allocation2. Building Additions2a. Building Additions/Modernizations3. Leased Facility Improvements	18.02 107.56 0.00 2.37	139.48 23.58 0.00 19.81	1,001.13 6.72 0.00 1.30	1,108.94 2.70 0.00 0.00	475.14 1.94 0.00 0.00	2,742.71 142.50 0.00 23.48
 1a. New Schools Allocation 2. Building Additions 2a. Building Additions/Modernizations 3. Leased Facility Improvements 3a. Leased Facility Improvements Allocation 	18.02 107.56 0.00 2.37 0.19	139.48 23.58 0.00 19.81 14.24	1,001.13 6.72 0.00 1.30 183.66	1,108.94 2.70 0.00 0.00 213.13	475.14 1.94 0.00 0.00 244.07	2,742.71 142.50 0.00 23.48 655.29 0.00
 1a. New Schools Allocation 2. Building Additions 2a. Building Additions/Modernizations 3. Leased Facility Improvements 3a. Leased Facility Improvements Allocation 4. Transportables 	18.02 107.56 0.00 2.37 0.19 0.00	139.48 23.58 0.00 19.81 14.24 0.00	1,001.13 6.72 0.00 1.30 183.66 0.00	1,108.94 2.70 0.00 0.00 213.13 0.00	475.14 1.94 0.00 0.00 244.07 0.00	2,742.71 142.50 0.00 23.48 655.29 0.00
 1a. New Schools Allocation 2. Building Additions 2a. Building Additions/Modernizations 3. Leased Facility Improvements 3a. Leased Facility Improvements Allocation 4. Transportables 5. Modular Classrooms 	18.02 107.56 0.00 2.37 0.19 0.00 0.00	139.48 23.58 0.00 19.81 14.24 0.00 0.00	1,001.13 6.72 0.00 1.30 183.66 0.00 0.00	1,108.94 2.70 0.00 0.00 213.13 0.00 0.00	475.14 1.94 0.00 0.00 244.07 0.00 0.00	2,742.71 142.50 0.00 23.48 655.29 0.00 0.00 51.61
 1a. New Schools Allocation 2. Building Additions 2a. Building Additions/Modernizations 3. Leased Facility Improvements 3a. Leased Facility Improvements Allocation 4. Transportables 5. Modular Classrooms 7. Capacity - Interior Modernization 	18.02 107.56 0.00 2.37 0.19 0.00 0.00 9.93	139.48 23.58 0.00 19.81 14.24 0.00 0.00 37.36	1,001.13 6.72 0.00 1.30 183.66 0.00 0.00 1.16	1,108.94 2.70 0.00 213.13 0.00 0.00 3.17	475.14 1.94 0.00 0.00 244.07 0.00 0.00 0.00	2,742.71 142.50 0.00 23.48 655.29 0.00 0.00 51.61 9.86
 1a. New Schools Allocation 2. Building Additions 2a. Building Additions/Modernizations 3. Leased Facility Improvements 3a. Leased Facility Improvements Allocation 4. Transportables 5. Modular Classrooms 7. Capacity - Interior Modernization 8. Pre-Kindergarten Initiative 	18.02 107.56 0.00 2.37 0.19 0.00 0.00 9.93 8.81	139.48 23.58 0.00 19.81 14.24 0.00 0.00 37.36 0.62	1,001.13 6.72 0.00 1.30 183.66 0.00 0.00 1.16 0.43	1,108.94 2.70 0.00 213.13 0.00 0.00 3.17 0.00	475.14 1.94 0.00 0.00 244.07 0.00 0.00 0.00 0.00	2,742.71 142.50 0.00 23.48 655.29 0.00 0.00 51.61 9.86 0.58
 1a. New Schools Allocation 2. Building Additions 2a. Building Additions/Modernizations 3. Leased Facility Improvements 3a. Leased Facility Improvements Allocation 4. Transportables 5. Modular Classrooms 7. Capacity - Interior Modernization 8. Pre-Kindergarten Initiative 9. 3-K Initiative 	18.02 107.56 0.00 2.37 0.19 0.00 0.00 9.93 8.81 0.58	139.48 23.58 0.00 19.81 14.24 0.00 0.00 37.36 0.62 0.00	1,001.13 6.72 0.00 1.30 183.66 0.00 0.00 1.16 0.43 0.00	1,108.94 2.70 0.00 213.13 0.00 0.00 3.17 0.00 0.00	475.14 1.94 0.00 0.00 244.07 0.00 0.00 0.00 0.00 0.00	2,742.71 142.50 0.00 23.48 655.29 0.00 0.00 51.61 9.86 0.58
 1a. New Schools Allocation 2. Building Additions 2a. Building Additions/Modernizations 3. Leased Facility Improvements 3a. Leased Facility Improvements Allocation 4. Transportables 5. Modular Classrooms 7. Capacity - Interior Modernization 8. Pre-Kindergarten Initiative 9. 3-K Initiative 10. Early Learn 	18.02 107.56 0.00 2.37 0.19 0.00 0.00 9.93 8.81 0.58	139.48 23.58 0.00 19.81 14.24 0.00 0.00 37.36 0.62 0.00	1,001.13 6.72 0.00 1.30 183.66 0.00 0.00 1.16 0.43 0.00	1,108.94 2.70 0.00 213.13 0.00 0.00 3.17 0.00 0.00	475.14 1.94 0.00 0.00 244.07 0.00 0.00 0.00 0.00 0.00	2,742.71 142.50 0.00 23.48 655.29 0.00 0.00 51.61 9.86 0.58
 1a. New Schools Allocation 2. Building Additions 2a. Building Additions/Modernizations 3. Leased Facility Improvements 3a. Leased Facility Improvements Allocation 4. Transportables 5. Modular Classrooms 7. Capacity - Interior Modernization 8. Pre-Kindergarten Initiative 9. 3-K Initiative 10. Early Learn B. New Construction-Common-Facilities-Additions 	18.02 107.56 0.00 2.37 0.19 0.00 0.00 9.93 8.81 0.58 13.26	139.48 23.58 0.00 19.81 14.24 0.00 0.00 37.36 0.62 0.00 15.34	1,001.13 6.72 0.00 1.30 183.66 0.00 0.00 1.16 0.43 0.00 49.09	1,108.94 2.70 0.00 213.13 0.00 0.00 3.17 0.00 0.00 51.87	475.14 1.94 0.00 0.00 244.07 0.00 0.00 0.00 0.00 60.00	2,742.71 142.50 0.00 23.48 655.29 0.00 0.00 51.61 9.86 0.58 189.56
 1a. New Schools Allocation 2. Building Additions 2a. Building Additions/Modernizations 3. Leased Facility Improvements 3a. Leased Facility Improvements Allocation 4. Transportables 5. Modular Classrooms 7. Capacity - Interior Modernization 8. Pre-Kindergarten Initiative 9. 3-K Initiative 10. Early Learn B. New Construction-Common-Facilities-Additions 1. Lunchrooms 	18.02 107.56 0.00 2.37 0.19 0.00 9.93 8.81 0.58 13.26 0.00	139.48 23.58 0.00 19.81 14.24 0.00 0.00 37.36 0.62 0.00 15.34	1,001.13 6.72 0.00 1.30 183.66 0.00 0.00 1.16 0.43 0.00 49.09 0.00	1,108.94 2.70 0.00 213.13 0.00 0.00 3.17 0.00 51.87 0.00	475.14 1.94 0.00 0.00 244.07 0.00 0.00 0.00 0.00 60.00 0.00	2,742.71 142.50 0.00 23.48 655.29 0.00 0.00 51.61 9.86 0.58 189.56 0.00
 1a. New Schools Allocation 2. Building Additions 2a. Building Additions/Modernizations 3. Leased Facility Improvements 3a. Leased Facility Improvements Allocation 4. Transportables 5. Modular Classrooms 7. Capacity - Interior Modernization 8. Pre-Kindergarten Initiative 9. 3-K Initiative 10. Early Learn B. New Construction-Common-Facilities-Additions 1. Lunchrooms 2. Auditoriums 	18.02 107.56 0.00 2.37 0.19 0.00 0.00 9.93 8.81 0.58 13.26 0.00 0.00	139.48 23.58 0.00 19.81 14.24 0.00 0.00 37.36 0.62 0.00 15.34 0.00 0.00	1,001.13 6.72 0.00 1.30 183.66 0.00 0.00 1.16 0.43 0.00 49.09 0.00 0.00	1,108.94 2.70 0.00 213.13 0.00 0.00 3.17 0.00 0.00 51.87	475.14 1.94 0.00 244.07 0.00 0.00 0.00 0.00 60.00 0.00 0.00	2,742.71 142.50 0.00 23.48 655.29 0.00 51.61 9.86 0.58 189.56

Category	FY25	FY26	FY27	FY28	FY29	Total
C. New Physical Education Facilities						
1. Athletic Fields	0.00	0.00	0.00	0.00	0.00	0.00
2. Playgrounds	30.51	17.75	11.57	15.96	14.20	90.00
D. New Const-Common Facil-Bldg Add/Mod						
1. Lunchrooms	0.00	0.00	0.00	0.00	0.00	0.00
2. Auditoriums	0.00	0.00	0.00	0.00	0.00	0.00
3. Gymnasiums	0.00	0.00	0.00	0.00	0.00	0.00
4. Swimming Pools	0.00	0.00	0.00	0.00	0.00	0.00
E. Site Acquisition						
1. Site Acquisition	44.40	140.00	170.00	347.80	197.80	900.00
F. Replacements						
1. Replacements - New	3.02	0.00	18.47	0.39	1.92	23.80
2. Replacements - Addition	0.10	0.00	0.00	0.00	0.00	0.10
3. Replacements - Lease	0.17	23.03	104.11	109.59	139.20	376.10
4. Replacements - Capacity - Interior Mod	0.00	0.00	0.00	0.00	0.00	0.00
II. System Expansion Yearly Totals:	793.01	1,199.05	1,861.64	1,943.10	1,218.98	
		II. S	System Ex	pansion T	otal:	7,015.79
III. Educational Enhancements						
A. Educational Enhancements	050.00	050.00	050.00	050.00	050.00	4 050 00
A. Educational Enhancements1. Technology	250.00	250.00	250.00	250.00	252.00	1,252.00
A. Educational Enhancements1. Technology2. Room Conversions / Partitioning	20.50	29.50	25.00	25.00	25.00	125.00
 A. Educational Enhancements 1. Technology 2. Room Conversions / Partitioning 3. Accessibility 	20.50 106.50	29.50 213.50	25.00 160.00	25.00 160.00	25.00 160.00	125.00 800.00
 A. Educational Enhancements 1. Technology 2. Room Conversions / Partitioning 3. Accessibility 4. School Improvement and Restructuring 	20.50 106.50 5.00	29.50 213.50 45.00	25.00 160.00 25.00	25.00 160.00 25.00	25.00 160.00 25.00	125.00 800.00 125.00
 A. Educational Enhancements 1. Technology 2. Room Conversions / Partitioning 3. Accessibility 4. School Improvement and Restructuring 5. Science Lab Upgrades 	20.50 106.50 5.00 8.64	29.50 213.50 45.00 7.36	25.00 160.00 25.00 8.00	25.00 160.00 25.00 8.00	25.00 160.00 25.00 8.00	125.00 800.00 125.00 40.00
 A. Educational Enhancements 1. Technology 2. Room Conversions / Partitioning 3. Accessibility 4. School Improvement and Restructuring 5. Science Lab Upgrades 6. Library Upgrade 	20.50 106.50 5.00 8.64 2.99	29.50 213.50 45.00 7.36 3.02	25.00 160.00 25.00 8.00 3.00	25.00 160.00 25.00 8.00 3.00	25.00 160.00 25.00 8.00 2.99	125.00 800.00 125.00 40.00 15.00
 Technology Room Conversions / Partitioning Accessibility School Improvement and Restructuring Science Lab Upgrades Library Upgrade Charter/Innovative Schools Innovative, Diverse, Equitable, Accessible 	20.50 106.50 5.00 8.64	29.50 213.50 45.00 7.36	25.00 160.00 25.00 8.00	25.00 160.00 25.00 8.00	25.00 160.00 25.00 8.00	125.00 800.00 125.00 40.00
 A. Educational Enhancements 1. Technology 2. Room Conversions / Partitioning 3. Accessibility 4. School Improvement and Restructuring 5. Science Lab Upgrades 6. Library Upgrade 7. Charter/Innovative Schools 	20.50 106.50 5.00 8.64 2.99 0.00	29.50 213.50 45.00 7.36 3.02 0.00	25.00 160.00 25.00 8.00 3.00 0.00	25.00 160.00 25.00 8.00 3.00 0.00	25.00 160.00 25.00 8.00 2.99 0.00	125.00 800.00 125.00 40.00 15.00 0.00
 A. Educational Enhancements 1. Technology 2. Room Conversions / Partitioning 3. Accessibility 4. School Improvement and Restructuring 5. Science Lab Upgrades 6. Library Upgrade 7. Charter/Innovative Schools 8. Innovative, Diverse, Equitable, Accessible Spaces 	20.50 106.50 5.00 8.64 2.99 0.00 24.29	29.50 213.50 45.00 7.36 3.02 0.00 47.53	25.00 160.00 25.00 8.00 3.00 0.00 10.00	25.00 160.00 25.00 8.00 3.00 0.00 7.00	25.00 160.00 25.00 8.00 2.99 0.00 11.19	125.00 800.00 125.00 40.00 15.00 0.00 100.00
 A. Educational Enhancements Technology Room Conversions / Partitioning Accessibility School Improvement and Restructuring Science Lab Upgrades Library Upgrade Charter/Innovative Schools Innovative, Diverse, Equitable, Accessible Spaces Career-Connected Learning Infrastructure 	20.50 106.50 5.00 8.64 2.99 0.00 24.29 5.60 423.53	29.50 213.50 45.00 7.36 3.02 0.00 47.53 5.00 600.91	25.00 160.00 25.00 8.00 3.00 0.00 10.00 15.00 496.00	25.00 160.00 25.00 8.00 3.00 0.00 7.00 24.40	25.00 160.00 25.00 8.00 2.99 0.00 11.19 25.00 509.18	125.00 800.00 125.00 40.00 15.00 0.00 100.00
 A. Educational Enhancements Technology Room Conversions / Partitioning Accessibility School Improvement and Restructuring Science Lab Upgrades Library Upgrade Charter/Innovative Schools Innovative, Diverse, Equitable, Accessible Spaces Career-Connected Learning Infrastructure Ill. Educational Enhancements Yearly Totals: 	20.50 106.50 5.00 8.64 2.99 0.00 24.29 5.60 423.53	29.50 213.50 45.00 7.36 3.02 0.00 47.53 5.00 600.91	25.00 160.00 25.00 8.00 3.00 0.00 10.00 15.00 496.00	25.00 160.00 25.00 8.00 3.00 0.00 7.00 24.40 502.40	25.00 160.00 25.00 8.00 2.99 0.00 11.19 25.00 509.18	125.00 800.00 125.00 40.00 15.00 0.00 100.00 75.00
 A. Educational Enhancements Technology Room Conversions / Partitioning Accessibility School Improvement and Restructuring Science Lab Upgrades Library Upgrade Charter/Innovative Schools Innovative, Diverse, Equitable, Accessible Spaces Career-Connected Learning Infrastructure Ill. Educational Enhancements Yearly Totals: 	20.50 106.50 5.00 8.64 2.99 0.00 24.29 5.60 423.53	29.50 213.50 45.00 7.36 3.02 0.00 47.53 5.00 600.91	25.00 160.00 25.00 8.00 3.00 0.00 10.00 15.00 496.00	25.00 160.00 25.00 8.00 3.00 0.00 7.00 24.40 502.40	25.00 160.00 25.00 8.00 2.99 0.00 11.19 25.00 509.18	125.00 800.00 125.00 40.00 15.00 0.00 100.00 75.00
 A. Educational Enhancements Technology Room Conversions / Partitioning Accessibility School Improvement and Restructuring Science Lab Upgrades Library Upgrade Charter/Innovative Schools Innovative, Diverse, Equitable, Accessible Spaces Career-Connected Learning Infrastructure IV. Safety and Security 	20.50 106.50 5.00 8.64 2.99 0.00 24.29 5.60 423.53	29.50 213.50 45.00 7.36 3.02 0.00 47.53 5.00 600.91	25.00 160.00 25.00 8.00 3.00 0.00 10.00 15.00 496.00	25.00 160.00 25.00 8.00 3.00 0.00 7.00 24.40 502.40	25.00 160.00 25.00 8.00 2.99 0.00 11.19 25.00 509.18	125.00 800.00 125.00 40.00 15.00 0.00 100.00 75.00

Category	FY25	FY26	FY27	FY28	FY29	Tota
2. Emergency Lighting and Fire Safety Retrofits	2.15	2.15	2.15	2.15	2.15	10.75
3. Code Compliance	7.54	91.58	49.56	49.56	49.56	247.80
V. Safety and Security Yearly Totals:	49.20	143.36	74.55	67.38	74.17	
		IV.	Safety and	d Security	Total:	408.66
/. Ancillary Facilities						
A. Administrative Support						
1. Administrative Support	0.04	79.96	40.00	40.00	40.00	200.00
V. Ancillary Facilities Yearly Totals:	0.04	79.96	40.00	40.00	40.00	
/I. Emergency, Unspecified and Misc.		V	. Ancillary	<i>Facilities</i>	Total:	200.00
A. Research and Development						
1. Building Condition Surveys	20.00	20.00	20.00	20.00	20.00	100.00
C. DOE Administration						
1. DOE Administration	5.00	5.00	5.00	5.00	5.00	25.00
D. Wrap-Up Insurance						
1. Wrap-Up Insurance	180.00	180.00	180.00	180.00	180.00	900.00
E. Emergency Unspecified						
1. Emergency Unspecified	110.28	110.28	110.28	110.28	110.28	551.40
2. Emergency Stabilization	30.00	30.00	30.00	30.00	30.00	150.00
3. Emergency Response	0.00	0.00	0.00	0.00	0.00	0.00
F. Prior Plan Completion Cost						
1. Prior Plan Completion Cost	767.16	323.10	188.65	89.55	38.30	1,406.76
G. Resolution A						
1. City Council	809.90	0.00	0.00	0.00	0.00	809.90
2. Borough President	234.59	0.00	0.00	0.00	0.00	234.59
H. Mayor/Council Program						
1. Mayor/Council Program	35.99	39.91	32.20	32.20	32.20	172.50
VI. Emergency, Unspecified and Misc. Yearly Totals:	2,192.93	708.29	566.13	467.03	415.78	
	VI. Emerge	ency, Uns	pecified a	nd Misc. 1	otal:	4,350.16

I. State of Good RepairA. New Construction1. Building Replacement0.000.000.000.00B. Major Modernizations and Rehabilitations1. Full Modernizations0.000.000.000.00	0.00 0.00 0.00 0.00 1.28 3.82
1. Building Replacement0.000.000.000.00B. Major Modernizations and Rehabilitations1. Full Modernizations0.000.000.000.000.00	0.00 0.00 0.00 0.00 1.28
B. Major Modernizations and Rehabilitations 1. Full Modernizations 0.00 0.00 0.00 0.00 0.00	0.00 0.00 0.00 0.00 1.28
1. Full Modernizations 0.00 0.00 0.00 0.00 0.00	0.00 0.00 0.00 1.28
1. Full Modernizations 0.00 0.00 0.00 0.00 0.00	0.00 0.00 0.00 1.28
	0.00 0.00 1.28
2. Interior Modernizations 0.00 0.00 0.00 0.00 0.00	0.00 1.28
3. Exterior Modernizations 0.00 0.00 0.00 0.00 0.00	1.28
C. Building Upgrade	1.28
1. Asbestos 0.00 0.00 0.00 0.00 0.00	
2. Boiler Conversion 1.28 0.00 0.00 0.00 0.00	3.82
3. Climate Control 0.53 0.00 0.00 3.29	0.02
4. Indoor Air Pollution Abatement 0.00 0.00 0.00 0.00 0.00	0.00
5. Kitchen Conversion 0.00 0.00 0.00 0.00 0.00	0.00
6. Low-Voltage Electrical System 1.58 14.37 2.81 5.45 2.47	26.68
7. Lighting Fixtures 0.00 0.00 0.00 0.00 0.00	0.00
8. Elevators and Escalators 0.00 4.08 2.04 2.04 2.04	10.20
9. Reinforcing Cinder Concrete Slabs 0.00 0.00 0.00 0.00 0.00	0.00
10. Flood Elimination 13.37 14.48 11.56 36.78 57.17	133.36
11. Air Conditioning Retrofit 0.22 0.00 0.00 0.00 0.00	0.22
12. Lead Paint Abatement 0.00 0.00 0.00 0.00 0.00	0.00
13. Reinforcing Support Elements 10.19 4.79 0.41 0.00 0.00	15.38
14. Interior Spaces 0.00 0.20 0.20 0.23	0.83
D. Rehabilitation of Physical Education Facilities	
1. Athletic Fields 1.25 0.03 8.42 0.00 0.00	9.71
2. Playground Redevelopment 18.12 5.51 0.15 0.00 0.00	23.79
3. Swimming Pools 46.68 1.82 0.94 0.05 0.00	49.49
E. System Replacements	
1. Roofs 38.70 7.86 13.19 5.57 5.54	70.86
2. Parapets 13.84 20.33 1.98 20.54 12.42	69.11
3. Painting and Plastering 0.00 0.00 0.00 0.00 0.00	0.00
4. Windows 21.30 17.32 3.95 4.10 4.78	51.45
5. Exterior Masonry 64.38 32.40 3.22 6.38 1.87	108.25
6. Electrical Systems 0.07 0.00 0.00 0.00 0.00	0.07
7. Heating Plant Upgrade 4.94 0.26 16.34 14.94 21.70	58.17
7b. Ventilation 0.44 10.89 10.16 10.16 9.57	41.22
7c. Electrification 47.65 27.26 63.12 56.88 73.88	268.79
8. Domestic Piping 0.60 7.57 1.79 1.79 1.79	13.54
9. Toilets - Students 2.64 3.43 2.44 2.44 2.44	13.40

Category	FY25	FY26	FY27	FY28	FY29	Total
I. State of Good Repair						
E. System Replacements						
10. Toilets - Staff	0.00	0.00	0.00	0.00	0.00	0.00
11. Floors	2.51	0.04	0.08	0.00	0.00	2.64
12. Paved Area - Blacktop	0.00	0.00	0.00	0.00	0.00	0.00
13. Paved Area - Concrete	13.02	0.26	0.55	0.00	0.00	13.83
14. Fencing	0.00	0.00	0.00	0.00	0.00	0.00
15. Kitchen Areas	0.00	0.00	0.00	0.00	0.00	0.00
16. Containerization	0.00	0.00	0.00	0.00	0.00	0.00
17. Auditorium Upgrade	2.43	0.61	0.00	0.61	0.61	4.26
18. Gymnasium Upgrade	0.57	4.39	1.63	1.64	1.62	9.84
19. Asset Management Program	0.00	0.00	0.00	0.00	0.00	0.00
20. CIP Response	0.00	0.00	0.00	0.00	0.00	0.00
21. Cafeteria / Multipurpose Room Upgrade	4.02	10.20	4.90	5.09	5.09	29.30
I. State of Good Repair Yearly Totals:	310.36	188.08	149.89	174.67	206.50	
		I. Stat	e of Good	Repair To	tal: ŕ	,029.50
II. System Expansion						
A. New Construction-Additional Capacity						
1. New Schools	4.17	68.20	1.09	6.27	5.69	85.42
1a. New Schools Allocation	0.00	0.00	0.00	0.00	0.00	0.00
2. Building Additions	3.14	0.00	0.00	0.00	0.00	3.14
2a. Building Additions/Modernizations	0.00	0.00	0.00	0.00	0.00	0.00
3. Leased Facility Improvements	0.09	0.00	0.00	0.00	0.00	0.09
3a. Leased Facility Improvements Allocation	0.00	0.00	0.00	0.00	0.00	0.00
4. Transportables	0.00	0.00	0.00	0.00	0.00	0.00
5. Modular Classrooms	0.00	0.00	0.00	0.00	0.00	0.00
7. Capacity - Interior Modernization	3.39	0.19	0.00	0.00	0.00	3.58
8. Pre-Kindergarten Initiative	0.00	0.00	0.00	0.00	0.00	0.00
9. 3-K Initiative	0.00	0.00	0.00	0.00	0.00	0.00
10. Early Learn	0.00	0.00	0.00	0.00	0.00	0.00
B. New Construction-Common-Facilities-Additions						
1. Lunchrooms	0.00	0.00	0.00	0.00	0.00	0.00
2. Auditoriums	0.00	0.00	0.00	0.00	0.00	0.00
3. Gymnasiums	0.09	0.00	0.00	0.00	0.00	0.09
4. Swimming Pools	0.00	0.00	0.00	0.00	0.00	0.00
-						
C. New Physical Education Facilities	0.00	0.00	0.00	0.00	0.00	0.00
1. Athletic Fields	0.00 11.00	0.00 5.73	0.00	0.00 2.90	0.00 3.02	23.36
2. Playgrounds	11.00	5.75	0.71	2.90	3.0Z	23.30

Category	FY25	FY26	FY27	FY28	FY29	Total
II. System Expansion						
D. New Const-Common Facil-Bldg Add/Mod						
1. Lunchrooms	0.00	0.00	0.00	0.00	0.00	0.00
2. Auditoriums	0.00	0.00	0.00	0.00	0.00	0.00
3. Gymnasiums	0.00	0.00	0.00	0.00	0.00	0.00
4. Swimming Pools	0.00	0.00	0.00	0.00	0.00	0.00
E. Site Acquisition						
1. Site Acquisition	0.00	0.00	0.00	0.00	0.00	0.00
F. Replacements						
1. Replacements - New	0.00	0.00	0.00	0.00	0.00	0.00
2. Replacements - Addition	0.00	0.00	0.00	0.00	0.00	0.00
3. Replacements - Lease	0.00	6.47	22.13	16.61	30.32	75.53
4. Replacements - Capacity - Interior Mod	0.00	0.00	0.00	0.00	0.00	0.00
II. System Expansion Yearly Totals:	21.89	80.59	23.94	25.77	39.03	
		<i>II.</i> .	System Ex	pansion T	Total:	191.22
III. Educational Enhancements						
A. Educational Enhancements						
1. Technology	0.00	0.00	0.00	0.00	0.00	0.00
2. Room Conversions / Partitioning	0.00	0.00	0.00	0.00	0.00	0.00
3. Accessibility	0.00	0.00	0.00	0.00	0.00	0.00
4. School Improvement and Restructuring	0.00	0.00	0.00	0.00	0.00	0.00
5. Science Lab Upgrades	0.00	0.00	0.00	0.00	0.00	0.00
6. Library Upgrade	0.00	0.00	0.00	0.00	0.00	0.00
7. Charter/Innovative Schools	0.00	0.00	0.00	0.00	0.00	0.00
8. Innovative, Diverse, Equitable, Accessible Spaces	0.00	0.00	0.00	0.00	0.00	0.00
9. Career-Connected Learning Infrastructure	0.00	0.00	0.00	0.00	0.00	0.00
III. Educational Enhancements Yearly Totals:	0.00	0.00	0.00	0.00	0.00	
		III. Educat	tional Enh	ancement	s Total:	0.00
IV. Safety and Security						
A. Safety and Security						
1. Safety Systems	0.03	0.00	0.00	0.00	0.00	0.03
1a. School Safety	0.00	0.00	0.00	0.00	0.00	0.00
2. Emergency Lighting and Fire Safety Retrofits	0.00	0.00	0.00	0.00	0.00	0.00
3. Code Compliance	0.00	0.00	0.00	0.00	0.00	0.00
IV. Safety and Security Yearly Totals:	0.03	0.00	0.00	0.00	0.00	
		IV.	. Safety ar	nd Securit	v Total·	0.03

IV. Safety and Security Total: 0.03

Category	FY25	FY26	FY27	FY28	FY29	Total
V. Ancillary Facilities						
A. Administrative Support						
1. Administrative Support	0.00	0.00	0.00	0.00	0.00	0.00
V. Ancillary Facilities Yearly Totals:	0.00	0.00	0.00	0.00	0.00	
			V. Ancillar	y Facilities	s Total:	0.00
VI. Emergency, Unspecified and Misc.				-		
A. Research and Development						
1. Building Condition Surveys	0.00	0.00	0.00	0.00	0.00	0.00
C. DOE Administration						
1. DOE Administration	0.00	0.00	0.00	0.00	0.00	0.00
D. Wrap-Up Insurance						
1. Wrap-Up Insurance	0.00	0.00	0.00	0.00	0.00	0.00
E. Emergency Unspecified						
1. Emergency Unspecified	0.00	0.00	0.00	0.00	0.00	0.00
2. Emergency Stabilization	0.00	0.00	0.00	0.00	0.00	0.00
3. Emergency Response	0.00	0.00	0.00	0.00	0.00	0.00
F. Prior Plan Completion Cost						
1. Prior Plan Completion Cost	0.00	0.00	0.00	0.00	0.00	0.00
G. Resolution A						
1. City Council	0.00	0.00	0.00	0.00	0.00	0.00
2. Borough President	52.08	0.00	0.00	0.00	0.00	52.08
H. Mayor/Council Program						
1. Mayor/Council Program	0.00	0.00	0.00	0.00	0.00	0.00
VI. Emergency, Unspecified and Misc. Yearly Totals:	52.08	0.00	0.00	0.00	0.00	
		<u> </u>	nspecified			52.08
Yearly Totals for Bronx	384.36	268.67	173.83	200.44	245.53	
			Bronx (Grand Tota	al: \$	1,272.83

Category	FY25	FY26	FY27	FY28	FY29	Total
I. State of Good Repair						
A. New Construction						
1. Building Replacement	0.00	0.00	0.00	0.00	0.00	0.00
B. Major Modernizations and Rehabilitations						
1. Full Modernizations	0.00	0.00	0.00	0.00	0.00	0.00
2. Interior Modernizations	0.00	0.00	0.00	0.00	0.00	0.00
3. Exterior Modernizations	0.00	0.00	0.00	0.00	0.00	0.00
C. Building Upgrade						
1. Asbestos	0.00	0.00	0.00	0.00	0.00	0.00
2. Boiler Conversion	1.44	0.00	0.00	0.00	0.00	1.44
3. Climate Control	4.95	10.33	0.31	0.21	0.29	16.08
4. Indoor Air Pollution Abatement	0.00	0.00	0.00	0.00	0.00	0.00
5. Kitchen Conversion	0.00	0.00	0.00	0.00	0.00	0.00
6. Low-Voltage Electrical System	9.73	9.41	3.21	4.51	5.03	31.89
7. Lighting Fixtures	0.01	0.00	0.00	0.00	0.00	0.01
8. Elevators and Escalators	3.15	3.00	3.05	3.05	3.05	15.30
9. Reinforcing Cinder Concrete Slabs	0.01	0.00	0.00	0.00	0.00	0.01
10. Flood Elimination	23.70	27.65	33.08	53.53	71.13	209.09
11. Air Conditioning Retrofit	-0.22	0.00	0.00	0.00	0.00	-0.22
12. Lead Paint Abatement	0.00	0.00	0.00	0.00	0.00	0.00
13. Reinforcing Support Elements	0.47	0.02	0.00	0.00	0.00	0.48
14. Interior Spaces	-0.18	0.20	0.20	0.20	0.23	0.65
D. Rehabilitation of Physical Education Facilities						
1. Athletic Fields	65.66	4.31	0.01	0.02	0.00	70.00
2. Playground Redevelopment	1.33	0.01	0.03	0.00	0.00	1.37
3. Swimming Pools	19.62	1.22	0.00	0.00	0.00	20.85
E. System Replacements						
1. Roofs	66.42	48.29	49.45	19.21	15.76	199.13
2. Parapets	53.10	33.73	33.78	23.93	19.09	163.63
3. Painting and Plastering	0.00	0.00	0.00	0.00	0.00	0.00
4. Windows	26.29	24.86	9.45	4.43	6.56	71.59
5. Exterior Masonry	82.72	64.75	63.32	8.79	8.00	227.59
6. Electrical Systems	0.90	0.02	0.00	0.00	0.00	0.92
7. Heating Plant Upgrade	5.36	22.80	13.32	15.01	28.26	84.75
7b. Ventilation	9.87	10.97	15.48	15.27	19.03	70.61
7c. Electrification	53.57	27.40	68.73	85.49	102.49	337.68
8. Domestic Piping	2.42	9.22	2.70	2.70	2.70	19.74
9. Toilets - Students	1.69	5.59	3.66	3.66	3.66	18.26

· ·	,					
Category	FY25	FY26	FY27	FY28	FY29	Total
I. State of Good Repair						
E. System Replacements						
10. Toilets - Staff	0.00	0.00	0.00	0.00	0.00	0.00
11. Floors	2.77	4.01	0.21	0.00	0.00	6.99
12. Paved Area - Blacktop	0.05	0.00	0.00	0.00	0.00	0.05
13. Paved Area - Concrete	0.35	0.01	0.00	0.00	0.00	0.36
14. Fencing	0.00	0.00	0.00	0.00	0.00	0.00
15. Kitchen Areas	0.00	0.00	0.00	0.00	0.00	0.00
16. Containerization	0.00	0.00	0.00	0.00	0.00	0.00
17. Auditorium Upgrade	0.16	0.30	0.00	0.92	0.92	2.30
18. Gymnasium Upgrade	1.53	2.25	2.44	2.44	2.44	11.10
19. Asset Management Program	0.00	0.00	0.00	0.00	0.00	0.00
20. CIP Response	0.00	0.00	0.00	0.00	0.00	0.00
21. Cafeteria / Multipurpose Room Upgrade	22.08	3.07	4.38	7.63	7.63	44.79
I. State of Good Repair Yearly Totals:	458.96	313.43	306.80	251.00	296.27	
		I. Stat	te of Good	l Repair To	tal:	1,626.46
II. System Expansion				•		
A. New Construction-Additional Capacity						
1. New Schools	208.42	222.44	67.04	15.72	30.36	543.97
1a. New Schools Allocation	0.00	0.00	0.00	0.00	0.00	0.00
2. Building Additions	5.83	0.00	0.00	0.00	0.00	5.83
2a. Building Additions/Modernizations	0.00	0.00	0.00	0.00	0.00	0.00
3. Leased Facility Improvements	0.91	0.00	0.00	0.00	0.00	0.91
3a. Leased Facility Improvements Allocation	0.00	0.00	0.00	0.00	0.00	0.00
4. Transportables	0.00	0.00	0.00	0.00	0.00	0.00
5. Modular Classrooms	0.00	0.00	0.00	0.00	0.00	0.00
7. Capacity - Interior Modernization	1.31	6.76	0.49	0.00	0.00	8.56
8. Pre-Kindergarten Initiative	0.00	0.00	0.00	0.00	0.00	0.00
9. 3-K Initiative	0.00	0.00	0.00	0.00	0.00	0.00
10. Early Learn	0.00	0.00	0.00	0.00	0.00	0.00
B. New Construction-Common-Facilities-Additions						
1. Lunchrooms	0.00	0.00	0.00	0.00	0.00	0.00
2. Auditoriums	0.00	0.00	0.00	0.00	0.00	0.00
3. Gymnasiums	0.36	0.00	0.00	0.00	0.00	0.36
4. Swimming Pools	0.00	0.00	0.00	0.00	0.00	0.00
-						
C. New Physical Education Facilities 1. Athletic Fields	0.00	0.00	0.00	0.00	0.00	0.00

Category	FY25	FY26	FY27	FY28	FY29	Total
II. System Expansion						
D. New Const-Common Facil-Bldg Add/Mod						
1. Lunchrooms	0.00	0.00	0.00	0.00	0.00	0.00
2. Auditoriums	0.00	0.00	0.00	0.00	0.00	0.00
3. Gymnasiums	0.00	0.00	0.00	0.00	0.00	0.00
4. Swimming Pools	0.00	0.00	0.00	0.00	0.00	0.00
E. Site Acquisition						
1. Site Acquisition	0.00	0.00	0.00	0.00	0.00	0.00
F. Replacements						
1. Replacements - New	0.00	0.00	0.00	0.00	0.00	0.00
2. Replacements - Addition	0.00	0.00	0.00	0.00	0.00	0.00
3. Replacements - Lease	0.00	6.00	25.08	22.08	22.38	75.54
4. Replacements - Capacity - Interior Mod	0.00	0.00	0.00	0.00	0.00	0.00
II. System Expansion Yearly Totals:	224.95	242.04	98.73	43.80	56.87	
		<i>II.</i>	System Ex	xpansion 1	otal:	666.38
III. Educational Enhancements						
A. Educational Enhancements						
1. Technology	0.00	0.00	0.00	0.00	0.00	0.00
2. Room Conversions / Partitioning	0.00	0.00	0.00	0.00	0.00	0.00
3. Accessibility	0.00	0.00	0.00	0.00	0.00	0.00
4. School Improvement and Restructuring	0.00	0.00	0.00	0.00	0.00	0.00
5. Science Lab Upgrades	0.00	0.00	0.00	0.00	0.00	0.00
6. Library Upgrade	0.00	0.00	0.00	0.00	0.00	0.00
7. Charter/Innovative Schools	0.00	0.00	0.00	0.00	0.00	0.00
8. Innovative, Diverse, Equitable, Accessible Spaces	0.00	0.00	0.00	0.00	0.00	0.00
9. Career-Connected Learning Infrastructure	0.00	0.00	0.00	0.00	0.00	0.00
III. Educational Enhancements Yearly Totals:	0.00	0.00	0.00	0.00	0.00	
		III. Educa	tional Enh	ancement	s Total:	0.00
IV. Safety and Security						
A. Safety and Security						
1. Safety Systems	0.02	0.00	0.00	0.00	0.00	0.02
1a. School Safety	0.00	0.00	0.00	0.00	0.00	0.00
2. Emergency Lighting and Fire Safety Retrofits	0.00	0.00	0.00	0.00	0.00	0.00
3. Code Compliance	0.00	0.00	0.00	0.00	0.00	0.00
IV. Safety and Security Yearly Totals:	0.02	0.00	0.00	0.00	0.00	
		<i>I</i>	Safety a	nd Securit	v Total·	0.02

IV. Safety and Security Total: 0.02

Category	FY25	FY26	FY27	FY28	FY29	Tota
V. Ancillary Facilities						
A. Administrative Support						
1. Administrative Support	0.00	0.00	0.00	0.00	0.00	0.00
V. Ancillary Facilities Yearly Totals:	0.00	0.00	0.00	0.00	0.00	
			V. Ancilla	ry Facilitie	s Total:	0.00
VI. Emergency, Unspecified and Misc.						
A. Research and Development						
1. Building Condition Surveys	0.00	0.00	0.00	0.00	0.00	0.00
C. DOE Administration						
1. DOE Administration	0.00	0.00	0.00	0.00	0.00	0.00
D. Wrap-Up Insurance						
1. Wrap-Up Insurance	0.00	0.00	0.00	0.00	0.00	0.00
E. Emergency Unspecified						
1. Emergency Unspecified	0.00	0.00	0.00	0.00	0.00	0.00
2. Emergency Stabilization	0.00	0.00	0.00	0.00	0.00	0.00
3. Emergency Response	0.00	0.00	0.00	0.00	0.00	0.00
F. Prior Plan Completion Cost						
1. Prior Plan Completion Cost	0.00	0.00	0.00	0.00	0.00	0.00
G. Resolution A						
1. City Council	0.00	0.00	0.00	0.00	0.00	0.00
2. Borough President	46.63	0.00	0.00	0.00	0.00	46.63
H. Mayor/Council Program						
1. Mayor/Council Program	0.00	0.00	0.00	0.00	0.00	0.00
VI. Emergency, Unspecified and Misc. Yearly Totals:	46.63	0.00	0.00	0.00	0.00	
	VI. Emer		-	and Misc.	Total:	46.63
Yearly Totals for Brooklyn	730.55	555.48	405.53	294.80	353.13	

Category	FY25	FY26	FY27	FY28	FY29	Total
I. State of Good Repair						
A. New Construction						
1. Building Replacement	0.00	0.00	0.00	0.00	0.00	0.00
B. Major Modernizations and Rehabilitations						
1. Full Modernizations	0.00	0.00	0.00	0.00	0.00	0.00
2. Interior Modernizations	0.00	0.00	0.00	0.00	0.00	0.00
3. Exterior Modernizations	0.00	0.00	0.00	0.00	0.00	0.00
C. Building Upgrade						
1. Asbestos	0.00	0.00	0.00	0.00	0.00	0.00
2. Boiler Conversion	0.98	0.00	0.00	0.00	0.00	0.98
3. Climate Control	0.72	0.00	0.00	3.00	0.00	3.72
4. Indoor Air Pollution Abatement	0.00	0.00	0.00	0.00	0.00	0.00
5. Kitchen Conversion	0.00	0.00	0.00	0.00	0.00	0.00
6. Low-Voltage Electrical System	4.81	6.25	2.44	4.22	3.18	20.91
7. Lighting Fixtures	0.00	0.00	0.00	0.00	0.00	0.00
8. Elevators and Escalators	0.84	2.86	1.53	1.53	1.53	8.29
9. Reinforcing Cinder Concrete Slabs	7.48	0.05	0.10	0.00	0.00	7.62
10. Flood Elimination	15.23	20.07	7.30	35.35	49.44	127.39
11. Air Conditioning Retrofit	0.00	0.00	0.00	0.00	0.00	0.00
12. Lead Paint Abatement	0.00	0.00	0.00	0.00	0.00	0.00
13. Reinforcing Support Elements	0.03	0.00	0.00	0.00	0.00	0.03
14. Interior Spaces	3.62	0.27	0.36	0.20	0.00	4.45
D. Rehabilitation of Physical Education Facilities						
1. Athletic Fields	0.00	0.00	0.00	0.00	0.00	0.00
2. Playground Redevelopment	4.56	3.93	0.00	0.00	0.00	8.49
3. Swimming Pools	27.59	0.68	0.40	0.53	0.00	29.20
E. System Replacements						
1. Roofs	36.83	55.73	3.44	16.97	1.38	114.35
2. Parapets	15.12	20.02	1.41	9.57	8.41	54.53
3. Painting and Plastering	0.00	0.00	0.00	0.00	0.00	0.00
4. Windows	18.42	28.95	3.59	5.39	1.12	57.46
5. Exterior Masonry	43.99	52.48	30.95	8.03	6.43	141.88
6. Electrical Systems	1.79	0.03	0.06	0.00	0.00	1.88
7. Heating Plant Upgrade	1.16	16.04	14.73	10.73	18.21	60.87
7b. Ventilation	3.98	7.84	8.06	3.26	11.42	34.55
7c. Electrification	74.05	46.68	51.57	43.32	60.46	276.06
8. Domestic Piping	2.32	3.15	1.35	4.35	4.35	15.52
9. Toilets - Students	0.60	2.75	1.84	1.84	1.84	8.88

· · · · · · · · · · · · · · · · · · ·	,					
Category	FY25	FY26	FY27	FY28	FY29	Total
I. State of Good Repair						
E. System Replacements						
10. Toilets - Staff	0.00	0.00	0.00	0.00	0.00	0.00
11. Floors	0.04	0.00	0.00	0.25	0.00	0.29
12. Paved Area - Blacktop	0.00	0.00	0.00	0.00	0.00	0.00
13. Paved Area - Concrete	1.31	0.02	0.04	0.00	0.00	1.36
14. Fencing	0.00	0.00	0.00	0.00	0.00	0.00
15. Kitchen Areas	0.00	0.00	0.00	0.00	0.00	0.00
16. Containerization	0.00	0.00	0.00	0.00	0.00	0.00
17. Auditorium Upgrade	0.14	0.46	3.10	0.46	0.46	4.62
18. Gymnasium Upgrade	0.90	1.28	1.23	1.23	1.23	5.86
19. Asset Management Program	0.00	0.00	0.00	0.00	0.00	0.00
20. CIP Response	0.00	0.00	0.00	0.00	0.00	0.00
21. Cafeteria / Multipurpose Room Upgrade	4.14	11.23	4.90	3.60	3.60	27.48
I. State of Good Repair Yearly Totals:	270.66	280.76	138.40	153.84	173.04	
		I. Stat	te of Good	Repair To	tal:	1,016.70
II. System Expansion				-		
A. New Construction-Additional Capacity						
1. New Schools	9.82	58.52	1.03	6.17	1.65	77.20
1a. New Schools Allocation	0.00	0.00	0.00	0.00	0.00	0.00
2. Building Additions	0.00	0.00	0.00	0.00	0.00	0.00
2a. Building Additions/Modernizations	0.00	0.00	0.00	0.00	0.00	0.00
3. Leased Facility Improvements	1.22	19.80	1.30	0.00	0.00	22.33
3a. Leased Facility Improvements Allocation	0.00	0.00	0.00	0.00	0.00	0.00
4. Transportables	0.00	0.00	0.00	0.00	0.00	0.00
5. Modular Classrooms	0.00	0.00	0.00	0.00	0.00	0.00
7. Capacity - Interior Modernization	0.50	5.53	0.12	0.58	0.00	6.73
8. Pre-Kindergarten Initiative	0.00	0.00	0.00	0.00	0.00	0.00
9. 3-K Initiative	0.00	0.00	0.00	0.00	0.00	0.00
10. Early Learn	0.00	0.00	0.00	0.00	0.00	0.00
B. New Construction-Common-Facilities-Additions						
1. Lunchrooms	0.00	0.00	0.00	0.00	0.00	0.00
2. Auditoriums	0.00	0.00	0.00	0.00	0.00	0.00
3. Gymnasiums	0.21	0.00	0.00	0.00	0.00	0.21
4. Swimming Pools	0.00	0.00	0.00	0.00	0.00	0.00
C. New Physical Education Facilities						
1. Athletic Fields	0.00	0.00	0.00	0.00	0.00	0.00
2. Playgrounds	3.02	2.51	0.80	2.90	1.14	10.37
	0.02	2.01	0.00	2.00	1.14	10.07

	-					
Category	FY25	FY26	FY27	FY28	FY29	Total
II. System Expansion						
D. New Const-Common Facil-Bldg Add/Mod						
1. Lunchrooms	0.00	0.00	0.00	0.00	0.00	0.00
2. Auditoriums	0.00	0.00	0.00	0.00	0.00	0.00
3. Gymnasiums	0.00	0.00	0.00	0.00	0.00	0.00
4. Swimming Pools	0.00	0.00	0.00	0.00	0.00	0.00
E. Site Acquisition						
1. Site Acquisition	0.00	0.00	0.00	0.00	0.00	0.00
F. Replacements						
1. Replacements - New	0.94	0.00	0.00	0.00	0.00	0.94
2. Replacements - Addition	0.00	0.00	0.00	0.00	0.00	0.00
3. Replacements - Lease	0.09	6.00	36.31	53.31	53.61	149.32
4. Replacements - Capacity - Interior Mod	0.00	0.00	0.00	0.00	0.00	0.00
II. System Expansion Yearly Totals:	15.80	92.37	39.57	62.96	56.41	
		<i>II.</i> •	System Ex	pansion 1	otal:	267.10
III. Educational Enhancements						
A. Educational Enhancements						
1. Technology	0.00	0.00	0.00	0.00	0.00	0.00
2. Room Conversions / Partitioning	0.00	0.00	0.00	0.00	0.00	0.00
3. Accessibility	0.00	0.00	0.00	0.00	0.00	0.00
4. School Improvement and Restructuring	0.00	0.00	0.00	0.00	0.00	0.00
5. Science Lab Upgrades	0.00	0.00	0.00	0.00	0.00	0.00
6. Library Upgrade	0.00	0.00	0.00	0.00	0.00	0.00
7. Charter/Innovative Schools	0.00	0.00	0.00	0.00	0.00	0.00
8. Innovative, Diverse, Equitable, Accessible Spaces	0.00	0.00	0.00	0.00	0.00	0.00
9. Career-Connected Learning Infrastructure	0.00	0.00	0.00	0.00	0.00	0.00
III. Educational Enhancements Yearly Totals:	0.00	0.00	0.00	0.00	0.00	
		III. Educa	tional Enh	ancement	s Total:	0.00
IV. Safety and Security						
A. Safety and Security						
1. Safety Systems	0.03	0.00	0.00	0.00	0.00	0.03
1a. School Safety	0.00	0.00	0.00	0.00	0.00	0.00
2. Emergency Lighting and Fire Safety Retrofits	0.00	0.00	0.00	0.00	0.00	0.00
3. Code Compliance	0.00	0.00	0.00	0.00	0.00	0.00
IV. Safety and Security Yearly Totals:	0.03	0.00	0.00	0.00	0.00	
		IV.	Safety a	nd Security	v Total·	0.03

IV. Safety and Security Total: 0.03

FY25	FY26	FY27	FY28	FY29	Total
0.00	0.00	0.00	0.00	0.00	0.00
0.00	0.00	0.00	0.00	0.00	
		V. Ancillar	ry Facilities	s Total:	0.00
			-		
0.00	0.00	0.00	0.00	0.00	0.00
0.00	0.00	0.00	0.00	0.00	0.00
0.00	0.00	0.00	0.00	0.00	0.00
0.00	0.00	0.00	0.00	0.00	0.00
0.00	0.00	0.00	0.00	0.00	0.00
0.00	0.00	0.00	0.00	0.00	0.00
0.00	0.00	0.00	0.00	0.00	0.00
0.00	0.00	0.00	0.00	0.00	0.00
26.03	0.00	0.00	0.00	0.00	26.03
0.00	0.00	0.00	0.00	0.00	0.00
26.03	0.00	0.00	0.00	0.00	
		-			26.03
312.53	373.12	177.97	216.80	229.45	
	0.00 0.00 0.00 0.00 0.00 0.00 0.00 0.0	0.00 0.00 26.03 0.00 VI. Emergency, Ur 312.53	0.00 0.00 0.00 0.00 0.00 0.00 0.00 0.00 V. Ancillat 0.00 0.00 0.00 <td>0.00 0.00 0.00 0.00 0.00 0.00 0.00 0.00 V. Ancillary Facilities 0.00 0.00 0.00 0.00 0.00 0.00 0.00 0.00 0.00 0.00 0.00 0.00 0.00 0.00 0.00 0.00 0.00 0.00 0.00 0.00 0.00 0.00 0.00 0.00 0.00 0.00 0.00 0.00 0.00 0.00 0.00 0.00 0.00 0.00 0.00 0.00 0.00 0.00 0.00 0.00 0.00 0.00 0.00 0.00 0.00 0.00 0.00 0.00 0.00 0.00 0.00 0.00 0.00 0.00 0.00 0.00 0.00 0.00 0.00 0.00 0.00 0.00 0.00 0.00 0.00 0.00</td> <td>0.00 0.00 0.00 0.00 0.00 0.00 0.00 0.00 0.00 0.00 V. Ancillary Facilities Total: V. Ancillary Facilities Total: 0.00 0.00 0.00 0.00 0.00 0.00 0.00 0.00 0.00 0.00 0.00 0.00 0.00 0.00 0.00 0.00 0.00 0.00 0.00 0.00 0.00 0.00 0.00 0.00 0.00 0.00 0.00 0.00 0.00 0.00 0.00 0.00 0.00 0.00 0.00 0.00 0.00 0.00 0.00 0.00 0.00 0.00 0.00 0.00 0.00 0.00 0.00 0.00 0.00 0.00 0.00 0.00 0.00 0.00 0.00 0.00 0.00 0.00 0.00 0.00 0.00 0.00 0</td>	0.00 0.00 0.00 0.00 0.00 0.00 0.00 0.00 V. Ancillary Facilities 0.00 0.00 0.00 0.00 0.00 0.00 0.00 0.00 0.00 0.00 0.00 0.00 0.00 0.00 0.00 0.00 0.00 0.00 0.00 0.00 0.00 0.00 0.00 0.00 0.00 0.00 0.00 0.00 0.00 0.00 0.00 0.00 0.00 0.00 0.00 0.00 0.00 0.00 0.00 0.00 0.00 0.00 0.00 0.00 0.00 0.00 0.00 0.00 0.00 0.00 0.00 0.00 0.00 0.00 0.00 0.00 0.00 0.00 0.00 0.00 0.00 0.00 0.00 0.00 0.00 0.00	0.00 0.00 0.00 0.00 0.00 0.00 0.00 0.00 0.00 0.00 V. Ancillary Facilities Total: V. Ancillary Facilities Total: 0.00 0.00 0.00 0.00 0.00 0.00 0.00 0.00 0.00 0.00 0.00 0.00 0.00 0.00 0.00 0.00 0.00 0.00 0.00 0.00 0.00 0.00 0.00 0.00 0.00 0.00 0.00 0.00 0.00 0.00 0.00 0.00 0.00 0.00 0.00 0.00 0.00 0.00 0.00 0.00 0.00 0.00 0.00 0.00 0.00 0.00 0.00 0.00 0.00 0.00 0.00 0.00 0.00 0.00 0.00 0.00 0.00 0.00 0.00 0.00 0.00 0.00 0

I. State of Good Repair A. New Construction 1. Building Replacement 0.00 0.00 0.00 0.00 0.00 B. Major Modernizations and Rehabilitations	Category	FY25	FY26	FY27	FY28	FY29	Total
1. Building Replacement 0.00 0.00 0.00 0.00 0.00 B. Major Modernizations and Rehabilitations 0.00	I. State of Good Repair						
B. Major Modernizations and Rehabilitations 1. Full Modernizations 0.00 1.66 3. Climate Control 1.758 0.33 5.14 0.00	A. New Construction						
1. Full Modernizations 0.00 <	1. Building Replacement	0.00	0.00	0.00	0.00	0.00	0.00
1. Full Modernizations 0.00 1.66 0.00 0.00 0.00 0.00 0.00 0.00 0.00 1.66 0.00 <	B. Major Modernizations and Rehabilitations						
3. Exterior Modernizations 0.00 0.00 0.00 0.00 0.00 C. Building Upgrade 1. Asbestos 0.00 0.00 0.00 0.00 0.00 0.00 2. Boiler Conversion 1.66 0.00 0.00 0.00 0.00 2.304 4. Indoor Air Pollution Abatement 0.00 0.00 0.00 0.00 0.00 0.00 0.00 5. Kitchen Conversion 0.00 0.00 0.00 0.00 0.00 0.00 0.00 6. Low-Voltage Electrical System 4.72 6.72 0.47 7.20 4.16 23.26 7. Lighting Fixtures 1.03 0.09 0.00 0.00 1.41 8. Elevators and Escalators 1.00 3.78 2.74 2.74 2.74 1.30 9. Reinforcing Cinder Concrete Slabs 0.00 0.00 0.00 0.00 0.00 0.00 0.00 12. Lead Paint Abatement 0.00 0.00 0.00 0.00 0.00 0.00 0.00 0.00 <		0.00	0.00	0.00	0.00	0.00	0.00
3. Exterior Modernizations 0.00 0.00 0.00 0.00 0.00 C. Building Upgrade 1. Asbestos 0.00 0.00 0.00 0.00 0.00 0.00 2. Boiler Conversion 1.66 0.00 0.00 0.00 0.00 0.00 3. Climate Control 17.58 0.33 5.14 0.00 0.00 0.00 5. Kitchen Conversion 0.00 0.00 0.00 0.00 0.00 0.00 6. Low-Voltage Electrical System 4.72 6.72 0.47 7.20 4.16 23.26 7. Lighting Fixtures 1.03 0.09 0.00 0.00 0.00 1.41 8. Elevators and Escalators 1.00 3.78 2.74 2.74 2.74 1.30 9. Reinforcing Cinder Concrete Slabs 0.00 0.00 0.00 0.00 0.00 0.00 1.01 11. Air Conditioning Retrofit 0.00 0.00 0.00 0.00 0.00 0.00 0.00 1.01	2. Interior Modernizations	0.00	0.00	0.00	0.00	0.00	0.00
1. Asbestos 0.00 0.00 0.00 0.00 0.00 0.00 2. Boiler Conversion 1.66 0.00 0.00 0.00 0.00 1.66 3. Climate Control 17.58 0.33 5.14 0.00 0.00 23.04 4. Indoor Air Pollution Abatement 0.00 1.41 8. Elevators and Escalators 1.00 3.78 2.74 2.74 1.74 1.41 8. Elevators and Escalators 1.00 0.00		0.00	0.00	0.00	0.00	0.00	0.00
1. Asbestos 0.00 0.00 0.00 0.00 0.00 0.00 2. Boiler Conversion 1.66 0.00 0.00 0.00 0.00 1.66 3. Climate Control 17.58 0.33 5.14 0.00 0.00 23.04 4. Indoor Air Pollution Abatement 0.00 1.41 8. Elevators and Escalators 1.00 3.78 2.74 2.74 1.74 1.30 0.00 <td>C. Building Upgrade</td> <td></td> <td></td> <td></td> <td></td> <td></td> <td></td>	C. Building Upgrade						
2. Boiler Conversion 1.66 0.00 0.00 0.00 2.00 3. Climate Control 17.58 0.33 5.14 0.00 0.00 23.04 4. Indoor Air Pollution Abatement 0.00 1.41 8. Elevators and Escalators 1.00 3.78 2.74 2.74 2.74 13.00 9. Reinforcing Cinder Concrete Slabs 0.00 0		0.00	0.00	0.00	0.00	0.00	0.00
3. Climate Control 17.58 0.33 5.14 0.00 0.00 23.04 4. Indoor Air Pollution Abatement 0.00 1.41 8. Elevators and Escalators 1.00 3.78 2.74 2.74 2.74 13.00 9. Reinforcing Cinder Concrete Slabs 0.00 <							
4. Indoor Air Pollution Abatement 0.00 1.41 8. Elevators and Escalators 1.00 3.78 2.74 2.74 2.74 13.00 9.00 0.							
5. Kitchen Conversion 0.00 0.00 0.00 0.00 0.00 0.00 6. Low-Voltage Electrical System 4.72 6.72 0.47 7.20 4.16 23.26 7. Lighting Fixtures 1.33 0.09 0.00 0.00 1.41 8. Elevators and Escalators 1.00 3.78 2.74 2.74 13.00 9. Reinforcing Cinder Concrete Slabs 0.00 0.00 0.00 0.00 0.00 0.00 10. Flood Elimination 19.52 37.23 25.50 49.67 68.24 20.06 11. Air Conditioning Retrofit 0.00 0.00 0.00 0.00 0.00 0.00 12. Lead Paint Abatement 0.00 0.00 0.00 0.00 0.00 3.82 14. Interior Spaces 2.42 0.20 0.20 0.23 3.24 D. Rehabilitation of Physical Education Facilities 1 4.53 0.00 0.00 0.00 0.00 0.00 0.00 0.00 0.00 0.00 0.00 0.							
6. Low-Voltage Electrical System 4.72 6.72 0.47 7.20 4.16 23.26 7. Lighting Fixtures 1.33 0.09 0.00 0.00 0.00 1.41 8. Elevators and Escalators 1.00 3.78 2.74 2.74 2.74 13.00 9. Reinforcing Cinder Concrete Slabs 0.00 0.00 0.00 0.00 0.00 0.00 0.00 10. Flood Elimination 19.52 37.23 25.50 49.67 68.24 200.16 11. Air Conditioning Retrofit 0.00 0.00 0.00 0.00 0.00 0.00 12. Lead Paint Abatement 0.00 0.00 0.00 0.00 0.00 3.82 14. Interior Spaces 2.42 0.20 0.20 0.23 3.24 D. Rehabilitation of Physical Education Facilities 1.41 1.41 6.84 23.74 0.68 10.78 0.00 3.04 2. Playground Redevelopment 0.35 0.00 0.00 0.00 0.00 0.00 0.01 0.52 20.21 16.07 85.37 3. Painting and Plastering							
7. Lighting Fixtures 1.33 0.09 0.00 0.00 1.41 8. Elevators and Escalators 1.00 3.78 2.74 2.74 2.74 13.00 9. Reinforcing Cinder Concrete Slabs 0.00 0.00 0.00 0.00 0.00 0.00 0.00 10. Flood Elimination 19.52 37.23 25.50 49.67 68.24 200.16 11. Air Conditioning Retrofit 0.00 0.00 0.00 0.00 0.00 0.00 0.00 12. Lead Paint Abatement 0.00 0.00 0.00 0.00 0.00 0.00 3.82 14. Interior Spaces 2.42 0.20 0.20 0.20 0.23 3.24 D. Rehabilitation of Physical Education Facilities 1. Athletic Fields 0.84 23.74 0.68 10.78 0.00 36.04 2. Playground Redevelopment 0.35 0.00 0.00 0.00 0.00 0.00 1. Roofs 92.87 48.53 47.21 16.39 12.54 217.54							
8. Elevators and Escalators 1.00 3.78 2.74 2.74 13.00 9. Reinforcing Cinder Concrete Slabs 0.00 0.00 0.00 0.00 0.00 0.00 10. Flood Elimination 19.52 37.23 25.50 49.67 68.24 200.16 11. Air Conditioning Retrofit 0.00 0.00 0.00 0.00 0.00 0.00 0.00 12. Lead Paint Abatement 0.00 0.00 0.00 0.00 0.00 0.00 0.00 13. Reinforcing Support Elements 0.03 3.78 0.01 0.00 0.00 3.82 14. Interior Spaces 2.42 0.20 0.20 0.20 0.23 3.24 D. Rehabilitation of Physical Education Facilities 1.4thletic Fields 0.84 23.74 0.68 10.78 0.00 36.04 2. Playground Redevelopment 0.35 0.00 0.00 0.00 0.00 0.00 0.01 10.35 3. Swimming Pools 0.01 0.00 0.00 0.00 0.00 0.00 0.00 0.00 E. System Replacements	č						
9. Reinforcing Cinder Concrete Slabs 0.00 0.00 0.00 0.00 0.00 0.00 10. Flood Elimination 19.52 37.23 25.50 49.67 68.24 200.16 11. Air Conditioning Retrofit 0.00 0.00 0.00 0.00 0.00 0.00 12. Lead Paint Abatement 0.00 0.00 0.00 0.00 0.00 0.00 13. Reinforcing Support Elements 0.03 3.78 0.01 0.00 0.00 3.82 14. Interior Spaces 2.42 0.20 0.20 0.23 3.24 D. Rehabilitation of Physical Education Facilities 1 4.41 0.68 10.78 0.00 36.04 2. Playground Redevelopment 0.35 0.00 0.00 4.00 6.00 10.35 3. Swimming Pools 0.01 0.00 0.00 0.00 0.00 0.00 0.00 E. System Replacements 1 Roofs 92.87 48.53 47.21 16.39 12.54 217.54							
10. Flood Elimination 19.52 37.23 25.50 49.67 68.24 200.16 11. Air Conditioning Retrofit 0.00 0.00 0.00 0.00 0.00 0.00 12. Lead Paint Abatement 0.00 0.00 0.00 0.00 0.00 0.00 13. Reinforcing Support Elements 0.03 3.78 0.01 0.00 0.00 3.82 14. Interior Spaces 2.42 0.20 0.20 0.23 3.24 D. Rehabilitation of Physical Education Facilities 1. Athletic Fields 0.84 23.74 0.68 10.78 0.00 36.04 2. Playground Redevelopment 0.35 0.00 0.00 4.00 6.00 10.35 3. Swimming Pools 0.01 0.00 0.00 0.00 0.00 0.01 E. System Replacements 18.90 24.90 5.29 20.21 16.07 85.37 3. Painting and Plastering 0.00 0.00 0.00 0.00 0.00 0.00 4. Windows 51.75 <td></td> <td></td> <td></td> <td></td> <td></td> <td></td> <td></td>							
11. Air Conditioning Retrofit0.000.000.000.000.000.0012. Lead Paint Abatement0.000.000.000.000.000.0013. Reinforcing Support Elements0.033.780.010.000.003.8214. Interior Spaces2.420.200.200.200.233.24D. Rehabilitation of Physical Education Facilities0.8423.740.6810.780.0036.042. Playground Redevelopment0.350.000.004.006.0010.353.5wimming Pools0.010.000.000.000.01E. System Replacements1Roofs92.8748.5347.2116.3912.54217.542. Parapets18.9024.905.2920.2116.0785.373. Painting and Plastering0.000.000.000.000.004. Windows51.7523.643.348.266.7393.715. Exterior Masonry42.8255.5723.996.397.03135.806. Electrical Systems0.670.030.000.000.697. Heating Plant Upgrade1.0927.3415.0119.1826.6689.297b. Ventilation16.0611.079.5213.7017.4667.807c. Electrification127.3532.0583.6776.8793.91413.858. Domestic Piping3.065.662.425.425.4321	-						
12. Lead Paint Abarement0.000.000.000.000.000.0013. Reinforcing Support Elements0.033.780.010.000.003.8214. Interior Spaces2.420.200.200.200.233.24D. Rehabilitation of Physical Education Facilities0.8423.740.6810.780.0036.042. Playground Redevelopment0.350.000.004.006.0010.353.5wimming Pools0.010.000.000.000.000.01E. System Replacements11. Roofs92.8748.5347.2116.3912.54217.542. Parapets18.9024.905.2920.2116.0785.373. Painting and Plastering0.000.000.000.000.004. Windows51.7523.643.348.266.7393.715. Exterior Masonry42.8255.5723.996.397.03135.806. Electrical Systems0.670.030.000.000.697. Heating Plant Upgrade1.0927.3415.0119.1826.6689.297b. Ventilation16.0611.079.5213.7017.4667.807c. Electrification127.3532.0583.6776.8793.91413.858. Domestic Piping3.065.662.425.425.4321.99							
14. Interior Spaces2.420.200.200.200.233.24D. Rehabilitation of Physical Education Facilities1. Athletic Fields0.8423.740.6810.780.0036.042. Playground Redevelopment0.350.000.004.006.0010.353. Swimming Pools0.010.000.000.000.000.01E. System Replacements1. Roofs92.8748.5347.2116.3912.54217.542. Parapets18.9024.905.2920.2116.0785.373. Painting and Plastering0.000.000.000.000.004. Windows51.7523.643.348.266.7393.715. Exterior Masonry42.8255.5723.996.397.03135.806. Electrical Systems0.670.030.000.000.697. Heating Plant Upgrade1.0927.3415.0119.1826.6689.297b. Ventilation16.0611.079.5213.7017.4667.807c. Electrification127.3532.0583.6776.8793.91413.858. Domestic Piping3.065.662.425.425.4321.99	-	0.00					
14. Interior Spaces2.420.200.200.200.233.24D. Rehabilitation of Physical Education Facilities1. Athletic Fields0.8423.740.6810.780.0036.042. Playground Redevelopment0.350.000.004.006.0010.353. Swimming Pools0.010.000.000.000.000.01E. System Replacements1. Roofs92.8748.5347.2116.3912.54217.542. Parapets18.9024.905.2920.2116.0785.373. Painting and Plastering0.000.000.000.000.004. Windows51.7523.643.348.266.7393.715. Exterior Masonry42.8255.5723.996.397.03135.806. Electrical Systems0.670.030.000.000.000.697. Heating Plant Upgrade1.0927.3415.0119.1826.6689.297b. Ventilation16.0611.079.5213.7017.4667.807c. Electrification127.3532.0583.6776.8793.91413.858. Domestic Piping3.065.662.425.425.4321.99	13. Reinforcing Support Elements	0.03	3.78	0.01	0.00	0.00	3.82
1. Athletic Fields0.8423.740.6810.780.0036.042. Playground Redevelopment0.350.000.004.006.0010.353. Swimming Pools0.010.000.000.000.000.01E. System Replacements1. Roofs92.8748.5347.2116.3912.54217.542. Parapets18.9024.905.2920.2116.0785.373. Painting and Plastering0.000.000.000.000.004. Windows51.7523.643.348.266.7393.715. Exterior Masonry42.8255.5723.996.397.03135.806. Electrical Systems0.670.030.000.000.697. Heating Plant Upgrade1.0927.3415.0119.1826.6689.297b. Ventilation16.0611.079.5213.7017.4667.807c. Electrification127.3532.0583.6776.8793.91413.858. Domestic Piping3.065.662.425.425.4321.99		2.42	0.20	0.20	0.20	0.23	3.24
1. Athletic Fields0.8423.740.6810.780.0036.042. Playground Redevelopment0.350.000.004.006.0010.353. Swimming Pools0.010.000.000.000.000.01E. System Replacements1. Roofs92.8748.5347.2116.3912.54217.542. Parapets18.9024.905.2920.2116.0785.373. Painting and Plastering0.000.000.000.000.004. Windows51.7523.643.348.266.7393.715. Exterior Masonry42.8255.5723.996.397.03135.806. Electrical Systems0.670.030.000.000.697. Heating Plant Upgrade1.0927.3415.0119.1826.6689.297b. Ventilation16.0611.079.5213.7017.4667.807c. Electrification127.3532.0583.6776.8793.91413.858. Domestic Piping3.065.662.425.425.4321.99	D. Rehabilitation of Physical Education Facilities						
2. Playground Redevelopment0.350.000.004.006.0010.353. Swimming Pools0.010.000.000.000.000.010.01E. System Replacements1. Roofs92.8748.5347.2116.3912.54217.542. Parapets18.9024.905.2920.2116.0785.373. Painting and Plastering0.000.000.000.000.004. Windows51.7523.643.348.266.7393.715. Exterior Masonry42.8255.5723.996.397.03135.806. Electrical Systems0.670.030.000.000.697. Heating Plant Upgrade1.0927.3415.0119.1826.6689.297b. Ventilation16.0611.079.5213.7017.4667.807c. Electrification127.3532.0583.6776.8793.91413.858. Domestic Piping3.065.662.425.425.4321.99		0.84	23.74	0.68	10.78	0.00	36.04
3. Swimming Pools0.010.000.000.000.000.01E. System Replacements1. Roofs92.8748.5347.2116.3912.54217.542. Parapets18.9024.905.2920.2116.0785.373. Painting and Plastering0.000.000.000.000.004. Windows51.7523.643.348.266.7393.715. Exterior Masonry42.8255.5723.996.397.03135.806. Electrical Systems0.670.030.000.000.697. Heating Plant Upgrade1.0927.3415.0119.1826.6689.297b. Ventilation16.0611.079.5213.7017.4667.807c. Electrification127.3532.0583.6776.8793.91413.858. Domestic Piping3.065.662.425.425.4321.99	2. Playground Redevelopment	0.35	0.00	0.00	4.00	6.00	10.35
1. Roofs92.8748.5347.2116.3912.54217.542. Parapets18.9024.905.2920.2116.0785.373. Painting and Plastering0.000.000.000.000.000.004. Windows51.7523.643.348.266.7393.715. Exterior Masonry42.8255.5723.996.397.03135.806. Electrical Systems0.670.030.000.000.697. Heating Plant Upgrade1.0927.3415.0119.1826.6689.297b. Ventilation16.0611.079.5213.7017.4667.807c. Electrification127.3532.0583.6776.8793.91413.858. Domestic Piping3.065.662.425.425.4321.99		0.01	0.00	0.00	0.00	0.00	0.01
1. Roofs92.8748.5347.2116.3912.54217.542. Parapets18.9024.905.2920.2116.0785.373. Painting and Plastering0.000.000.000.000.000.004. Windows51.7523.643.348.266.7393.715. Exterior Masonry42.8255.5723.996.397.03135.806. Electrical Systems0.670.030.000.000.697. Heating Plant Upgrade1.0927.3415.0119.1826.6689.297b. Ventilation16.0611.079.5213.7017.4667.807c. Electrification127.3532.0583.6776.8793.91413.858. Domestic Piping3.065.662.425.425.4321.99	E. System Replacements						
2. Parapets18.9024.905.2920.2116.0785.373. Painting and Plastering0.000.000.000.000.000.004. Windows51.7523.643.348.266.7393.715. Exterior Masonry42.8255.5723.996.397.03135.806. Electrical Systems0.670.030.000.000.697. Heating Plant Upgrade1.0927.3415.0119.1826.6689.297b. Ventilation16.0611.079.5213.7017.4667.807c. Electrification127.3532.0583.6776.8793.91413.858. Domestic Piping3.065.662.425.425.4321.99		92.87	48.53	47.21	16.39	12.54	217.54
3. Painting and Plastering0.000.000.000.000.000.004. Windows51.7523.643.348.266.7393.715. Exterior Masonry42.8255.5723.996.397.03135.806. Electrical Systems0.670.030.000.000.000.697. Heating Plant Upgrade1.0927.3415.0119.1826.6689.297b. Ventilation16.0611.079.5213.7017.4667.807c. Electrification127.3532.0583.6776.8793.91413.858. Domestic Piping3.065.662.425.425.4321.99							
4. Windows51.7523.643.348.266.7393.715. Exterior Masonry42.8255.5723.996.397.03135.806. Electrical Systems0.670.030.000.000.000.697. Heating Plant Upgrade1.0927.3415.0119.1826.6689.297b. Ventilation16.0611.079.5213.7017.4667.807c. Electrification127.3532.0583.6776.8793.91413.858. Domestic Piping3.065.662.425.425.4321.99							
5. Exterior Masonry42.8255.5723.996.397.03135.806. Electrical Systems0.670.030.000.000.000.697. Heating Plant Upgrade1.0927.3415.0119.1826.6689.297b. Ventilation16.0611.079.5213.7017.4667.807c. Electrification127.3532.0583.6776.8793.91413.858. Domestic Piping3.065.662.425.425.4321.99							
6. Electrical Systems0.670.030.000.000.000.697. Heating Plant Upgrade1.0927.3415.0119.1826.6689.297b. Ventilation16.0611.079.5213.7017.4667.807c. Electrification127.3532.0583.6776.8793.91413.858. Domestic Piping3.065.662.425.425.4321.99							
7. Heating Plant Upgrade1.0927.3415.0119.1826.6689.297b. Ventilation16.0611.079.5213.7017.4667.807c. Electrification127.3532.0583.6776.8793.91413.858. Domestic Piping3.065.662.425.425.4321.99	-						
7b. Ventilation16.0611.079.5213.7017.4667.807c. Electrification127.3532.0583.6776.8793.91413.858. Domestic Piping3.065.662.425.425.4321.99	-						
7c. Electrification127.3532.0583.6776.8793.91413.858. Domestic Piping3.065.662.425.425.4321.99							
8. Domestic Piping 3.06 5.66 2.42 5.42 5.43 21.99							
		1.07	3.34	3.29	3.29	3.29	14.28

·						
Category	FY25	FY26	FY27	FY28	FY29	Total
I. State of Good Repair						
E. System Replacements						
10. Toilets - Staff	0.00	0.00	0.00	0.00	0.00	0.00
11. Floors	0.08	0.00	0.00	0.00	0.00	0.08
12. Paved Area - Blacktop	0.23	0.00	0.00	0.00	0.00	0.23
13. Paved Area - Concrete	5.08	12.80	0.85	0.03	0.00	18.76
14. Fencing	1.28	0.08	0.00	0.00	0.00	1.36
15. Kitchen Areas	0.00	0.00	0.00	0.00	0.00	0.00
16. Containerization	0.00	0.00	0.00	0.00	0.00	0.00
17. Auditorium Upgrade	0.77	0.82	0.00	0.82	0.82	3.23
18. Gymnasium Upgrade	1.73	2.30	2.19	2.19	2.19	10.60
19. Asset Management Program	0.00	0.00	0.00	0.00	0.00	0.00
20. CIP Response	0.00	0.00	0.00	0.00	0.00	0.00
21. Cafeteria / Multipurpose Room Upgrade	14.93	1.37	4.90	7.22	7.22	35.64
I. State of Good Repair Yearly Totals:	429.21	325.38	236.42	254.54	280.71	
		I. Sta	te of Good	Repair To	tal:	1,526.26
II. System Expansion				-		
A. New Construction-Additional Capacity						
1. New Schools	281.73	185.76	144.18	45.40	24.99	682.06
1a. New Schools Allocation	0.00	0.00	0.00	0.00	0.00	0.00
2. Building Additions	11.16	22.20	0.40	0.48	1.94	36.18
2a. Building Additions/Modernizations	0.00	0.00	0.00	0.00	0.00	0.00
3. Leased Facility Improvements	0.13	0.00	0.00	0.00	0.00	0.13
3a. Leased Facility Improvements Allocation	0.00	0.00	0.00	0.00	0.00	0.00
4. Transportables	0.00	0.00	0.00	0.00	0.00	0.00
5. Modular Classrooms	0.00	0.00	0.00	0.00	0.00	0.00
7. Capacity - Interior Modernization	4.74	24.88	0.54	2.59	0.00	32.75
8. Pre-Kindergarten Initiative	0.00	0.00	0.00	0.00	0.00	0.00
9. 3-K Initiative	0.00	0.00	0.00	0.00	0.00	0.00
10. Early Learn	0.00	0.00	0.00	0.00	0.00	0.00
B. New Construction-Common-Facilities-Additions						
1. Lunchrooms	0.00	0.00	0.00	0.00	0.00	0.00
2. Auditoriums	0.00	0.00	0.00	0.00	0.00	0.00
3. Gymnasiums	0.04	0.00	0.00	0.00	0.00	0.04
4. Swimming Pools	0.00	0.00	0.00	0.00	0.00	0.00
C. New Physical Education Facilities						
1. Athletic Fields	0.00	0.00	0.00	0.00	0.00	0.00
2. Playgrounds	0.00 8.34	0.00 2.67	0.00 3.95	1.27	2.90	19.12
2. Fidygiourius	0.54	2.07	5.95	1.21	2.90	19.12

Category	FY25	FY26	FY27	FY28	FY29	Total
II. System Expansion						
D. New Const-Common Facil-Bldg Add/Mod						
1. Lunchrooms	0.00	0.00	0.00	0.00	0.00	0.00
2. Auditoriums	0.00	0.00	0.00	0.00	0.00	0.00
3. Gymnasiums	0.00	0.00	0.00	0.00	0.00	0.00
4. Swimming Pools	0.00	0.00	0.00	0.00	0.00	0.00
E. Site Acquisition						
1. Site Acquisition	0.00	0.00	0.00	0.00	0.00	0.00
F. Replacements						
1. Replacements - New	2.04	0.00	18.47	0.39	1.92	22.82
2. Replacements - Addition	0.10	0.00	0.00	0.00	0.00	0.10
3. Replacements - Lease	0.00	4.56	20.59	17.59	32.89	75.63
4. Replacements - Capacity - Interior Mod	0.00	0.00	0.00	0.00	0.00	0.00
II. System Expansion Yearly Totals:	308.27	240.06	188.13	67.72	64.64	
		II.	System Ex	pansion T	otal:	868.82
III. Educational Enhancements						
A. Educational Enhancements						
1. Technology	0.00	0.00	0.00	0.00	0.00	0.00
2. Room Conversions / Partitioning	0.00	0.00	0.00	0.00	0.00	0.00
3. Accessibility	0.00	0.00	0.00	0.00	0.00	0.00
4. School Improvement and Restructuring	0.00	0.00	0.00	0.00	0.00	0.00
5. Science Lab Upgrades	0.00	0.00	0.00	0.00	0.00	0.00
6. Library Upgrade	0.00	0.00	0.00	0.00	0.00	0.00
7. Charter/Innovative Schools	0.00	0.00	0.00	0.00	0.00	0.00
8. Innovative, Diverse, Equitable, Accessible Spaces	0.00	0.00	0.00	0.00	0.00	0.00
9. Career-Connected Learning Infrastructure	0.00	0.00	0.00	0.00	0.00	0.00
III. Educational Enhancements Yearly Totals:	0.00	0.00	0.00	0.00	0.00	
		III. Educa	tional Enh	ancement	s Total:	0.00
IV. Safety and Security						
A. Safety and Security						
1. Safety Systems	0.03	0.00	0.00	0.00	0.00	0.03
1a. School Safety	0.00	0.00	0.00	0.00	0.00	0.00
2. Emergency Lighting and Fire Safety Retrofits	0.00	0.00	0.00	0.00	0.00	0.00
3. Code Compliance	0.00	0.00	0.00	0.00	0.00	0.00
IV. Safety and Security Yearly Totals:	0.03	0.00	0.00	0.00	0.00	
		л	/ Safety a	nd Socurity	v Total:	0.03

IV. Safety and Security Total: 0.03

Category	FY25	FY26	FY27	FY28	FY29	Tota
V. Ancillary Facilities						
A. Administrative Support						
1. Administrative Support	0.00	0.00	0.00	0.00	0.00	0.00
V. Ancillary Facilities Yearly Totals:	0.00	0.00	0.00	0.00	0.00	
			V. Ancilla	ry Facilitie	s Total:	0.00
VI. Emergency, Unspecified and Misc.				-		
A. Research and Development						
1. Building Condition Surveys	0.00	0.00	0.00	0.00	0.00	0.00
C. DOE Administration						
1. DOE Administration	0.00	0.00	0.00	0.00	0.00	0.00
D. Wrap-Up Insurance						
1. Wrap-Up Insurance	0.00	0.00	0.00	0.00	0.00	0.00
E. Emergency Unspecified						
1. Emergency Unspecified	0.00	0.00	0.00	0.00	0.00	0.00
2. Emergency Stabilization	0.00	0.00	0.00	0.00	0.00	0.00
3. Emergency Response	0.00	0.00	0.00	0.00	0.00	0.00
F. Prior Plan Completion Cost						
1. Prior Plan Completion Cost	0.00	0.00	0.00	0.00	0.00	0.00
G. Resolution A						
1. City Council	0.00	0.00	0.00	0.00	0.00	0.00
2. Borough President	68.80	0.00	0.00	0.00	0.00	68.80
H. Mayor/Council Program						
1. Mayor/Council Program	0.00	0.00	0.00	0.00	0.00	0.00
VI. Emergency, Unspecified and Misc. Yearly Totals:	68.80	0.00	0.00	0.00	0.00	
			-	and Misc.		68.80
Yearly Totals for Queens	806.31	565.44	424.55	322.27	345.36	

Category	FY25	FY26	FY27	FY28	FY29	Total
I. State of Good Repair						
A. New Construction						
1. Building Replacement	0.00	0.00	0.00	0.00	0.00	0.00
B. Major Modernizations and Rehabilitations						
1. Full Modernizations	0.00	0.00	0.00	0.00	0.00	0.00
2. Interior Modernizations	0.00	0.00	0.00	0.00	0.00	0.00
3. Exterior Modernizations	0.00	0.00	0.00	0.00	0.00	0.00
C. Building Upgrade						
1. Asbestos	0.00	0.00	0.00	0.00	0.00	0.00
2. Boiler Conversion	0.99	0.00	0.00	0.00	0.00	0.99
3. Climate Control	0.62	2.56	0.05	0.10	0.00	3.33
4. Indoor Air Pollution Abatement	0.00	0.00	0.00	0.00	0.00	0.00
5. Kitchen Conversion	0.00	0.00	0.00	0.00	0.00	0.00
6. Low-Voltage Electrical System	0.15	0.00	1.68	1.83	3.59	7.26
7. Lighting Fixtures	0.00	0.00	0.00	0.00	0.00	0.00
8. Elevators and Escalators	0.00	1.28	0.64	0.64	0.64	3.20
9. Reinforcing Cinder Concrete Slabs	0.00	0.00	0.00	0.00	0.00	0.00
10. Flood Elimination	10.24	11.14	0.00	23.64	35.46	80.48
11. Air Conditioning Retrofit	0.00	0.00	0.00	0.00	0.00	0.00
12. Lead Paint Abatement	0.00	0.00	0.00	0.00	0.00	0.00
13. Reinforcing Support Elements	4.66	0.54	0.08	0.00	0.00	5.28
14. Interior Spaces	0.00	0.20	0.20	0.20	0.23	0.83
D. Rehabilitation of Physical Education Facilities						
1. Athletic Fields	25.32	0.56	1.22	0.00	10.74	37.84
2. Playground Redevelopment	0.00	0.00	6.00	0.00	0.00	6.00
3. Swimming Pools	0.00	0.00	0.00	0.00	0.00	0.00
E. System Replacements						
1. Roofs	23.35	1.99	5.54	0.38	1.12	32.38
2. Parapets	0.16	1.72	0.11	9.49	3.62	15.11
3. Painting and Plastering	0.00	0.00	0.00	0.00	0.00	0.00
4. Windows	7.21	8.00	3.15	5.21	1.12	24.69
5. Exterior Masonry	30.66	14.18	4.33	5.33	6.12	60.63
6. Electrical Systems	3.24	0.00	0.00	0.00	0.00	3.24
7. Heating Plant Upgrade	5.66	19.74	6.99	6.20	11.98	50.57
7b. Ventilation	0.49	4.03	3.21	5.12	6.97	19.81
7c. Electrification	2.28	24.14	24.22	17.99	34.99	103.62
8. Domestic Piping	0.00	1.28	0.57	0.93	0.92	3.70
9. Toilets - Students	0.88	2.00	0.77	0.77	0.77	5.19

· · · · · · · · · · · · · · · · · · ·	/					
Category	FY25	FY26	FY27	FY28	FY29	Total
I. State of Good Repair						
E. System Replacements						
10. Toilets - Staff	0.00	0.00	0.00	0.00	0.00	0.00
11. Floors	0.00	0.00	0.00	0.00	0.00	0.00
12. Paved Area - Blacktop	0.99	0.03	0.00	0.00	0.00	1.03
13. Paved Area - Concrete	0.00	0.00	0.00	0.00	0.00	0.00
14. Fencing	0.00	0.00	0.00	0.00	0.00	0.00
15. Kitchen Areas	0.00	0.00	0.00	0.00	0.00	0.00
16. Containerization	0.00	0.00	0.00	0.00	0.00	0.00
17. Auditorium Upgrade	0.00	0.19	0.00	0.19	0.19	0.57
18. Gymnasium Upgrade	0.00	0.51	0.51	1.07	0.51	2.60
19. Asset Management Program	0.00	0.00	0.00	0.00	0.00	0.00
20. CIP Response	0.00	0.00	0.00	0.00	0.00	0.00
21. Cafeteria / Multipurpose Room Upgrade	5.33	0.68	4.90	0.94	0.93	12.79
I. State of Good Repair Yearly Totals:	122.23	94.79	64.16	80.04	119.90	
		<i>I.</i> St	tate of Goo	d Repair	Total:	481.12
II. System Expansion						
A. New Construction-Additional Capacity						
1. New Schools	49.17	232.92	100.66	16.01	22.00	420.75
1a. New Schools Allocation	0.00	0.00	0.00	0.00	0.00	0.00
2. Building Additions	87.42	1.38	6.32	2.22	0.00	97.34
2a. Building Additions/Modernizations	0.00	0.00	0.00	0.00	0.00	0.00
3. Leased Facility Improvements	0.01	0.00	0.00	0.00	0.00	0.01
3a. Leased Facility Improvements Allocation	0.00	0.00	0.00	0.00	0.00	0.00
4. Transportables	0.00	0.00	0.00	0.00	0.00	0.00
5. Modular Classrooms	0.00	0.00	0.00	0.00	0.00	0.00
7. Capacity - Interior Modernization	0.00	0.00	0.00	0.00	0.00	0.00
8. Pre-Kindergarten Initiative	0.00	0.00	0.00	0.00	0.00	0.00
9. 3-K Initiative	0.00	0.00	0.00	0.00	0.00	0.00
10. Early Learn	0.00	0.00	0.00	0.00	0.00	0.00
B. New Construction-Common-Facilities-Additions						
1. Lunchrooms	0.00	0.00	0.00	0.00	0.00	0.00
2. Auditoriums	0.00	0.00	0.00	0.00	0.00	0.00
3. Gymnasiums	0.09	0.00	0.00	0.00	0.00	0.09
4. Swimming Pools	0.00	0.00	0.00	0.00	0.00	0.00
C. New Physical Education Facilities						
1. Athletic Fields	0.00	0.00	0.00	0.00	0.00	0.00
2. Playgrounds	0.02	0.00	0.00	2.90	3.02	5.94
	0.02	0.00	0.00		0.02	0.01

	-					
Category	FY25	FY26	FY27	FY28	FY29	Total
II. System Expansion						
D. New Const-Common Facil-Bldg Add/Mod						
1. Lunchrooms	0.00	0.00	0.00	0.00	0.00	0.00
2. Auditoriums	0.00	0.00	0.00	0.00	0.00	0.00
3. Gymnasiums	0.00	0.00	0.00	0.00	0.00	0.00
4. Swimming Pools	0.00	0.00	0.00	0.00	0.00	0.00
E. Site Acquisition						
1. Site Acquisition	0.00	0.00	0.00	0.00	0.00	0.00
F. Replacements						
1. Replacements - New	0.04	0.00	0.00	0.00	0.00	0.04
2. Replacements - Addition	0.00	0.00	0.00	0.00	0.00	0.00
3. Replacements - Lease	0.08	0.00	0.00	0.00	0.00	0.08
4. Replacements - Capacity - Interior Mod	0.00	0.00	0.00	0.00	0.00	0.00
II. System Expansion Yearly Totals:	136.84	234.30	106.98	21.12	25.02	
		II. System Expansion Total:				
III. Educational Enhancements						
A. Educational Enhancements						
1. Technology	0.00	0.00	0.00	0.00	0.00	0.00
2. Room Conversions / Partitioning	0.00	0.00	0.00	0.00	0.00	0.00
3. Accessibility	0.00	0.00	0.00	0.00	0.00	0.00
4. School Improvement and Restructuring	0.00	0.00	0.00	0.00	0.00	0.00
5. Science Lab Upgrades	0.00	0.00	0.00	0.00	0.00	0.00
6. Library Upgrade	0.00	0.00	0.00	0.00	0.00	0.00
7. Charter/Innovative Schools	0.00	0.00	0.00	0.00	0.00	0.00
8. Innovative, Diverse, Equitable, Accessible Spaces	0.00	0.00	0.00	0.00	0.00	0.00
9. Career-Connected Learning Infrastructure	0.00	0.00	0.00	0.00	0.00	0.00
III. Educational Enhancements Yearly Totals:	0.00	0.00	0.00	0.00	0.00	
		III. Educa	tional Enh	ancement	s Total:	0.00
IV. Safety and Security						
A. Safety and Security						
1. Safety Systems	0.00	0.00	0.00	0.00	0.00	0.00
1a. School Safety	0.00	0.00	0.00	0.00	0.00	0.00
2. Emergency Lighting and Fire Safety Retrofits	0.00	0.00	0.00	0.00	0.00	0.00
3. Code Compliance	0.00	0.00	0.00	0.00	0.00	0.00
IV. Safety and Security Yearly Totals:	0.00	0.00	0.00	0.00	0.00	
		Л	/. Safetv ar	nd Security	v Total	0 00

IV. Safety and Security Total: 0.00

Category	FY25	FY26	FY27	FY28	FY29	Total
V. Ancillary Facilities						
A. Administrative Support						
1. Administrative Support	0.00	0.00	0.00	0.00	0.00	0.00
V. Ancillary Facilities Yearly Totals:	0.00	0.00	0.00	0.00	0.00	
			V. Ancillar	y Facilities	s Total:	0.00
VI. Emergency, Unspecified and Misc.				-		
A. Research and Development						
1. Building Condition Surveys	0.00	0.00	0.00	0.00	0.00	0.00
C. DOE Administration						
1. DOE Administration	0.00	0.00	0.00	0.00	0.00	0.00
D. Wrap-Up Insurance						
1. Wrap-Up Insurance	0.00	0.00	0.00	0.00	0.00	0.00
E. Emergency Unspecified						
1. Emergency Unspecified	0.00	0.00	0.00	0.00	0.00	0.00
2. Emergency Stabilization	0.00	0.00	0.00	0.00	0.00	0.00
3. Emergency Response	0.00	0.00	0.00	0.00	0.00	0.00
F. Prior Plan Completion Cost						
1. Prior Plan Completion Cost	0.00	0.00	0.00	0.00	0.00	0.00
G. Resolution A						
1. City Council	0.00	0.00	0.00	0.00	0.00	0.00
2. Borough President	41.05	0.00	0.00	0.00	0.00	41.05
H. Mayor/Council Program						
1. Mayor/Council Program	0.00	0.00	0.00	0.00	0.00	0.00
VI. Emergency, Unspecified and Misc. Yearly Totals:	41.05	0.00	0.00	0.00	0.00	
	VI. Emer	rgency, Ur	nspecified	and Misc.	Total:	41.05
Yearly Totals for Staten Island	300.13	329.09	171.15	101.16	144.92	
		State	en Island (Grand Tota	nl: \$	1,046.43

	City Council District	Project #	School	Boro	Total Capacity	D75 Capacity	Design Start	Constr Start	Actual / Est. Compl	Total Est. Cost	Previous Appropriations	Funding Req'd FY 25-29	Needed to Complete
*	1	DSF0000798236	P.S. @ 2 HUDSON SQUARE	М	433	0	Apr-18	Oct-25	Sep-28	71.35	2.51	68.84	0.00
*	3	DSF0000424314	P.S./I.S. @ WESTERN RAILYARDS	М	686	0	Mar-28	Jul-29	Sep-32	106.55	0.41	7.91	98.23
*	11	DSF0001034280	P.S. @ 6389-6393 BROADWAY	х	547	96	Oct-24	Jan-26	Mar-29	96.45	13.74	82.71	0.00
*	13	DSF0001112171	I.S. 101	Х	104	12	Sep-24	Mar-25	Sep-25	3.58	0.00	3.58	0.00
*	20	DSF0000911839	P.S. @ 137-23 45 AVENUE	Q	696	96	Mar-24	Jul-25	Sep-28	224.04	87.16	136.88	0.00
*	23	DSF0001112258	P.S. 188 ADDITION	Q	182	0	Mar-25	May-26	Mar-29	27.03	0.00	27.03	0.00
*	25	DSF0001112288	ELMHURST EDUCATIONAL CAMPUS	Q	50	0	Sep-24	Mar-25	Sep-25	1.04	0.00	1.04	0.00
*	26	DSF0000889670	P.S. @ 23-10 43 AVENUE	Q	547	96	Apr-23	Jan-25	Sep-28	176.71	57.59	119.12	0.00
*	26	DSF0000843827	I.S. @ 44-59 45 AVENUE	Q	599	0	Oct-25	Jan-27	May-30	92.43	0.06	85.88	6.49
*	29	DSF0001087178	FOREST HILLS HS ANNEX	Q	743	0	Dec-24	Mar-26	Sep-29	73.81	0.04	72.08	1.69
*	29	DSF0000798206	P.S. @ 120-08 JAMAICA AVENUE	Q	696	96	Nov-23	Jun-25	Sep-28	161.31	22.24	139.07	0.00
*	31	DSF0001112289	FAR ROCKAWAY HS	Q	75	0	Sep-24	Mar-25	Sep-25	1.08	0.00	1.08	0.00
*	31	DSF0001112257	P.S.@ 1 BEACH 39 STREET	Q	419	96	Mar-25	Jul-26	Apr-29	73.54	0.00	73.54	0.00

* School with existing site identified. Total Estimated Cost includes site acquisition costs when applicable.

_	City Council District	Project #	School	Boro	Total Capacity	D75 Capacity	Design Start	Constr Start	Actual / Est. Compl	Total Est. Cost	Previous Appropriations		Needed to Complete
*	35	DSF0001008556	MEDGAR EVERS COLLEGE PREP SCHOOL ANNEX	К	595	0	Feb-21	Jul-25	Sep-29	204.72	9.10	190.64	4.98
*	38	DSF0000843826	I.S. @ 46 VERONA STREET	K	557	96	May-21	Jan-25	Aug-27	187.16	51.25	135.91	0.00
*	47	DSF0000911837	P.S. @ 8802 5 AVENUE	K	547	96	Oct-24	Jan-26	Mar-29	96.07	29.45	66.62	0.00
*	47	DSF0001008552	H.S. @ 425-447 OVINGTON AVENUE	K	676	96	Mar-24	Jun-25	Aug-28	156.00	11.65	144.35	0.00
*	49	DSF0000911850	P.S. 19 ADDITION	R	330	96	Nov-23	Feb-25	Sep-27	100.26	4.17	96.08	0.00
*	50	DSF0000890637	I.S./H.S. @ 45 CLEVELAND PLACE	R	1,350	96	Mar-24	Jul-25	May-29	351.24	45.50	305.74	0.00
*	50	DSF0000798213	P.S./I.S. @ 27 LANDIS AVENUE	R	764	96	Mar-24	Jul-25	Apr-30	136.10	0.51	120.10	15.48
	TBD	DSF0001087173	PROJECT #1	TBD	730	N/A	Feb-28	May-29	Sep-32	118.00	0.00	105.79	12.21
	L TBD	DSF0001087175	PROJECT #3	TBD	600	N/A	Jul-25	Oct-26	Mar-29	48.00	0.00	48.00	0.00
	L TBD	DSF0001087176	PROJECT #4	TBD	600	N/A	Jul-25	Oct-26	Mar-29	48.00	0.00	48.00	0.00
	L TBD	DSF0001087193	PROJECT #7	TBD	600	N/A	Jul-26	Oct-27	Mar-30	48.99	0.00	44.74	4.25
	L TBD	DSF0001087194	PROJECT #8	TBD	600	N/A	Jul-26	Oct-27	Mar-30	48.99	0.00	44.74	4.25
	TBD	DSF0001087195	PROJECT #9	TBD	600	N/A	Jan-28	Apr-29	Aug-32	95.28	0.04	85.42	9.82
	TBD	DSF0001087197	PROJECT #11	TBD	600	N/A	Jul-25	Oct-26	Jun-29	96.39	0.00	96.39	0.00

* School with existing site identified. Total Estimated Cost includes site acquisition costs when applicable.

City Council District	Project #	School	Boro	Total Capacity	D75 Capacity	Design Start	Constr Start	Actual / Est. Compl	Total Est. Cost	Previous Appropriations		Needed to Complete
TBD	DSF0001087198	PROJECT #12	TBD	730	N/A	Jan-27	Apr-28	Apr-31	118.00	0.00	107.52	10.48
TBD	DSF0001087179	PROJECT #17	TBD	730	N/A	Aug-26	Nov-27	Sep-29	118.00	0.00	113.50	4.50
TBD	DSF0001087180	PROJECT #18	TBD	461	N/A	May-26	Aug-27	Aug-29	77.00	0.00	74.09	2.91
L TBD	DSF0001087181	PROJECT #19	TBD	690	N/A	Jul-27	Oct-28	Mar-31	48.00	0.01	42.99	5.00
TBD	DSF0001087183	PROJECT #21	TBD	730	N/A	Feb-27	May-28	May-31	118.00	0.00	107.53	10.47
TBD	DSF0001087185	PROJECT #23	TBD	730	N/A	Feb-26	Jul-27	Aug-30	116.83	0.00	106.47	10.36
TBD	DSF0001087186	PROJECT #24	TBD	730	N/A	Feb-26	Jul-27	Aug-30	116.83	0.00	106.54	10.28
L TBD	DSF0001087189	PROJECT #27	TBD	730	N/A	Jul-27	Oct-28	Sep-31	59.84	0.00	53.61	6.23
L TBD	DSF0001087190	PROJECT #28	TBD	730	N/A	Jul-25	Oct-26	Sep-29	59.85	0.00	58.43	1.41
L TBD	DSF0000687094	PROJECT #31	TBD	461	N/A	Oct-25	Jan-27	Aug-29	36.88	0.49	35.67	0.72
TBD	DSF0000914321	PROJECT #34	TBD	600	N/A	Mar-26	Jun-27	Jun-30	96.05	0.13	89.13	6.80
TBD	DSF0000798212	PROJECT #36	TBD	600	N/A	Jan-26	Apr-27	Apr-30	96.24	0.11	89.38	6.76
TBD	DSF0001112259	PROJECT #41	TBD	654	N/A	Jun-26	Sep-27	Jun-30	96.00	0.37	87.53	8.11
TBD	DSF0001112260	PROJECT #42	TBD	600	N/A	Mar-27	Jun-28	Mar-31	96.00	0.00	87.49	8.51
TBD	DSF0001112268	PROJECT #50	TBD	730	N/A	Aug-25	Jul-26	Mar-29	118.00	0.00	118.00	0.00
TBD	DSF0001112277	PROJECT #59	TBD	730	N/A	Mar-26	Jun-27	Jun-30	118.00	0.00	109.61	8.40

* School with existing site identified. Total Estimated Cost includes site acquisition costs when applicable.

City Council District	Project #	School	Boro	Total Capacity	D75 Capacity	Design Start	Constr Start	Actual / Est. Compl	Total Est. Cost	Previous Appropriations		Needed to Complete
TBD	DSF0001112279	PROJECT #61	TBD	730	N/A	May-27	Aug-28	Aug-31	118.00	0.00	105.79	12.21
N/A	DSF0001087196	PROJECT #1	К	451	N/A	Jul-27	Oct-28	Jun-31	77.01	0.00	69.17	7.84
N/A	DSF0001087184	PROJECT #2	К	451	N/A	Jul-26	Oct-27	Sep-30	77.01	0.40	73.48	3.13
N/A	DSF0001112263	PROJECT #1	К	451	N/A	Jun-26	Sep-27	Aug-30	77.00	0.00	70.20	6.80
N/A	DSF0001087182	PROJECT #1 HS	K	571	N/A	Jul-27	Oct-28	Sep-31	77.21	0.53	68.95	7.73
N/A	DSF0001112261	PROJECT #1	М	451	N/A	Jan-26	Apr-27	Feb-29	76.00	0.00	76.00	0.00
N/A	DSF0001112264	PROJECT #1	Q	451	N/A	Feb-27	May-28	Jan-31	77.00	0.00	70.20	6.80
N/A	DSF0001112269	PROJECT #1	Q	451	N/A	Aug-26	Nov-27	Jul-30	77.00	0.00	70.42	6.58
N/A	DSF0001112273	PROJECT #1	Q	451	N/A	Aug-25	Nov-26	Apr-29	76.00	0.00	76.00	0.00
N/A	DSF0001112274	PROJECT #1	Q	451	N/A	Oct-25	Jan-27	Mar-30	77.00	0.00	71.55	5.45
N/A	DSF0001112275	PROJECT #1	Q	571	N/A	Dec-25	Mar-27	Apr-30	96.00	0.00	89.18	6.82
N/A	DSF0001112276	PROJECT #2	Q	571	N/A	Sep-25	Dec-26	Mar-30	96.00	0.00	89.18	6.82
N/A	DSF0001112278	PROJECT #1	R	451	N/A	May-26	Aug-27	Sep-30	77.00	0.00	70.20	6.80
N/A	DSF0000961149	PROJECT #2	R	451	N/A	Jan-26	Mar-27	May-30	77.03	11.69	60.63	4.71
N/A	DSF0001087192	PROJECT #1	Х	451	N/A	Mar-27	Jun-28	Jun-31	77.01	0.47	70.63	5.91
N/A	DSF0001112262	PROJECT #1	Х	451	N/A	Mar-26	Jul-26	Apr-29	76.74	0.96	75.78	0.00

* School with existing site identified. Total Estimated Cost includes site acquisition costs when applicable.

New York City School Construction Authority New York City Department of Education FY 2025 - FY 2029 Capacity Program Site Location

CITY COUNCIL DISTRICT	SCHOOL	BOROUGH	LOCATION
1	P.S. @ 2 HUDSON SQUARE	М	2 HUDSON SQUARE
3	P.S./I.S. @ WESTERN RAILYARDS	М	WEST 30 STREET AND 11 AVENUE
11	P.S. @ 6389-6393 BROADWAY	Х	6389-6393 BROADWAY
13	I.S. 101	Х	2750 LAFAYETTE AVENUE
20	P.S. @ 137-23 45 AVENUE	Q	137-23 45 AVENUE
23	P.S. 188 ADDITION	Q	218-12 HARTLAND AVENUE
25	ELMHURST EDUCATIONAL CAMPUS	Q	45-10 94TH STREET
26	P.S. @ 23-10 43 AVENUE	Q	23-10 43 AVENUE
26	I.S. @ 44-59 45 AVENUE	Q	44-59 45 AVENUE
29	FOREST HILLS HS ANNEX	Q	67-01 110 STREET
29	P.S. @ 120-08 JAMAICA AVENUE	Q	120-08 JAMAICA AVENUE
31	FAR ROCKAWAY HS	Q	8-21 BAY 25 STREET
31	P.S.@ 1 BEACH 39 STREET	Q	1 BEACH 39 STREET
35	MEDGAR EVERS COLLEGE PREP SCHOOL ANNEX	K	275 CROWN STREET
38	I.S. @ 46 VERONA STREET	K	46 VERONA STREET
47	P.S. @ 8802 5 AVENUE	K	8802 5 AVENUE
47	H.S. @ 425-447 OVINGTON AVENUE	К	425-447 OVINGTON AVENUE
49	P.S. 19 ADDITION	R	780 POST AVENUE
50	I.S./H.S. @ 45 CLEVELAND PLACE	R	45 CLEVELAND PLACE
50	P.S./I.S. @ 27 LANDIS AVENUE	R	27 LANDIS AVENUE

New York City School Construction Authority New York City Department of Education FY 2020 - FY 2024 Capacity Program Projects In Process

CITY COUNCIL DISTRICT	SCHOOL	BOROUGH	ADDRESS	NUMBER OF SEATS
13	P.S. 105 ADDITION	Х	725 BRADY AVENUE	344
23	P.S. 26 ADDITION	Q	195-02 69 AVENUE	399
24	PS 182 ANNEX	Q	88-13 PARSONS BOULEVARD	100
26	H.S. @ 53-16 NORTHERN BOULEVARD	Q	53-16 NORTHERN BOULEVARD	3,066
28	P.S. 160 ADDITION	Q	109-59 INWOOD STREET	354
28	P.S. @ 101-11 104 STREET	Q	101-11 104 STREET	229
44	EDUCATIONAL CAMPUS @ 2202 60 STREET	K	2202 60 STREET	640
50	P.S. @ 4074 VICTORY BLVD	R	4074 VICTORY BLVD	547
51	P.S. 5 ADDITION	R	348 DEISIUS STREET	290
			TOTAL SEATS OPENING SEPTEMBER 2025	5,969
1	NEW YORK HARBOR SCHOOL ANNEX	М	555 SHORT AVENUE	275
19	P.S. @ 23-50 WATERS EDGE DRIVE	Q	23-50 WATERS EDGE DRIVE	547
23	P.S. 95 ADDITION	Q	179-01 90 AVENUE	229
24	H.S. @ 165-15 88 AVENUE	Q	165-15 88 AVENUE	876
24	J.H.S. 216 ADDITION	Q	64-20 175 STREET	463
27	P.S. 116 ADDITION	Q	107-25 WREN PLACE	325
30	P.S. @ 46-10 70 STREET	Q	46-10 70 STREET	451
39	EDUCATIONAL CAMPUS @ 500 19 STREET	K	500 19 STREET	96
39	I.S. @ 4002 FORT HAMILTON PARKWAY	K	4002 FORT HAMILTON PARKWAY	487
47	JOHN DEWEY ANNEX	K	106 AVENUE X	553
48	P.S. 206 ADDITION	K	2200 GRAVESEND NECK ROAD	517
			TOTAL SEATS OPENING SEPTEMBER 2026	4,819
1	HARBOR HIGH SCHOOL ATHLETIC COMPLEX	М	1 DIVISION ROAD	170
19	H.S. @ 13-20 124 STREET	Q	13-20 124 STREET	599
24	JOHN BOWNE HS ANNEX	Q	146-50 REEVES AVENUE	630

New York City School Construction Authority New York City Department of Education FY 2020 - FY 2024 Capacity Program Projects In Process

CITY COUNCIL DISTRICT		BOROUGH	ADDRESS	NUMBER OF SEATS
26	P.S. @ PARCEL C	Q	1-50 54 AVENUE	547
38	I.S. @ 6315 14 AVENUE	К	6315 14 AVENUE	461
49	P.S. 13 ANNEX	R	1 VIRGINIA AVENUE	283
			TOTAL SEATS OPENING SEPTEMBER 2027	2,690
11	P.S. @ 3850 REVIEW PLACE	Х	3850 REVIEW PLACE	696
			TOTAL SEATS OPENING SEPTEMBER 2028	696

	City Council District	Project #	School	Boro	Forecast Capacity	Design Start	Constr Start	Actual / Est. Compl	Total Est. Cost	Previous Appropriations	Funding Req'd FY 25-29	Needed to Complete
* L	_ 38	DSF0000866170	PRE-K CENTER @ 412 63 STREET	К	90	Nov-16	Dec-24	Sep-26	10.06	1.53	8.53	0.00

* School with existing site identified. Total Estimated Cost includes site acquisition costs when applicable.

New York City School Construction Authority New York City Department of Education FY 2025 - 2029 Pre-Kindergarten Initiative Projects Site Location

CITY COUNCIL DISTRICT	SCHOOL	BOROUGH	LOCATION
38	PRE-K CENTER @ 412 63 STREET	К	412 63 STREET

	City							Actual/			Funding	
C	Council			Boro	Forecast	Design	Constr.	Est.	Total Est.	Previous	Req'd	Needed To
District P		Project #	School	Bolo	Capacity		Start Comp		Cost	Appropriations FY 25-29 Co		Complete
*	31	DSF0001112257	P.S. 106	Q	Replacement	Mar-25	Jul-26	Apr-29	22.46	0.00	22.46	0.00

* School with existing site identified. Total Estimated Cost includes site acquisition costs when applicable.

L Proposed Leased Facility

New York City School Construction Authority New York City Department of Education FY 2025 – FY 2029 Facility Replacement Program Site Location

CITY COUNCIL DISTRICT	SCHOOL	BOROUGH	LOCATION
31	P.S. 106	Q	1 BEACH 39 STREET

New York City School Construction Authority New York City Department of Education Proposed Five-Year Capital Plan Amendment Fiscal Years 2025 - 2029 Innovative, Diverse, Equitable, Accessible Spaces

City Council District	Building ID	School Name	Borough	Project Description	Actual/Est. Completion
41	K284	P.S. 284	Brooklyn	PATH OF TRAVEL SWIMMING POOL	04/01/2027
41	K284	P.S. 284	Brooklyn	SWIMMING POOL	04/01/2027

City Council		Building				FY - Construction	
District	Borough	ID	Org ID	School Project #	Description	Start	Total
1	Manhattan	M001		P.S. 1			
					Other		
			M001	DSF0001087462	IP Surveillance Camera Installation	2025	462,103
						P.S. 1 Total:	\$462,103
1	Manhattan	M002		P.S. 2			
					Other		
			M002	DSF0001087463	IP Surveillance Camera Installation	2025	288,915
						P.S. 2 Total:	\$288,915
1	Manhattan	M020		P.S. 20			
					Other		
			M020	DSF0001087468	IP Surveillance Camera Installation	2025	327,078
						P.S. 20 Total:	\$327,078
1	Manhattan	M056		J.H.S. 56			
				DSF0000992308	State of Good Repair - Building Upgrade - Low-Voltage Electrical System Fire Alarm System	2025	3,585,243
						J.H.S. 56 Total:	\$3,585,243
1	Manhattan	M089		P.S./I.S. 89			
			M089	DSF0001113458	State of Good Repair - System Replacements - Cafeteria / Multipurpose Room Upgrade	2025	666,666
						P.S./I.S. 89 Total:	\$666,666

City Council District	Borough	Building ID	Org ID	School	Project #	Description	FY - Construction Start	Total
1	Manhattan	M110		P.S. 110				
				DSI	F0001018326	State of Good Repair - Building Upgrade - Flood Elimination	2026	716,434
						Drain/Waste/Vent and Storm System:Sump Pump		
						Interior:Structural:Foundation Walls		
						Interior:Structural:Vaults-Bunkers		
				DSI	F0001085128	State of Good Repair - System Replacements - Exterior Masonry	2026	5,514,364
				DSI	F0001124504	State of Good Repair - System Replacements - Heating Plant Upgrade	2026	92,104
				DSI	F0001018329	State of Good Repair - System Replacements - Parapets Exterior:Parapets	2026	854,735
				DSI	F0001018328	State of Good Repair - System Replacements - Roofs Exterior:Roof:Roofing Exterior:Roof:Specialties	2026	1,918,324
						Other		
			M110	DSI	F0001087477	IP Surveillance Camera Installation	2026	375,000
							P.S. 110 Total:	\$9,470,961
1	Manhattan	M130		P.S. 130				
				DSI	F0001097009	State of Good Repair - System Replacements - Roofs Exterior:Plaza Deck Exterior:Roof:Roofing	2026	243,632
						Other		
			M130	DSI	F0001087480	IP Surveillance Camera Installation	2025	403,341

City Council District	Borough	Building ID	Org ID	School Project #	Description	FY - Construction Start	Total
						P.S. 130 Total:	\$646,973
1	Manhattan	M134		P.S. 134			
					Other		
			M134	DSF0001087482	IP Surveillance Camera Installation	2026	425,000
						P.S. 134 Total:	\$425,000
1	Manhattan	M137		P.S. 137			
				DSF0001111637	State of Good Repair - System Replacements - Cafeteria / Multipurpose Room Upgrade	2026	666,666
						P.S. 137 Total:	\$666,666
1	Manhattan	M140		P.S. 140			
			M140	DSF0001111633	State of Good Repair - System Replacements - Cafeteria / Multipurpose Room Upgrade	2026	633,333
						P.S. 140 Total:	\$633,333
1	Manhattan	M234		P.S. 234			
					Other		
			M234	DSF0001087488	IP Surveillance Camera Installation	2025	271,576
						P.S. 234 Total:	\$271,576
1	Manhattan	M282		BROADWAY EDUCATION	CAMPUS		
				DSF0001111743	State of Good Repair - System Replacements - Cafeteria / Multipurpose Room Upgrade	2026	666,666
					BROADWAY EDUCATI	ON CAMPUS Total:	\$666,666
1	Manhattan	M446		UNIVERSITY NEIGHBORH	OOD		

City Council District	Borough	Building ID	Org ID	School Project #	Description	FY - Construction Start	Total
				DSF0001111634	State of Good Repair - System Replacements - Cafeteria / Multipurpose Room Upgrade	2026	666,666
					UNIVERSITY N	EIGHBORHOOD Total:	\$666,666
1	Manhattan	M477		STUYVESANT HS (NEW)			
				DSF0001111640	State of Good Repair - System Replacements - Cafeteria / Multipurpose Room Upgrade	2025	666,666
					STUYVE	SANT HS (NEW) Total:	\$666,666
1	Manhattan	M520		MURRY BERGTRAUM HS	(ECF)		
				DSF0001112307	State of Good Repair - System Replacements - Heating Plant Upgrade Air Conditioning Split System	2025	786,079
					MURRY BERGT	RAUM HS (ECF) Total:	\$786,079
1	Manhattan	M824		MILLENNIUM HS			
				DSF0001111735	State of Good Repair - System Replacements - Cafeteria / Multipurpose Room Upgrade	2026	666,666
						MILLENNIUM HS Total:	\$666,666
1	Manhattan	M871		HARBOR HIGH BOATHO	JSE		
			M551	DSF0000888621	State of Good Repair - Building Upgrade - Reinforcing Cinder Concrete Slabs	2025	3,112,612
					INTERIOR:STRUCTURAL:FLOOR STRUCTURE		
					HARBOR HIGH	BOATHOUSE Total:	\$3,112,612
1	Manhattan	M877		NEW YORK HARBOR SCI	HOOL		
			M551	DSF0001111742	State of Good Repair - System Replacements - Cafeteria / Multipurpose Room Upgrade	2026	666,666

							FY -
City Council		Building					Construction
District	Borough	ID	Org ID	School	Project #	Description	Start Total

NEW YORK HARBOR SCHOOL Total: \$666,666

City Council District	Borough	Building ID	Org ID	School Project #	Description	FY - Construction Start	Total
2	Manhattan	M047		J.H.S. 47 (SCH FOR THE D	EAF)		
			M721	DSF0001111635	State of Good Repair - System Replacements - Cafeteria / Multipurpose Room Upgrade	2026	666,666
					J.H.S. 47 (SCH FO	R THE DEAF) Total:	\$666,666
2	Manhattan	M060		J.H.S. 60			
				DSF0001017824	State of Good Repair - Building Upgrade - Low-Voltage Electrical System	2026	1,504,900
					Fire Alarm System		
				DSF0001083923	State of Good Repair - System Replacements - Ventilation	2025	4,866,433
						J.H.S. 60 Total:	\$6,371,333
2	Manhattan	M104		I.S. 104			
			M104	DSF0001111655	State of Good Repair - System Replacements - Cafeteria / Multipurpose Room Upgrade	2026	633,333
						I.S. 104 Total:	\$633,333
2	Manhattan	M460		WASHINGTON IRVING HS			
			M533	DSF0001113870	Educational Enhancements - Educational Enhancements - Career-Connected Learning Infrastructure	2025	1,081,500
					Room Conversions / Partitioning		
			M533	DSF0001113874	Educational Enhancements - Educational Enhancements - Career-Connected Learning Infrastructure	2025	50,000
					Room Conversions / Partitioning		
					WASHINGTON	I IRVING HS Total:	\$1,131,500
2	Manhattan	M660		SCHL OF THE FUTURE (OI	LD BACON)		

City Council District	Borough	Building ID	Org ID	School Proj	ject #	Description	FY - Construction Start	Total
				DSF000094	15735	State of Good Repair - Building Upgrade - Flood Elimination DRAIN/WASTE/VENT AND STORM SYSTEM: Sump Pump INTERIOR:STRUCTURAL:FOUNDATION WALLS	2026	1,130,521
				DSF000094	15740	State of Good Repair - System Replacements - Exterior Masonry EXTERIOR:CHIMNEY	2026	1,735,487
				DSF000094	15739	State of Good Repair - System Replacements - Windows EXTERIOR:WINDOWS	2026	1,123,343
						SCHL OF THE FUTURE (O	LD BACON) Total:	\$3,989,351
2	Manhattan	M905		BALLET TECH/PUB	. SCL FC	DR DANCE		
				DSF000111	1747	<i>Other</i> IP Surveillance Camera Installation	2026	325,000
						BALLET TECH/PUB. SCI	FOR DANCE Total:	\$325,000

City Council District	Borough	Building ID	Org ID	School	Project #	Description	FY - Construction Start	Total
3	Manhattan	M017		I.S. 17				
0	Marmattan	WOT7		1.0. 17		0 //		
			M408	D	SF0001087467	<i>Other</i> IP Surveillance Camera Installation	2025	389,587
							I.S. 17 Total:	\$389,587
3	Manhattan	M041		P.S. 41				···/·
						Other		
			M041	D	SF0001087470	IP Surveillance Camera Installation	2025	340,884
							P.S. 41 Total:	\$340,884
3	Manhattan	M070		I.S. 70				
				D	SF0001111638	State of Good Repair - System Replacements - Cafeteria / Multipurpose Room Upgrade	2025	666,666
							I.S. 70 Total:	\$666,666
3	Manhattan	M440		BAYARD	RUSTIN EDUCAT	IONAL COMPLEX		
			M313	D	9SF0000821943	State of Good Repair - Rehabilitation of Physical Education Facilities - Swimming Pools INTERIOR:POOLS	2025	23,245,869
						BAYARD RUSTIN EDUCATIONAL CO	MPLEX Total:	\$23,245,869
3	Manhattan	M535		PARK WE	EST HS (ECF)			
				D	SF0001111639	State of Good Repair - System Replacements - Cafeteria / Multipurpose Room Upgrade	2025	666,666
						PARK WES	T HS (ECF) Total:	\$666,666
3	Manhattan	M625		HS OF GF	RAPHIC COMMUN	ICATION ARTS		

City Council District	Borough	Building ID	Org ID	School	Project #	Description	FY - Construction Start	Total
			M393		DSF0001113863	Educational Enhancements - Educational Enhancements - Room Conversions / Partitioning	2026	1,158,750
			M393	l	DSF0001113864	Educational Enhancements - Educational Enhancements - Room Conversions / Partitioning Accessibility	2026	50,000
						HS OF GRAPHIC COMMUNICATION	ARTS Total:	\$1,208,750
3	Manhattan	M641		CITY AS	SCHOOL (OLD 95)			
				l	DSF0001098542	State of Good Repair - System Replacements - Heating Plant Upgrade	2025	152,500
						Gas Service: Gas Distribution Piping		
						Gas Service: Gas Meter Room Exhaust Fan		
						Gas Service: Gas Meter Room Vent		
						Gas Service: Gas Pressure Booster		
						Heating Plant:Boiler Auxiliaries		
						Heating Plant:Boiler System		
						Heating Plant:Fuel System		
						Heating:Heating Coil in Ductwork		
						CITY AS SCHOOL (OLD 95) Total:	\$152,500
3	Manhattan	M777		FIT				
			M000	:	SCA0000072956	State of Good Repair - Building Upgrade - Climate Control	2025	67,081
							FIT Total	: \$67,081
3	Manhattan	M873		MANHA	TTAN VILLAGE ACA	DEMY		
			M439	I	DSF0001113456	State of Good Repair - System Replacements - Cafeteria / Multipurpose Room Upgrade	2026	666,666

							FY -
City Council		Building					Construction
District	Borough	ID	Org ID	School	Project #	Description	Start Tota

MANHATTAN VILLAGE ACADEMY Total: \$666,666

City Council District	Borough	Building ID	Org ID	School	Project #	Description	FY - Construction Start	Total
4	Manhattan	M169		P.S. 169 (EC	CF)			
			M169	DS	F0001097484	State of Good Repair - System Replacements - Toilets - Students	2025	200,000
							P.S. 169 (ECF) Total:	\$200.000

P.S. 169 (ECF) Iotal: \$200,000

City Council District	Borough	Building ID	Org ID	School Project #	Description	FY - Construction Start	Total
5	Manhattan	M066		RICHARD R GREEN HS OF	TEACHING		
-				DSF0001096326	State of Good Repair - Building Upgrade - Flood Elimination	2026	670,607
					Drain/Waste/Vent and Storm System:Sump Pump Interior:Structural:Foundation Walls		
				DSF0001112401	State of Good Repair - System Replacements - Exterior Masonry	2026	2,378,097
				DSF0001068625	State of Good Repair - System Replacements - Parapets Exterior:Parapets	2026	2,534,671
					RICHARD R GREEN HS O	F TEACHING Total:	\$5,583,375
5	Manhattan	M114		EAST SIDE MIDDLE SCHOO	DL		
			M114	DSF0001111741	State of Good Repair - System Replacements - Cafeteria / Multipurpose Room Upgrade	2026	666,666
					EAST SIDE MID	DLE SCHOOL Total:	\$666,666
5	Manhattan	M158		P.S. 158			
			M158	DSF0001111656	State of Good Repair - System Replacements - Cafeteria / Multipurpose Room Upgrade	2026	666,666
						P.S. 158 Total:	\$666,666
5	Manhattan	M271		P.S./I.S. 217			
				DSF0001111698	State of Good Repair - System Replacements - Kitchen Areas	2026	825,000
						P.S./I.S. 217 Total:	\$825,000
5	Manhattan	M855		ELEANOR ROOSEVELT HS			

City Council		Building					FY - Construction	
District	Borough	ID	Org ID	School	Project #	Description	Start	Total
					DSF0001098802	State of Good Repair - Building Upgrade - Elevators and Escalators	2025	882,948
			M416		DSF0001113457	State of Good Repair - System Replacements - Cafeteria / Multipurpose Room Upgrade	2025	666,666
			M416		DSF0001113910	System Expansion - New Construction-Additional Capacity - Capacity - Interior Modernization	2026	50,000
						Accessibility		.

ELEANOR ROOSEVELT HS Total: \$1,599,614

City Council District	Borough	Building ID	Org ID	School	Project #	Description	FY - Construction Start	Total
6	Manhattan	M075		P.S. 75				
					DSF0001096372	State of Good Repair - Building Upgrade - Flood Elimination	2025	468,601
						Interior:Structural:Foundation Walls		
					DSF0001096375	State of Good Repair - System Replacements - Exterior Masonry	2025	6,812,910
						Exterior:Areaway		
						Exterior:Chimney		
						Exterior:Exterior Walls		
					DSF0001111904	State of Good Repair - System Replacements - Parapets	2025	3,576,650
					DSF0001068672	State of Good Repair - System Replacements - Roofs Exterior:Roof:Roofing	2025	5,169,012
						Exterior:Roof:Specialties		
					DSF0001085313	State of Good Repair - System Replacements - Windows Exterior:Windows	2025	1,168,374
							P.S. 75 Total:	\$17,195,547
6	Manhattan	M087		P.S. 87				
						Other		
			M087		DSF0001087474	IP Surveillance Camera Installation	2026	425,000
							P.S. 87 Tota	: \$425,000
6	Manhattan	M191		P.S. 191				
					DSF0001111845	State of Good Repair - System Replacements - Gymnasium Upgrade	2025	960,453

City Council		Building				FY - Construction	
District	Borough	ID	Org ID	School Project #	Description	Start	Total
					Other		
			M452	DSF0001087486	IP Surveillance Camera Installation	2026	400,000
						P.S. 191 Total:	\$1,360,453
6	Manhattan	M485		FIORELLO LAGUARDIA HS			
				DSF0001085138	State of Good Repair - Building Upgrade - Interior Spaces	2025	4,050,234
					FIORELLO LAG	UARDIA HS Total:	\$4,050,234
6	Manhattan	M490		MARTIN LUTHER KING, JR.	HS		
				DSF0001070582	State of Good Repair - Rehabilitation of Physical Education Facilities - Swimming Pools	2025	6,374,186
					Fixtures:Student:Locker Room Shower Interior:Pools		
					Swimming Pool		
			M492	DSF0001098291	State of Good Repair - System Replacements - Toilets - Students	2026	200,000
					MARTIN LUTHER K	ING, JR. HS Total:	\$6,574,186
6	Manhattan	M834		HS FOR ENVIRONMENTAL	STUDIES		
				DSF0001111642	State of Good Repair - System Replacements - Cafeteria / Multipurpose Room Upgrade	2026	666,666
					HS FOR ENVIRONMEN	TAL STUDIES Total:	\$666,666
6	Manhattan	M837		WEST END SECONDARY SO	CHOOL		
			M291	DSF0001113459	State of Good Repair - System Replacements - Cafeteria / Multipurpose Room Upgrade	2026	666,666
					WEST END SECOND	ARY SCHOOL Total:	\$666,666

City Council District	Borough	Building ID	Org ID	School	Project #	Description	FY - Construction Start	Total
6	Manhattan	M932		SPECIAL M	USIC SCHOOL			
				DSF	-0001111748	<i>Other</i> IP Surveillance Camera Installation	2026	300,000
							SPECIAL MUSIC SCHOOL Total:	\$300,000

City Council District	Borough	Building ID	Org ID	School Project #	Description	FY - Construction Start	Total
7	Manhattan	M036		P.S. 36			
-					Other		
				DSF0001087469	IP Surveillance Camera Installation	2026	400,000
						2020	400,000
						P.S. 36 Total:	\$400,000
7	Manhattan	M093		P.S./I.S. 210			
				DSF0000957415	State of Good Repair - System Replacements - Roofs EXTERIOR:PLAZA DECK	2026	2,941,792
					EXTERIOR:ROOF:Roofing		
						P.S./I.S. 210 Total:	\$2,941,792
7	Manhattan	M118		I.S. 118			.,,,
				DSF0000890586	State of Good Repair - System Replacements - Domestic Piping	2025	1,749,52 ⁻
					DOMESTIC WATER SYSTEM		
						I.S. 118 Total:	\$1,749,521
7	Manhattan	M125		P.S. 125			
			M362	DSF0001112045	Educational Enhancements - Educational Enhancements - Room Conversions / Partitioning	2025	1,377,087
			M362	DSF0001112046	Educational Enhancements - Educational Enhancements - Room Conversions / Partitioning Accessibility	2025	241,966
					Other		
			M362	DSF0001087479	IP Surveillance Camera Installation	2025	457,156
						P.S. 125 Total:	\$2,076,209

City Council District	Borough	Building ID	Org ID	School	Project #	Description	FY - Construction Start	n Total
7	Manhattan	M145		P.S. 145				
				DSF	0001097226	State of Good Repair - System Replacements - Exterior Masonry	2026	4,585,933
						Exterior:Areaway		
						Exterior: Awnings and Canopies		
						Exterior:Chimney		
						Exterior:Exterior Soffits		
						Exterior:Exterior Walls		
				DSF	0001097225	State of Good Repair - System Replacements - Parapets	2026	4,302,039
						Exterior:Coping		
						Exterior:Parapets		
				DSF	0001069524	State of Good Repair - System Replacements - Roofs	2026	5,658,819
						Exterior:Plaza Deck		
						Exterior:Roof:Roofing		
						Exterior:Roof:Specialties		
							P.S. 145 Total:	\$14,546,791
7	Manhattan	M153		P.S. 153				
						Other		
			M153	DSF	0001087484	IP Surveillance Camera Installation	2026	475,000
							P.S. 153 Tota	I: \$475,000
7	Manhattan	M192		P.S. 192				
				DSF	0001113848	State of Good Repair - Rehabilitation of Physical Education Facilities - Playground Redevelopment Accessibility	2025	50,000

							FY -	
City Council		Building					Construction	
District	Borough	١D	Org ID	School	Project #	Description	Start	Total

P.S. 192 Total: \$50,000

City Council District	Borough	Building ID	Org ID	School	Project #	Description	FY - Construction Start	Total
					,			
8	Manhattan	M007		P.S. 7				
			M007		DSF0001113460	State of Good Repair - System Replacements - Cafeteria / Multipurpose Room Upgrade	2026	633,330
					DSF0001095677	State of Good Repair - System Replacements - Exterior Masonry	2026	929,149
						Exterior:Areaway		
						Exterior:Exterior Soffits		
						Exterior:Exterior Walls		
					DSF0001067975	State of Good Repair - System Replacements - Roofs Exterior:Roof:Roofing	2026	6,806,777
						Exterior:Roof:Specialties		
							P.S. 7 Total:	\$8,369,256
8	Manhattan	M030		P.S. 30				
					DSF0001083892	State of Good Repair - System Replacements - Electrification	2026	19,783,898
					DSF0001111794	State of Good Repair - System Replacements - Electrification	2026	3,393,562
						Electrical Systems		
							P.S. 30 Total:	\$23,177,460
8	Manhattan	M045		I.S. 45				
					DSF0001096076	State of Good Repair - Building Upgrade - Flood Elimination	2025	7,257,187
						Drain/Waste/Vent and Storm System:Sump Pump		
						Interior:Structural:Foundation Walls		
						Interior:Structural:Vaults-Bunkers		

City Council District	Borough	Building ID	Org ID	School	Project #	Description	FY - Construction Start	Total
			M037		DSF0001096078	State of Good Repair - Rehabilitation of Physical Education Facilities - Swimming Pools	2025	916,381
					DSF0001096081	State of Good Repair - System Replacements - Exterior Masonry	2025	2,449,482
						Exterior:Chimney		
						Exterior:Exterior Walls		
					DSF0001096080	State of Good Repair - System Replacements - Parapets Exterior:Parapets	2025	5,036,349
					DSF0001083716	State of Good Repair - System Replacements - Paved Area - Concrete	2025	1,425,355
					DSF0001068381	State of Good Repair - System Replacements - Roofs Exterior:Plaza Deck	2025	6,591,316
						Exterior:Roof:Roofing		
						Exterior:Roof:Specialties		
							I.S. 45 Total:	\$23,676,070
8	Manhattan	M072		P.S. 72				
					DSF0001111826	State of Good Repair - System Replacements - Exterior Masonry	2026	2,139,370
					DSF0001085177	State of Good Repair - System Replacements - Roofs	2026	2,375,595
							P.S. 72 Total:	\$4,514,965
8	Manhattan	M083		P.S. 83				
						Other		
			M083		DSF0001087473	IP Surveillance Camera Installation	2025	279,309
							P.S. 83 Tota	I: \$279,309

City Council District	Borough	Building ID	Org ID	School	Project #	Description	FY - Construction Start	Total
8	Manhattan	M099		I.S. 99				
				D	SF0001096650	State of Good Repair - System Replacements - Windows Exterior:Windows	2026	10,047,507
							I.S. 99 Total:	\$10,047,507
8	Manhattan	M102		P.S. 102				
						Other		
			M102	D	SF0001087476	IP Surveillance Camera Installation	2026	400,000
							P.S. 102 Tota	I: \$400,000
8	Manhattan	M108		P.S. 108				
			M108	D	SF0001096743	State of Good Repair - System Replacements - Toilets - Students	2026	974,822
							P.S. 108 Tota	I: \$974,822
8	Manhattan	M121		P.S. 38 (O	LD M121)			
				D	SF0001111815	State of Good Repair - Building Upgrade - Flood Elimination	2026	839,142
				D	SF0001069183	State of Good Repair - System Replacements - Exterior Masonry Exterior:Areaway	2026	2,797,958
						Exterior:Exterior Walls		
				D	SF0001111816	State of Good Repair - System Replacements - Parapets	2026	386,781
				D	SF0001069181	State of Good Repair - System Replacements - Roofs Exterior:Roof:Roofing Exterior:Roof:Specialties	2026	2,840,807

City Council District	Borough	Building ID	Org ID	School Project #	Description	FY - Construction Start	Total
			- 5	DSF0001111645	State of Good Repair - System Replacements - Toilets - Students	2025	200,000
					Other		
			M038	DSF0001087478	IP Surveillance Camera Installation	2026	400,000
					P.S. 3	B (OLD M121) Total:	\$7,464,688
8	Manhattan	M146		P.S. 146			
				DSF0001083887	State of Good Repair - Building Upgrade - Flood Elimination	2026	2,853,771
				DSF0001018823	State of Good Repair - System Replacements - Exterior Masonry	2026	13,249,626
					Exterior:Chimney Exterior:Exterior Walls		
				DSF0001018822	State of Good Repair - System Replacements - Roofs Exterior:Plaza Deck	2026	11,530,856
					Exterior:Roof:Roofing Exterior:Roof:Specialties		
			M146	DSF0001097245	State of Good Repair - System Replacements - Toilets - Students	2025	200,000
						P.S. 146 Total:	\$27,834,253
8	Manhattan	M645		OLD MANHATTAN VOC/TE	CH HS		
				DSF0001113455	State of Good Repair - System Replacements - Cafeteria / Multipurpose Room Upgrade	2026	666,666
					OLD MANHATTAN	VOC/TECH HS Tota	I: \$666,666
8	Manhattan	M646		SCL COOP TECH ED (MNH	I VOC HS)		

City Council District	Borough	Building ID	Org ID	School	Project #	Description	FY - Construction Start	Total
			M310		DSF0001098580	State of Good Repair - System Replacements - Exterior Masonry	2026	3,706,536
					DSF0001098579	State of Good Repair - System Replacements - Parapets Exterior:Coping	2026	1,472,077
						Exterior:Parapets		
						SCL COOP TECH ED (MNH	I VOC HS) Total:	\$5,178,613
8	Manhattan	M895		YOUNG	G WOMEN'S LEADER	RSHIP HS		
						Other		
					DSF0001085097	IP Surveillance Camera Installation	2025	402,432
						YOUNG WOMEN'S LEAD	ERSHIP HS Total:	\$402,432
8	Bronx	X005		P.S. 5				
			X005		DSF0001112038	Educational Enhancements - Educational Enhancements - Room Conversions / Partitioning	2025	799,979
			X005		DSF0001112042	Educational Enhancements - Educational Enhancements - Room Conversions / Partitioning Accessibility	2025	97,455
							P.S. 5 Total:	\$897,434
8	Bronx	X018		P.S. 18				
						Other		
			X018		DSF0001087554	IP Surveillance Camera Installation	2026	400,000
							P.S. 18 Total:	\$400,000
8	Bronx	X030		P.S. 30				
						Other		

City Council District	Borough	Building ID	Org ID	School Project #	Description	FY - Construction Start	Total
			X030	DSF0001087555	IP Surveillance Camera Installation	2026	425,000
						P.S. 30 Total:	\$425,000
8	Bronx	X040		P.S. 220			
					Other		
			X179	DSF0001087557	IP Surveillance Camera Installation	2026	425,000
						P.S. 220 Total:	\$425,000
8	Bronx	X049		P.S. 49			
					Other		
			X049	DSF0001087560	IP Surveillance Camera Installation	2026	450,000
						P.S. 49 Total:	\$450,000
8	Bronx	X139		J.H.S. 222			
			X224	DSF0001034693	System Expansion - New Physical Education Facilities - Playgrounds	2025	2,590,875
						J.H.S. 222 Total:	\$2,590,875
8	Bronx	X149		J.H.S. 149			
			X223	DSF0001112170	Educational Enhancements - Educational Enhancements - Room Conversions / Partitioning	2026	1,623,780
				DSF0001112173	Educational Enhancements - Educational Enhancements - Room Conversions / Partitioning	2026	202,099
					Accessibility		
						J.H.S. 149 Total:	\$1,825,879
8	Bronx	X155		P.S. 754 (OLD IS155)			

City Council		Building					FY - Construction	
District	Borough	ID	Org ID	School	Project #	Description	Start	Total
				DS	F0001111761	State of Good Repair - System Replacements - Exterior Masonry	2025	4,257,427
				DS	F0001111762	State of Good Repair - System Replacements - Parapets	2025	4,886,233
				DS	SF0001081649	State of Good Repair - System Replacements - Roofs Exterior:Roof:Roofing Exterior:Roof:Specialties	2025	8,633,055
						P.S. 754 (OLD IS155) Total:	\$17,776,715
8	Bronx	X183		J.H.S. 203				
			X551	DS	SF0001113850	Educational Enhancements - Educational Enhancements - Room Conversions / Partitioning	2026	965,625
			X551	DS	SF0001113852	Educational Enhancements - Educational Enhancements - Room Conversions / Partitioning Accessibility	2026	50,000
							J.H.S. 203 Total:	\$1,015,625

City Council District	Borough	Building ID	Org ID	School	Project #	Description	FY - Construction Start	Total
9	Manhattan	M010		I.S. 10 (TANDEM M200)			
					DSF0001068034	State of Good Repair - System Replacements - Exterior Masonry	2026	5,573,494
						Exterior:Chimney		
						Exterior:Exterior Soffits		
					D050004000000	Exterior:Exterior Walls		
					DSF0001068033	State of Good Repair - System Replacements - Roofs Exterior:Plaza Deck	2026	20,350,449
						Exterior:Roof:Roofing		
						Exterior:Roof:Specialties		
						I.S. 10 (TAN	DEM M200) Total:	\$25,923,943
9	Manhattan	M081		MID MA	N ADULT LRNG CT	R (81)		
						Other		
			M951		DSF0001087472	IP Surveillance Camera Installation	2026	425,000
						MID MAN ADULT L	RNG CTR (81) Total	l: \$425,000
9	Manhattan	M088		I.S. 88				
					DSF0001111767	State of Good Repair - System Replacements - Exterior Masonry	2026	1,661,230
					DSF0001068784	State of Good Repair - System Replacements - Roofs Exterior:Plaza Deck	2026	7,568,182
						Exterior:Roof:Roofing		
						-	I.S. 88 Total:	\$9,229,412
9	Manhattan	M092		P.S. 92				

City Council District	Borough	Building ID	Org ID	School Projec	# Description	FY - Construction Start	Total
				DSF00010965	7 State of Good Repair - Building Upgrade - Low-Voltage Electrical System	2026	4,218,060
					Auxiliary Signal/Bell System		
					Fire Alarm System		
					Public Address System		
					Sprinklers, Standpipe, Fire System:Wet Sprinkler Alarm Valve Assembly		
						P.S. 92 Total:	\$4,218,060
9	Manhattan	M123		P.S. 123			
				DSF00010692	00 State of Good Repair - System Replacements - Exterior Masonry	2025	1,455,012
					Exterior:Exterior Walls		
				DSF00010691	9 State of Good Repair - System Replacements - Windows Exterior:Windows	2025	9,118,948
			M123	DSF00010347	1 System Expansion - New Physical Education Facilities - Playgrounds	2026	2,720,419
						P.S. 123 Total:	\$13,294,379
9	Manhattan	M133		P.S. 133			
				DSF00011248	25 State of Good Repair - System Replacements - Domestic Piping	2025	237,372
					Other		
				DSF00010350	IP Surveillance Camera Installation	2025	460,345
						P.S. 133 Total	l: \$697,717
9	Manhattan	M154		P.S. 154			
				DSF00010350	28 State of Good Repair - Building Upgrade - Low-Voltage	2025	1,047,799

City Council District	Borough	Building ID	Org ID	School Project #	Description	FY - Construction Start	Total
District	Borougii		Orgitz		Electrical System Fire Alarm System	Start	Total
			M154	DSF0001087485	<i>Other</i> IP Surveillance Camera Installation	2025	378,962
						P.S. 154 Total:	\$1,426,761
9	Manhattan	M175		P.S. 175			
			M175	DSF0001113721	State of Good Repair - System Replacements - Cafeteria / Multipurpose Room Upgrade	2025	666,666
			M175	DSF0001097546	State of Good Repair - System Replacements - Kitchen Areas	2025	151,000
						P.S. 175 Total:	\$817,666
9	Manhattan	M197		P.S. 197			
					Other		
			M197	DSF0001087487	IP Surveillance Camera Installation	2025	345,533
						P.S. 197 Total:	\$345,533
9	Manhattan	M501		ARTHUR SCHOMBURG HS	i (IS 201)		
				DSF0001083743	State of Good Repair - System Replacements - Electrification	2025	38,433,396
				DSF0001085799	State of Good Repair - System Replacements - Electrification Windows	2025	6,808,563
				DSF0001098318	State of Good Repair - System Replacements - Electrification	2025	3,444,332
					Low-Voltage Electrical System Auxiliary Signal/Bell System		

City Council		Building					FY - Constructior	ı
District	Borough	ID	Org ID	School	Project #	Description	Start	Total
						Public Address System		
				C	SF0001098324	State of Good Repair - System Replacements - Electrification	2025	4,982,266
						Electrical Systems Grounding System		
						Panel Board		
						Switchboard		
						ARTHUR SCHOMBURG	HS (IS 201) Total:	\$53,668,557
9	Manhattan	M540		A. PHILLI	IP RANDOLPH HS			
			M540	C	SF0001098456	State of Good Repair - System Replacements - Kitchen Areas	2025	273,577
						A. PHILLIP	RANDOLPH HS Tota	l: \$273,577

City Council		Building					FY - Construction	
District	Borough	ID	Org ID	School	Project #	Description	Start	Total
10	Manhattan	M004		P.S. 4				
						Other		
			M004		DSF0001087464	IP Surveillance Camera Installation	2026	400,000
							P.S. 4 Total:	\$400,000
10	Manhattan	M005		P.S. 5				
						Other		
			M005		DSF0001087465	IP Surveillance Camera Installation	2025	362,905
							P.S. 5 Total:	\$362,905
10	Manhattan	M008		P.S. 8				
						Other		
			M008		DSF0001087466	IP Surveillance Camera Installation	2026	400,000
							P.S. 8 Total:	\$400,000
10	Manhattan	M028		P.S. 28				
					DSF0001085604	State of Good Repair - Building Upgrade - Low-Voltage Electrical System	2026	1,360,282
					DSF0001083877	State of Good Repair - System Replacements - Exterior Masonry	2026	830,732
							P.S. 28 Total:	\$2,191,014
10	Manhattan	M048		P.S. 48				
			M048		DSF0001087471	<i>Other</i> IP Surveillance Camera Installation	2025	333,926

							FY -	
City Council District	Borough	Building ID	Org ID	School	Project #	Description	Construction Start	Total
							P.S. 48 Total	\$333,926
10	Manhattan	M052		I.S. 52				
					DSF0001111796	State of Good Repair - Building Upgrade - Flood Elimination	2026	3,040,275
					DSF0001068467	State of Good Repair - System Replacements - Exterior Masonry	2026	9,076,197
						Exterior:Exterior Walls		
					DSF0001111797	State of Good Repair - System Replacements - Parapets	2026	6,432,461
					DSF0001068464	State of Good Repair - System Replacements - Roofs Exterior:Roof:Roofing Exterior:Roof:Specialties	2026	837,659
					DSF0001111798	State of Good Repair - System Replacements - Windows	2026	7,162,928
							I.S. 52 Total:	\$26,549,520
10	Manhattan	M098		P.S. 98				
			M098		DSF0001083711	State of Good Repair - Rehabilitation of Physical Education Facilities - Playground Redevelopment	2025	3,104,840
			M098		DSF0001083961	State of Good Repair - Rehabilitation of Physical Education Facilities - Playground Redevelopment Accessibility	2025	297,818
						Other		
			M098		DSF0001087475	IP Surveillance Camera Installation	2025	345,053
							P.S. 98 Total:	\$3,747,711
10	Manhattan	M115		P.S. 11	5			
			M115		DSF0001112043	Educational Enhancements - Educational Enhancements	2025	894,219

						FY -	
City Council District	Borough	Building ID	Org ID	School Project #	Description	Construction Start	Total
	U			· ·	- Room Conversions / Partitioning		
			M115	DSF0001112044	Educational Enhancements - Educational Enhancements - Room Conversions / Partitioning	2025	255,403
				DSF0000944110	Accessibility State of Good Repair - Building Upgrade - Flood Elimination	2026	1,722,106
					DRAIN/WASTE/VENT AND STORM SYSTEM: Sump Pump		
					INTERIOR:STRUCTURAL:FOUNDATION WALLS INTERIOR:STRUCTURAL:VAULTS-BUNKERS		
				DSF0001018389	State of Good Repair - System Replacements - Electrical Systems	2025	1,743,659
					Grounding System Panel Board		
					Switchboard		
				DSF0000944114	State of Good Repair - System Replacements - Exterior Masonry	2026	2,058,495
					EXTERIOR:AREAWAY		
					EXTERIOR:CHIMNEY		
					EXTERIOR: EXTERIOR WALLS		
				DSF0000944112	State of Good Repair - System Replacements - Parapets EXTERIOR:PARAPETS	2026	1,415,332
				DSF0000944113	State of Good Repair - System Replacements - Windows EXTERIOR:WINDOWS	2026	5,416,850
						P.S. 115 Total:	\$13,506,064

10 Manhattan M132 **P.S. 132**

City Council District	Borough	Building ID		School Project #	Description	FY - Construction Start	Total
District	вогоидп	U	Org ID	School Project #	•	Start	Total
			M132	DSF0001087481	<i>Other</i> IP Surveillance Camera Installation	2025	439,845
						P.S. 132 Total:	\$439,845
10	Manhattan	M152		P.S. 152			
			M152	DSF0001083803	State of Good Repair - System Replacements - Kitchen Areas	2025	849,793
						P.S. 152 Total:	\$849,793
10	Manhattan	M164		I.S. 164			
			M328	DSF0001035195	Educational Enhancements - Educational Enhancements - Science Lab Upgrades	2025	1,520,033
				DSF0001083872	Educational Enhancements - Educational Enhancements - Science Lab Upgrades Accessibility	2025	294,794
						I.S. 164 Total:	\$1,814,827
10	Manhattan	M176		P.S./I.S. 176			
				DSF0001125276	State of Good Repair - System Replacements - Roofs Exterior:Roof:Roofing	2026	2,280,658
						P.S./I.S. 176 Total:	\$2,280,658
10	Manhattan	M814		THE COMMUNITY HEALTH	ACADEMY OF THE HEIGHTS		
			M346	DSF0001113461	State of Good Repair - System Replacements - Cafeteria / Multipurpose Room Upgrade	2026	666,666
					THE COMMUNITY HEALTH ACADEMY OF	THE HEIGHTS Total:	\$666,666
10	Manhattan	M876		GREGORIO LUPERON PRE	EP. SCHOOL		

City Council		Building					FY - Construction	
District	Borough	ID	Org ID	School	Project #	Description	Start	Total
			M552	DS	SF0001113462	State of Good Repair - System Replacements - Cafeteria / Multipurpose Room Upgrade	2026	666,666
								* ***

GREGORIO LUPERON PREP. SCHOOL Total: \$666,666

City Council		Building					FY - Construction	
District	Borough	ID	Org ID	School	Project #	Description	Start	Total
11	Bronx	X019		P.S. 19				
			X019	DS	F0001113471	State of Good Repair - System Replacements - Cafeteria / Multipurpose Room Upgrade	2026	666,666
							P.S. 19 Total:	\$666,666
11	Bronx	X020		P.S. 20				
			X168	DS	F0001113858	Educational Enhancements - Educational Enhancements - Room Conversions / Partitioning	2026	1,004,250
			X168	DS	F0001113861	Educational Enhancements - Educational Enhancements - Room Conversions / Partitioning Accessibility	2026	50,000
							P.S. 20 Total:	\$1,054,250
11	Bronx	X080		I.S. 80/P.S.	280			
			X080	DS	F0001113465	State of Good Repair - System Replacements - Cafeteria / Multipurpose Room Upgrade	2026	666,666
							I.S. 80/P.S. 280 Total:	\$666,666
11	Bronx	X086		P.S. 86				
						Other		
			X086	DS	F0001087571	IP Surveillance Camera Installation	2025	331,491
							P.S. 86 Total:	\$331,491
11	Bronx	X094		P.S. 94				
						Other		
			X094	DS	F0001087574	IP Surveillance Camera Installation	2025	393,388

City Council District	Borough	Building ID	Org ID	School	Project #	Description	FY - Construction Start	n Total
							P.S. 94 Tota	al: \$393,388
11	Bronx	X141		M.S./H.S. 141				
			X141	DSF0	001113467	State of Good Repair - System Replacements - Cafeteria / Multipurpose Room Upgrade	2026	666,666
							M.S./H.S. 141 Tota	al: \$666,666
11	Bronx	X340		P.S. 340				
						Other		
			X340	DSF0	001087596	IP Surveillance Camera Installation	2026	400,000
							P.S. 340 Tota	al: \$400,000
11	Bronx	X368		M.S./H.S. 368				
				DSF0	001082482	State of Good Repair - System Replacements - Paved Area - Concrete	2025	14,303,476
						Site:Paving:Site Sidewalks & Walkways:Concrete		
						Site:Paving:Student Non-Use:Concrete		
						Site:Retaining Walls		
							M.S./H.S. 368 Total:	\$14,303,476
11	Bronx	X430		WALTON HS				
				DSF0	001082667	State of Good Repair - Building Upgrade - Low-Voltage Electrical System	2025	1,522,818
	Auxiliary Signal/Bell System							
						Fire Alarm System		
						Sprinklers, Standpipe, Fire System:Wet Sprinkler Alarm Valve Assembly		
								¢1 500 010

WALTON HS Total: \$1,522,818

City Council		Building					FY - Construction	
District	Borough	ID	Org ID	School	Project #	Description	Start	Total
12	Bronx	X021		P.S. 21				
			X021	I	DSF0001107191	State of Good Repair - System Replacements - Toilets - Students	2025	200,000
							P.S. 21 Total:	\$200,000
12	Bronx	X041		P.S. 41				
			X041	l	DSF0001111650	State of Good Repair - System Replacements - Toilets - Students	2025	200,000
							P.S. 41 Total:	\$200,000
12	Bronx	X076		P.S. 76				
						Other		
			X076		DSF0001087568	IP Surveillance Camera Installation	2026	400,000
							P.S. 76 Total:	\$400,000
12	Bronx	X111		P.S. 111				
			X111	I	DSF0001108852	State of Good Repair - System Replacements - Toilets - Students	2026	200,000
							P.S. 111 Total:	\$200,000
12	Bronx	X112		P.S. 112				
						Other		
			X112		DSF0001087579	IP Surveillance Camera Installation	2026	400,000
							P.S. 112 Total:	\$400,000
12	Bronx	X113		I.S. 113				

City Council District	Borough	Building ID	Org ID	School	Project #	Description	FY - Construction Start	Total
				[DSF0001030181	State of Good Repair - System Replacements - Auditorium Upgrade	2025	2,174,481
						Auditorium:House Lighting:Lighting Fixture - Incandescent		
						Interior:Auditorium:Fixed Seating		
				[DSF0001083911	State of Good Repair - System Replacements - Auditorium Upgrade	2025	565,634
						Accessibility		
							I.S. 113 Total:	\$2,740,115
12	Bronx	X180		I.S. 180				
			X180	[DSF0001111690	State of Good Repair - System Replacements - Cafeteria / Multipurpose Room Upgrade	2026	666,666
							I.S. 180 Total:	\$666,666
12	Bronx	X362		I.S./H.S.	362			
				[DSF0001111692	State of Good Repair - System Replacements - Cafeteria / Multipurpose Room Upgrade	2026	666,666
							I.S./H.S. 362 Total:	\$666,666
12	Bronx	X425		EVANDE	R CHILDS HS			
				[DSF0001082649	State of Good Repair - Building Upgrade - Reinforcing Support Elements	2025	8,824,620
						Interior:Structural:Columns/Beams/Bearing Walls		
						Interior:Structural:Roof Structure		
				[DSF0001083953	State of Good Repair - Rehabilitation of Physical Education Facilities - Swimming Pools Interior:Pools	2025	20,016,462
				Γ	DSF0001110614	State of Good Repair - System Replacements - Heating	2025	2,823,210

City Council District	Borough	Building ID	Org ID	School	Project #	Description	FY - Construction Start	ו Total
						<i>Plant Upgrade</i> Ventilation		
						MOTOR STARTER		
						Ventilation:Exhaust Fan		
						Ventilation:Heating and Ventilating Unit		
						Ventilation:Metal Ductwork		
						Ventilation:Supply Fan		
						Ventilation:Unit Ventilator		
							EVANDER CHILDS HS Total:	\$31,664,292

City Council District	Borough	Building ID	Org ID	School	Project #	Description	FY - Construction Start	Total
13	Bronx	X072		P.S. 72				
					DSF0001108096	State of Good Repair - System Replacements - Exterior Masonry	2025	6,991,091
						Exterior:Areaway		
						Exterior:Chimney		
						Exterior:Cornice		
						Exterior:Exterior Walls		
						Exterior:Louver		
					DSF0001080118	State of Good Repair - System Replacements - Parapets Exterior:Coping	2025	636,233
						Exterior:Parapets		
					DSF0001083886	State of Good Repair - System Replacements - Windows	2025	4,331,957
							P.S. 72 Total:	\$11,959,281
13	Bronx	X083		P.S. 83				
			X083		DSF0001113472	State of Good Repair - System Replacements - Cafeteria / Multipurpose Room Upgrade	2026	666,666
							P.S. 83 Tota	l: \$666,666
13	Bronx	X089		P.S. 89				
			X089		DSF0001113473	State of Good Repair - System Replacements - Cafeteria / Multipurpose Room Upgrade	2026	666,666
							P.S. 89 Total	l: \$666,666
13	Bronx	X101		I.S. 101				
			X101		DSF0001112172	System Expansion - New Construction-Additional	2025	50,000

City Council District	Borough	Building ID	Org ID	School	Project #	Description	FY - Construction Start	Total
						Capacity - Capacity - Interior Modernization Accessibility		
							I.S. 101 Total	: \$50,000
13	Bronx	X105		P.S. 105				
				DS	F0001080767	State of Good Repair - System Replacements - Exterior Masonry	2026	3,329,992
						Exterior:Areaway		
						Exterior:Chimney		
						Exterior:Cornice		
						Exterior:Exterior Walls		
				DS	F0001080765	State of Good Repair - System Replacements - Parapets Exterior:Coping	2026	2,619,787
						Exterior:Parapets		
							P.S. 105 Total:	\$5,949,779
13	Bronx	X121		P.S. 121				
						Other		
			X121	DS	F0001087581	IP Surveillance Camera Installation	2026	425,000
							P.S. 121 Total:	\$425,000
13	Bronx	X144		I.S. 144				
				DS	F0001112090	State of Good Repair - Building Upgrade - Reinforcing Support Elements	2026	1,403,282
			X144	DS	F0001113474	State of Good Repair - System Replacements - Cafeteria / Multipurpose Room Upgrade	2026	666,666
							IS 144 Total	\$2 069 948

I.S. 144 Total: \$2,069,948

City Council District	Borough	Building ID	Org ID	School	Project #	Description	FY - Construction Start	Total
13	Bronx	X405		HERBERT H	I. LEHMAN HS			
			X405	DSF	0001113463	State of Good Repair - System Replacements - Cafeteria / Multipurpose Room Upgrade	2026	666,666
			X405	DSF	50001110505	State of Good Repair - System Replacements - Domestic Piping Waste System	2025	128,025
			X405	DSF	-0001110511	State of Good Repair - System Replacements - Kitchen Areas	2025	169,868
						HERBER	T H. LEHMAN HS Total:	\$964,559
13	Bronx	X415		CHRISTOPH	IER COLUMBU	S HS		
				DSF	50001111730	State of Good Repair - System Replacements - Kitchen Areas	2026	825,000
						CHRISTOPHER	R COLUMBUS HS Total:	\$825,000
13	Bronx	X498		THE LT. CU	RTIS MEYRAN	AND JOHN BELLEW EDUCATION COMPLEX		
			X498	DSF	-0001111702	State of Good Repair - System Replacements - Cafeteria / Multipurpose Room Upgrade	2025	666,666
						THE LT. CURTIS MEYRAN AND JOHN BELLEW EDUC	ATION COMPLEX Total:	\$666,666
13	Bronx	X722		P.S. 721 (OT	⁻ C)			
				DSF	-0001113718	State of Good Repair - System Replacements - Toilets - Students	2025	200,000
							P.S. 721 (OTC) Total:	\$200,000

City Council District	Borough	Building ID	Org ID	School	Project #	Description	FY - Construction Start	า Total
14	Bronx	X026		P.S. 396				
				DSF	-0001083909	State of Good Repair - Building Upgrade - Low-Voltage Electrical System	2026	3,226,273
			X390	DSF	-0001113468	State of Good Repair - System Replacements - Cafeteria / Multipurpose Room Upgrade	2026	666,666
							P.S. 396 Total:	\$3,892,939
14	Bronx	X079		P.S. 79				
				DSF	-0001111652	State of Good Repair - System Replacements - Toilets - Students	2026	200,000
							P.S. 79 Tota	al: \$200,000
14	Bronx	X091		P.S. 91				
				DSF	-0001111772	State of Good Repair - System Replacements - Exterior Masonry	2026	8,923,337
				DSF	-0001080500	State of Good Repair - System Replacements - Parapets Exterior:Coping	2026	8,205,967
						Exterior:Parapets		
				DSF	-0001080499	State of Good Repair - System Replacements - Roofs Exterior:Roof:Roofing	2026	3,853,202
						Exterior:Roof:Specialties		
				DSF	-0001111771	State of Good Repair - System Replacements - Windows	2026	7,411,065
							P.S. 91 Total:	\$28,393,571
14	Bronx	X115		I.S. 399 (OLI	D X HS/115)			
			X363	DSF	-0001009250	State of Good Repair - Rehabilitation of Physical Education Facilities - Swimming Pools	2025	2,989,940

City Council District	Porough	Building ID		School Project #	Description	FY - Construction Start	Total
DISTRICT	Borough	טו	Org ID	School Project #	Interior:Pools	Start	TOLAI
			X363	SCA0000070638	State of Good Repair - System Replacements - Exterior Masonry	2025	2,794,643
				DSF0001083708	State of Good Repair - System Replacements - Floors	2025	2,765,834
			X363	DSF0001034499	State of Good Repair - System Replacements - Windows Exterior:Windows	2025	1,764,816
					I.S. 399 (OLD	X HS/115) Total:	\$10,315,233
14	Bronx	X117		I.S. 117			
			X117	DSF0001111653	State of Good Repair - System Replacements - Toilets - Students	2025	200,000
						I.S. 117 Total	\$200,000
14	Bronx	X122		P.S. 310			
			X310	DSF0001113466	State of Good Repair - System Replacements - Cafeteria / Multipurpose Room Upgrade	2026	666,666
						P.S. 310 Total	\$666,666
14	Bronx	X143		I.S. 143			
			X244	DSF0001113469	State of Good Repair - System Replacements - Cafeteria / Multipurpose Room Upgrade	2026	666,666
						I.S. 143 Total	\$666,666
14	Bronx	X173		P.S. 236			
					Other		
			X236	DSF0001087592	IP Surveillance Camera Installation	2026	325,000
						P.S. 236 Total	\$325,000

City Council District	Borough	Building ID	Org ID	School	Project #	Description	FY - Construction Start	Total
14	Bronx	X279		P.S. 279				
				DSF0	0001110273	State of Good Repair - Building Upgrade - Low-Voltage Electrical System	2026	4,132,847
						Auxiliary Signal/Bell System		
						Public Address System		
						Sprinklers, Standpipe, Fire System:Wet Sprinkler Alarm Valve Assembly		
							P.S. 279 Total:	\$4,132,847
14	Bronx	X306		P.S. 306				
			X306	DSF0	001110315	State of Good Repair - System Replacements - Toilets - Students	2025	200,000
							P.S. 306 Total:	\$200,000
14	Bronx	X826		P.S. 226 ANN	EX			
						Other		
			X226	DSF0	001087597	IP Surveillance Camera Installation	2025	355,376
							P.S. 226 ANNEX Total:	\$355,376
14	Bronx	X843		P.S. 246 (POE	CENTER)			
				•		Other		
			X246	DSF0	001087598	IP Surveillance Camera Installation	2026	400,000
						P.S. 24	6 (POE CENTER) Total:	\$400,000
14	Bronx	X859		P.S. 315			-	
						Other		
				DSF0	001087599	IP Surveillance Camera Installation	2026	325,000

							FY -	
City Council		Building					Construction	
District	Borough	ID	Org ID	School	Project #	Description	Start	Total

P.S. 315 Total: \$325,000

City Council District	Borough	Building ID	Org ID	School	Project #	Description	FY - Construction Start	Total
District	Borough		orgib	0011001			Otart	Tota
15	Bronx	X006		P.S. 6				
			X006		DSF0001106974	State of Good Repair - System Replacements - Toilets - Students	2025	200,000
							P.S. 6 Total:	\$200,000
15	Bronx	X032		P.S. 32				
				DSF0001107385	State of Good Repair - Building Upgrade - Flood Elimination	2026	2,629,790	
						Interior:Structural:Foundation Walls		
							P.S. 32 Total:	\$2,629,790
15	Bronx	X034		P.S. 34				
			X188		DSF0001113470	State of Good Repair - System Replacements - Cafeteria / Multipurpose Room Upgrade	2026	666,666
							P.S. 34 Total:	\$666,666
15	Bronx	X054		P.S. 54				
					DSF0001029023	State of Good Repair - System Replacements - Exterior Masonry	2026	2,670,775
						Exterior:Areaway		
						Exterior:Exterior Walls		
					DSF0001029022	State of Good Repair - System Replacements - Parapets Exterior:Coping	2026	127,769
						Exterior:Parapets		
					DSF0001085803	State of Good Repair - System Replacements - Roofs	2026	2,034,631
							P.S. 54 Total:	\$4,833,175

City Council District	Borough	Building ID	Org ID	School	Project #	Description	FY - Construction Start	Total
15	Bronx	X057		P.S. 57				
					DSF0001112358	System Expansion - New Physical Education Facilities - Playgrounds	2025	2,008,308
							P.S. 57 Total:	\$2,008,308
15	Bronx	X058		P.S. 58				
					DSF0001107815	State of Good Repair - Building Upgrade - Flood Elimination	2025	1,313,250
						Interior:Structural:Foundation Walls		
						Interior:Structural:Vaults-Bunkers		
						Other		
			X058		DSF0001087562	IP Surveillance Camera Installation	2026	400,000
							P.S. 58 Total:	\$1,713,250
15	Bronx	X059		P.S. 59				
					DSF0001107829	State of Good Repair - Building Upgrade - Low-Voltage Electrical System	2026	2,385,973
						Auxiliary Signal/Bell System		
						Fire Alarm System		
						Public Address System		
						Other		
			X059		DSF0001087563	IP Surveillance Camera Installation	2026	375,000
							P.S. 59 Total:	\$2,760,973
15	Bronx	X067		P.S. 67				
			X067		DSF0001111651	State of Good Repair - System Replacements - Toilets - Students	2026	200,000

District Borough ID Org ID School Project # Description 0ther Ansul Systems DSF0000960577 Ansul Systems Other Ansul Systems 15 Bronx X070 P.S. 70 State of Good Repair - Rehabilitation of Physical Education Facilities - Playground Redevelopment Accessibility 15 Bronx X085 P.S. 85 15 Bronx X085 P.S. 85 16 Bronx X092 P.S. 92 15 Bronx X092 P.S. 92 15 Bronx X110 P.S. 110 DSF0001085148 State of Good Repair - System Replacements - Toilets - Students	FY - Construction	
DSF0000960577 Ansul Systems 15 Bronx X070 P.S. 70 X070 DSF0001083783 State of Good Repair - Rehabilitation of Physical Education Facilities - Playground Redevelopment Accessibility 15 Bronx X085 P.S. 85 15 Bronx X085 P.S. 85 15 Bronx X085 P.S. 92 15 Bronx X092 P.S. 92 15 Bronx X110 P.S. 110 15 Bronx X110 P.S. 110 DSF0001085148 State of Good Repair - System Replacements - Exterior	Start	Total
15 Bronx X070 P.S. 70 DSF0001083783 State of Good Repair - Rehabilitation of Physical Education Facilities - Playground Redevelopment Accessibility 15 Bronx X085 P.S. 85 Other 15 Bronx X092 P.S. 92 DSF00011087570 15 Bronx X092 P.S. 92 DSF0001108496 15 Bronx X110 P.S. 110 DSF0001085148 State of Good Repair - System Replacements - Exterior		
X070 DSF0001083783 State of Good Repair - Rehabilitation of Physical Education Facilities - Playground Redevelopment Accessibility 15 Bronx X085 P.S. 85 X085 P.S. 85 Other 15 Bronx X092 P.S. 92 DSF0001108496 State of Good Repair - System Replacements - Toilets - Students 15 Bronx X092 15 Bronx X092 P.S. 92 DSF0001108496 State of Good Repair - System Replacements - Toilets - Students 15 Bronx X092 P.S. 92 DSF0001108496 State of Good Repair - System Replacements - Toilets - Students 15 Bronx X110 P.S. 110 DSF0001085148 State of Good Repair - System Replacements - Exterior	2025	993,977
X070 DSF0001083783 State of Good Repair - Rehabilitation of Physical Education Facilities - Playground Redevelopment Accessibility 15 Bronx X085 P.S. 85 X085 P.S. 85 Other IP Surveillance Camera Installation 15 Bronx X092 P.S. 92 DSF0001108496 State of Good Repair - System Replacements - Toilets - Students 15 Bronx X100 P.S. 110 DSF0001085148 State of Good Repair - System Replacements - Exterior	P.S. 67 Total:	\$1,193,977
Education Facilities - Playground Redevelopment Accessibility 15 Bronx X085 P.S. 85 X085 Other IP Surveillance Camera Installation 15 Bronx X092 P.S. 92 DSF0001108496 Other IP Surveillance Camera Installation 15 Bronx X092 P.S. 92 DSF0001108496 State of Good Repair - System Replacements - Toilets - Students 15 Bronx X110 P.S. 110 DSF0001085148 State of Good Repair - System Replacements - Exterior		
DSF0001135724 State of Good Repair - System Replacements - Toilets - Students 15 Bronx X085 P.S. 85 X085 Other IP Surveillance Camera Installation 15 Bronx X092 P.S. 92 DSF0001108496 State of Good Repair - System Replacements - Toilets - Students 15 Bronx X110 P.S. 110 DSF0001085148 State of Good Repair - System Replacements - Exterior	2025	617,499
X085 DSF0001087570 Other IP Surveillance Camera Installation 15 Bronx X092 P.S. 92 DSF0001108496 State of Good Repair - System Replacements - Toilets - Students 15 Bronx X110 P.S. 110 DSF0001085148 State of Good Repair - System Replacements - Exterior	2025	200,000
X085 DSF0001087570 Other IP Surveillance Camera Installation 15 Bronx X092 P.S. 92 DSF0001108496 State of Good Repair - System Replacements - Toilets - Students 15 Bronx X110 P.S. 110 DSF0001085148 State of Good Repair - System Replacements - Exterior	P.S. 70 Total:	\$817,499
X085 DSF0001087570 IP Surveillance Camera Installation 15 Bronx X092 P.S. 92 DSF0001108496 State of Good Repair - System Replacements - Toilets - Students 15 Bronx X110 P.S. 110 DSF0001085148 State of Good Repair - System Replacements - Exterior		
15 Bronx X092 P.S. 92 DSF0001108496 State of Good Repair - System Replacements - Toilets - Students 15 Bronx X110 P.S. 110 DSF0001085148 State of Good Repair - System Replacements - Exterior		
DSF0001108496 State of Good Repair - System Replacements - Toilets - Students 15 Bronx X110 P.S. 110 DSF0001085148 State of Good Repair - System Replacements - Exterior	2025	386,548
DSF0001108496 State of Good Repair - System Replacements - Toilets - Students 15 Bronx X110 P.S. 110 DSF0001085148 State of Good Repair - System Replacements - Exterior	P.S. 85 Total:	\$386,548
Students 15 Bronx X110 P.S. 110 DSF0001085148 State of Good Repair - System Replacements - Exterior		
DSF0001085148 State of Good Repair - System Replacements - Exterior	2026	200,000
DSF0001085148 State of Good Repair - System Replacements - Exterior	P.S. 92 Total:	\$200,000
Masonry	2025	2,148,692
	P.S. 110 Total:	\$2,148,692
15 Bronx X118 I.S. 118		

City Council District	Borough	Building ID	Org ID	School	Project #	Description	FY - Construction Start	Total
					DSF0001108969	State of Good Repair - Building Upgrade - Low-Voltage Electrical System	2026	3,536,353
						Auxiliary Signal/Bell System		
						Fire Alarm System		
						Public Address System		
			X118		DSF0001035072	State of Good Repair - Rehabilitation of Physical Education Facilities - Playground Redevelopment	2025	3,800,540
							I.S. 118 Total:	\$7,336,893
15	Bronx	X129		I.S. 129	(TANDEM X234)			
			X316		DSF0001112196	Educational Enhancements - Educational Enhancements - Room Conversions / Partitioning	2025	763,409
			X316		DSF0001112197	Educational Enhancements - Educational Enhancements - Room Conversions / Partitioning Accessibility	2025	216,202
			X129		DSF0001112290	Educational Enhancements - Educational Enhancements - Room Conversions / Partitioning	2025	1,005,118
					DSF0001112293	Educational Enhancements - Educational Enhancements - Room Conversions / Partitioning Accessibility	2026	187,099
			X129		DSF0001109154	State of Good Repair - System Replacements - Toilets - Students	2025	200,000
					DSF0001113748	System Expansion - New Physical Education Facilities - Playgrounds Accessibility	2025	50,000
						,	DEM X234) Total:	\$2,421,828
15	Bronx	X159		P.S. 159)	1.0. 120 (174)		Ψ - , 121,020
						Other		

Other

City Council District	Borough	Building ID	Org ID	School Project #	Description	FY - Construction Start	Total
				DSF0001111746	IP Surveillance Camera Installation	2026	250,000
						P.S. 159 Total:	\$250,000
15	Bronx	X205		P.S. 205A (ECF)			
					Other		
			X205	DSF0001087594	IP Surveillance Camera Installation	2026	375,000
						P.S. 205A (ECF) Total:	\$375,000
15	Bronx	X209		P.S. 209			
			X209	DSF0001087595	<i>Other</i> IP Surveillance Camera Installation	2026	300,000
						P.S. 209 Total:	\$300,000
15	Bronx	X236		P.S. 236 ANNEX (P173 ECC)		
				DSF0001031547	State of Good Repair - System Replacements - Exterior Masonry	2026	725,632
					Exterior:Exterior Walls		
				DSF0001031545	State of Good Repair - System Replacements - Parapets Exterior:Coping	2026	674,922
				DSF0001031546	State of Good Repair - System Replacements - Windows Exterior:Windows	2026	1,168,316
					P.S. 236 ANN	EX (P173 ECC) Total:	\$2,568,870
15	Bronx	X435		THEODORE ROOSEVELT E	DUCATIONAL CAMPUS		
				DSF0000955347	State of Good Repair - Rehabilitation of Physical Education Facilities - Swimming Pools INTERIOR:POOLS	2025	23,829,243

City Council		Building					FY - Construction	
District	Borough	ID	Org ID	School	Project #	Description	Start	Total
				DSF	0001034191	State of Good Repair - Rehabilitation of Physical Education Facilities - Swimming Pools Accessibility	2025	2,776,807
						THEODORE ROOSEVELT EDUCA	TIONAL CAMPUS Total:	\$26,606,050
15	Bronx	X864		P.S. 205B (EC	CF)			
			X205	DSF	0001087600	<i>Other</i> IP Surveillance Camera Installation	2026	300,000
							P.S. 205B (ECF) Tota	I: \$300,000

City Council		Building				FY - Construction	
District	Borough	ID	Org ID	School Project #	Description	Start	Total
16	Bronx	X022		I.S. 22			
			X022	DSF0001111709	State of Good Repair - System Replacements - Cafeteria / Multipurpose Room Upgrade	2026	803,960
				DSF0001087217	State of Good Repair - System Replacements - Exterior Masonry	2025	4,465,285
				DSF0001087222	State of Good Repair - System Replacements - Gymnasium Upgrade	2025	577,071
				DSF0001087216	State of Good Repair - System Replacements - Parapets	2025	3,403,125
				DSF0001079239	State of Good Repair - System Replacements - Roofs Exterior:Roof:Roofing Exterior:Roof:Specialties	2025	6,684,617
				DSF0001087218	State of Good Repair - System Replacements - Windows	2025	8,586,599
						I.S. 22 Total:	\$24,520,657
16	Bronx	X035		P.S. 35			
					Other		
			X035	DSF0001087556	IP Surveillance Camera Installation	2026	350,000
						P.S. 35 Tota	I: \$350,000
16	Bronx	X042		P.S. 42			
				DSF0001135222	State of Good Repair - System Replacements - Toilets - Students	2025	200,000
			X042	DSF0001087558	<i>Other</i> IP Surveillance Camera Installation	2026	400,000

City Council District	Borough	Building ID	Org ID	School Project #	Description	FY - Construction Start	Total
District	Borough		Orgib		Description		
						P.S. 42 Total:	\$600,000
16	Bronx	X053		P.S. 53			
					Other		
			X053	DSF0001087561	IP Surveillance Camera Installation	2026	425,000
						P.S. 53 Total:	\$425,000
16	Bronx	X064		P.S. 64			
		X294	DSF0001112077	State of Good Repair - Rehabilitation of Physical Education Facilities - Playground Redevelopment Accessibility	2025	317,950	
						P.S. 64 Total:	\$317,950
16	Bronx	X073		P.S. 73			
			X073	DSF0001085110	State of Good Repair - Rehabilitation of Physical Education Facilities - Playground Redevelopment	2025	2,700,314
						P.S. 73 Total:	\$2,700,314
16	Bronx	X088		P.S. 88			
					Other		
			X088	DSF0001087572	IP Surveillance Camera Installation	2026	300,000
						P.S. 88 Total:	\$300,000
16	Bronx	X104		P.S. 199			
				DSF0001034194	Educational Enhancements - Educational Enhancements - Accessibility	2026	14,726,165
						P.S. 199 Total:	\$14,726,165

City Council District	Borough	Building ID	Org ID	School	Project #	Description	FY - Construction Start	Total
16	Bronx	X126		P.S. 126 (E	CF)			
				DS	F0001034195	Educational Enhancements - Educational Enhancements - Accessibility	2026	13,061,527
				DS	F0001081137	State of Good Repair - Building Upgrade - Low-Voltage Electrical System	2026	2,415,265
						Auxiliary Signal/Bell System		
						Fire Alarm System		
						Public Address System		
						Sprinklers, Standpipe, Fire System:Wet Sprinkler Alarm Valve Assembly		
						Ρ.	6. 126 (ECF) Total:	\$15,476,792
16	Bronx	X145		I.S. 145				
			X328	DS	F0001085809	Educational Enhancements - Educational Enhancements - Room Conversions / Partitioning	2025	1,166,306
			X328	DS	F0001085817	Educational Enhancements - Educational Enhancements - Room Conversions / Partitioning Accessibility	2025	439,174
							I.S. 145 Total:	\$1,605,480
16	Bronx	X148		I.S. 219 (OL	.D 148)			
				DS	F0001109479	State of Good Repair - System Replacements - Heating Plant Upgrade	2026	219,390
						Gas Service: Gas Distribution Piping		
						Gas Service:Gas Meter Room Vent		
						Heating Plant:Boiler Auxiliaries		
						Heating Plant:Boiler System		
						Heating Plant:Fuel System		

City Council District	Borough	Building ID	Org ID	School Project #	Description	FY - Construction Start	Total
					Heating:Heating Coil in Ductwork		
			X219	DSF0001109484	Heating:Radiator/Convector/Fin Tube State of Good Repair - System Replacements - Toilets - Students	2025	309,000
					1	.S. 219 (OLD 148) Total:	\$528,390
16	Bronx	X156		P.S. 156			
					Other		
			X359	DSF0001087588	IP Surveillance Camera Installation	2025	423,130
						P.S. 156 Total:	\$423,130
16	Bronx	X170		P.S. 170 (ECC)			
					Other		
			X170	DSF0001087591	IP Surveillance Camera Installation	2026	350,000
						P.S. 170 (ECC) Total:	\$350,000
16	Bronx	X235		P.S./I.S. 218			
			X218	DSF0001113464	State of Good Repair - System Replacements - Cafeteria / Multipurpose Room Upgrade	2026	666,666
						P.S./I.S. 218 Total:	\$666,666
16	Bronx	X240		DOE NEW SETTLEMENT	COMMUNITY CAMPUS		
			X010	DSF0001113720	State of Good Repair - System Replacements - Cafeteria / Multipurpose Room Upgrade	2025	666,666
					DOE NEW SETTLEMENT COM	MUNITY CAMPUS Total:	\$666,666

City Council District	Borough	Building ID	Org ID	School	Project #	Description	FY - Construction Start	Total
17	Bronx	X027		P.S. 277				
				D	SF0001111649	State of Good Repair - System Replacements - Toilets - Students	2025	200,000
							P.S. 277 Total:	\$200,000
17	Bronx	X050		P.S. 50				
				D	SF0001079717	State of Good Repair - Building Upgrade - Flood Elimination	2026	484,895
						Drain/Waste/Vent and Storm System:Sump Pump Interior:Structural:Foundation Walls		
				D	SF0001028968	State of Good Repair - System Replacements - Exterior Masonry	2026	4,480,791
						Exterior:Exterior Walls		
				D	SF0001028967	State of Good Repair - System Replacements - Roofs Exterior:Roof:Roofing	2026	2,438,356
						Exterior:Roof:Specialties		
							P.S. 50 Total:	\$7,404,042
17	Bronx	X060		P.S. 333				
						Other		
			X333	D	SF0001087564	IP Surveillance Camera Installation	2025	578,183
							P.S. 333 Total:	\$578,183
17	Bronx	X062		P.S. 62				
						Other		
			X062	D	SF0001087565	IP Surveillance Camera Installation	2025	307,387

City Council District	Borough	Building ID	Org ID	School Project #	Description	FY - Construction Start	Total
						P.S. 62 Total:	\$307,387
17	Bronx	X066		P.S. 66			
			X066	DSF0001111703	State of Good Repair - System Replacements - Cafeteria / Multipurpose Room Upgrade	2025	666,666
				DSF0001107984	State of Good Repair - System Replacements - Toilets - Students	2025	309,000
						P.S. 66 Total:	\$975,666
17	Bronx	X074		I.S. 201			
				DSF0001108149	State of Good Repair - System Replacements - Toilets - Students	2026	200,000
						I.S. 201 Total:	\$200,000
17	Bronx	X084		P.S. 811 (OLD 184)			
				DSF0001111704	State of Good Repair - System Replacements - Cafeteria / Multipurpose Room Upgrade	2025	666,666
					P.S	. 811 (OLD I84) Total:	\$666,666
17	Bronx	X130		P.S. 130			
				DSF0001112363	System Expansion - New Physical Education Facilities - Playgrounds	2026	2,000,000
					Other		
			X130	DSF0001087582	IP Surveillance Camera Installation	2026	400,000
						P.S. 130 Total:	\$2,400,000
17	Bronx	X140		P.S. 140			
			X140	DSF0001085301	State of Good Repair - Rehabilitation of Physical Education Facilities - Athletic Fields	2025	697,722

City Council	Densuch	Building	0	Colorad Decised #	Description	FY - Construction	Tatal
District	Borough	ID	Org ID	School Project #	Description	Start	Total
					Accessibility		
					Other		
			X140	DSF0001087584	IP Surveillance Camera Installation	2025	489,562
						P.S. 140 Total:	\$1,187,284
17	Bronx	X146		P.S. 146			
				DSF0001112201	System Expansion - New Physical Education Facilities - Playgrounds	2025	1,208,308
				DSF0001112361	System Expansion - New Physical Education Facilities - Playgrounds	2025	2,000,000
						P.S. 146 Total:	\$3,208,308
17	Bronx	X152		P.S. 152			
					Other		
			X152	DSF0001087586	IP Surveillance Camera Installation	2025	438,893
						P.S. 152 Total:	\$438,893
17	Bronx	X157		P.S. 157			
					Other		
			X157	DSF0001087589	IP Surveillance Camera Installation	2025	360,183
						P.S. 157 Total:	\$360,183
17	Bronx	X162		I.S. 162			
				DSF0001031036	State of Good Repair - System Replacements - Exterior Masonry Exterior:Areaway	2025	2,329,842

City Council	Densuch	Building	0	Oshaal	Duciest #	Description	FY - Construction	Takal
District	Borough	ID	Org ID	School	Project #	Description	Start	Total
						Exterior:Chimney		
						Exterior:Exterior Walls		
				DS	F0001031035	State of Good Repair - System Replacements - Parapets Exterior:Parapets	2025	4,849,574
							I.S. 162 Total:	\$7,179,416
17	Bronx	X184		I.S. 184				
				DS	F0001110055	Educational Enhancements - Educational Enhancements - Science Lab Upgrades	2025	2,005,826
						Central Acid Waste Neutralizing Tank		
						Interior:Science Lab:Fixed Equipment		
						Science Lab		
						Science Lab:Emergency Gas Shut-Off Valve		
							I.S. 184 Total:	\$2,005,826
17	Bronx	X400		MORRIS H	S			
			X297	DS	F0001004333	Educational Enhancements - Educational Enhancements - Science Lab Upgrades Interior:Science Prep Room:Fixed Equipment Science Demo Room Science Lab:Emergency Gas Shut-Off Valve Science Lab:Emergency Shut-Off Power Science Lab:Power Supply Science Prep Room:Emergency Gas Shut-Off Valve Science Prep Room:Emergency Shut-Off Power	2025	2,269,287
				DS	F0001085106	Educational Enhancements - Educational Enhancements - Science Lab Upgrades	2025	135,165

City Council		Building					FY - Construction	
District	Borough	ID	Org ID	School	Project #	Description	Start	Total
						Accessibility		
				DS	F0001111705	State of Good Repair - System Replacements - Cafeteria / Multipurpose Room Upgrade	2025	666,666
							MORRIS HS Total:	\$3,071,118
17	Bronx	X423		JAMES MO	NROE HS CAM	PUS ANNEX		
				DS	F0001111706	State of Good Repair - System Replacements - Cafeteria / Multipurpose Room Upgrade	2025	666,666
						JAMES MONROE HS (AMPUS ANNEX Total:	\$666,666
17	Bronx	X600		ALFRED E.	SMITH HS			
				DS	F0001083832	State of Good Repair - System Replacements - Exterior Masonry	2025	1,236,205
						ALFRE	D E. SMITH HS Total:	\$1,236,205

City Council	Danauah	Building	0	Calcard	Due is at #	Description	FY - Construction	Total
District	Borough	ID	Org ID	School	Project #	Description	Start	Total
18	Bronx	X012		P.S. 12				
				D	SF0001112200	System Expansion - New Physical Education Facilities - Playgrounds	2025	1,200,000
							P.S. 12 Total:	\$1,200,000
18	Bronx	X100		P.S. 100				
						Other		
			X100	D	SF0001087575	IP Surveillance Camera Installation	2026	425,000
							P.S. 100 Total:	\$425,000
18	Bronx	X102		P.S. 102				
						Other		
			X531	C	OSF0001087576	IP Surveillance Camera Installation	2026	500,000
							P.S. 102 Total:	\$500,000
18	Bronx	X119		P.S. 119				
						Other		
			X119	D	SF0001087580	IP Surveillance Camera Installation	2026	400,000
							P.S. 119 Total:	\$400,000
18	Bronx	X125		I.S. 125				
				D	SF0001112033	State of Good Repair - System Replacements - Domestic Piping	2025	558,695
						Waste System		
							I.S. 125 Total:	\$558,695

City Counci		Building					FY - Construction	
District	Borough	ID	Org ID	School	Project #	Description	Start	Total
18	Bronx	X182		P.S. 182				
						Other		
			X182	DS	SF0001087593	IP Surveillance Camera Installation	2025	282,360
							P.S. 182 Total:	\$282,360
18	Bronx	X194		P.S./I.S. 19	94			
			X194	DS	SF0001111691	State of Good Repair - System Replacements - Cafeteria / Multipurpose Room Upgrade	2026	666,666
							P.S./I.S. 194 Total:	\$666,666

City Council	Derevel	Building		Sahaal Dra	in at #	Description	FY - Construction	Tatal
District	Borough	ID	Org ID	School Pro	oject #	Description	Start	Total
19	Queens	Q025		J.H.S. 25				
			Q025	DSF00011	11687	State of Good Repair - System Replacements - Cafeteria / Multipurpose Room Upgrade	2025	666,666
				DSF00010	71629	State of Good Repair - System Replacements - Exterior Masonry	2026	4,414,902
						Exterior:Areaway		
						Exterior:Chimney		
						Exterior:Exterior Soffits		
						Exterior:Exterior Walls		
			Q025	DSF00011	11701	State of Good Repair - System Replacements - Kitchen Areas	2026	825,000
			Q285	DSF00011	13902	System Expansion - New Construction-Additional Capacity - Capacity - Interior Modernization	2026	50,000
						Accessibility		
				DSF00011	12372	System Expansion - New Physical Education Facilities - Playgrounds	2027	2,000,000
							J.H.S. 25 Total:	\$7,956,568
19	Queens	Q031		P.S. 31				
						Other		
			Q031	DSF000108	87493	IP Surveillance Camera Installation	2026	400,000
							P.S. 31 Total:	\$400,000
19	Queens	Q079		P.S. 79				
						Other		
			Q079	DSF000108	87505	IP Surveillance Camera Installation	2025	485,492

City Council District	Borough	Building ID	Org ID	School Project #	Description	FY - Construction Start	Total
						P.S. 79 Total:	\$485,492
19	Queens	Q094		P.S. 94			
					Other		
			Q094	DSF0001087511	IP Surveillance Camera Installation	2026	350,000
						P.S. 94 Total:	\$350,000
19	Queens	Q129		P.S. 129			
				DSF0001128969	State of Good Repair - System Replacements - Heating Plant Upgrade	2026	200,000
						P.S. 129 Total:	\$200,000
19	Queens	Q158		J.H.S. 158			
			Q158	DSF0001111680	State of Good Repair - System Replacements - Cafeteria / Multipurpose Room Upgrade	2025	666,666
				DSF0001101824	State of Good Repair - System Replacements - Exterior Masonry	2026	1,459,747
					Exterior: Awnings and Canopies		
					Exterior:Chimney		
					Exterior:Exterior Walls		
				DSF0001085201	State of Good Repair - System Replacements - Gymnasium Upgrade	2025	1,723,398
				DSF0001101823	State of Good Repair - System Replacements - Parapets	2026	3,017,493
					Exterior:Coping		
					Exterior:Parapets		
				DSF0001074065	State of Good Repair - System Replacements - Roofs Exterior:Roof:Roofing	2026	11,952,254

		Duilding				FY -	_
City Council District	Borough	Building ID	Org ID	School Project #	Description	Construction Start	Total
				·	Exterior:Roof:Specialties		
						J.H.S. 158 Total:	\$18,819,558
19	Queens	Q159		P.S. 159			
					Other		
			Q159	DSF0001087526	IP Surveillance Camera Installation	2026	400,000
						P.S. 159 Tota	l: \$400,000
19	Queens	Q169		THE PAUL VALLONE COM	MUNITY CAMPUS		
				DSF0001074268	State of Good Repair - System Replacements - Electrification	2025	5,805,517
					Roofs Exterior:Roof:Roofing		
				DSF0001083818	State of Good Repair - System Replacements - Electrification	2025	13,675,143
				DSF0001086887	State of Good Repair - System Replacements - Electrification Windows	2025	5,176,945
				DSF0001086888	State of Good Repair - System Replacements - Electrification	2025	6,409,665
					Electrical Systems THE PAUL VALLONE COMMUN		\$31,067,270
19	Queens	Q185		J.H.S. 185	THE PAUL VALLONE COMMON	TT CAMPUS TOLAI:	φ31,007,27C
13	QUEENS	Q103	Q185	DSF0001111685	State of Good Repair - System Replacements - Cafeteria / Multipurpose Room Upgrade	2025	666,666
						J.H.S. 185 Tota	l: \$666,666

City Council District	Borough	Building ID	Org ID	School Project #	Description	FY - Construction Start	Total
19	Queens	Q194		J.H.S. 194	·		
			Q194	DSF0001111684	State of Good Repair - System Replacements - Cafeteria / Multipurpose Room Upgrade	2025	666,666
						J.H.S. 194 Tota	: \$666,666
19	Queens	Q209		P.S. 209			
				DSF0001024151	State of Good Repair - System Replacements - Exterior Masonry	2025	4,263,720
					Exterior:Areaway		
					Exterior:Awnings and Canopies		
					Exterior:Chimney Exterior:Exterior Walls		
					Exterior:Louver		
				DSF0001024149	State of Good Repair - System Replacements - Parapets Exterior:Coping	2025	2,873,671
				DOF 0004004440	Exterior:Parapets		
				DSF0001024148	State of Good Repair - System Replacements - Roofs Exterior:Roof:Roofing	2025	5,181,944
					Exterior:Roof:Specialties		
				DSF0001024150	State of Good Repair - System Replacements - Windows Exterior:Windows	2025	7,008,250
				DSF0001086898	System Expansion - New Physical Education Facilities - Playgrounds	2025	1,756,579
						P.S. 209 Total:	\$21,084,164
19	Queens	Q405		BAYSIDE HS			
				DSF0001111679	State of Good Repair - System Replacements - Cafeteria	2025	666,666

City Council District	Borough	Building ID	Org ID	School	Project #	Description	FY - Construction Start	Total
						/ Multipurpose Room Upgrade		
				E	DSF0001111696	State of Good Repair - System Replacements - Kitchen Areas	2026	825,000
							BAYSIDE HS Total:	\$1,491,666

City Council		Building				FY - Construction	
District	Borough	ID	Org ID	School Projec	# Description	Start	Total
20	Queens	Q162		P.S. 162			
				DSF00010088	9 System Expansion - New Physical Education Facilities - Playgrounds	2025	1,582,256
				DSF00010088	54 System Expansion - New Physical Education Facilities - Playgrounds	2025	281,607
					Accessibility		
			_		Other		
			Q162	DSF00010875	27 IP Surveillance Camera Installation	2026	400,000
						P.S. 162 Total:	\$2,263,863
20	Queens	Q214		P.S. 214			
					Other		
			Q214	DSF00010875	37 IP Surveillance Camera Installation	2026	400,000
						P.S. 214 Total:	\$400,000
20	Queens	Q237		J.H.S. 237			
			Q237	DSF00011116	3 State of Good Repair - System Replacements - Cafeteria / Multipurpose Room Upgrade	2025	666,666
						J.H.S. 237 Total:	\$666,666
20	Queens	Q244		P.S. 244 ECC (@ FRAI	KLIN AVE)		
				DSF00010871	4 State of Good Repair - System Replacements - Electrification	2025	5,493,883
				DSF00011119	6 State of Good Repair - System Replacements - Electrification Roofs	2025	2,035,161

City Council		Building					FY - Construction	
District	Borough	ID	Org ID	School	Project #	Description	Start	Total
						P.S. 244 ECC (@ FRANKLIN AVE) Total:	\$7,529,044
20	Queens	Q430		FRANCIS L	EWIS HS			
				DS	F0001083918	State of Good Repair - Building Upgrade - Reinforcir Support Elements	ig 2026	321,890
							FRANCIS LEWIS HS Total:	\$321,890
20	Queens	Q460		FLUSHING	HS			
			Q460	DS	F0001113927	System Expansion - New Construction-Additional Capacity - Capacity - Interior Modernization Accessibility	2026	50,000
			Q241	DS	F0001113932	System Expansion - New Construction-Additional Capacity - Capacity - Interior Modernization Accessibility	2026	50,000
							FLUSHING HS Total:	\$100,000

City Council		Building				FY - Construction	
District	Borough	ID	Org ID	School Project #	Description	Start	Total
21	Queens	Q028		P.S. 28 (ECC)			
					Other		
			Q028	DSF0001087491	IP Surveillance Camera Installation	2026	350,000
						P.S. 28 (ECC) Total:	\$350,000
21	Queens	Q228		P.S. 228 (ECC)			
				DSF0001008581	State of Good Repair - System Replacements - Exterior Masonry	2026	2,797,347
					Exterior:Chimney		
					Exterior:Exterior Walls		
				DSF0000956474	State of Good Repair - System Replacements - Parapets EXTERIOR:PARAPETS	2026	1,063,644
				DSF0000956473	State of Good Repair - System Replacements - Roofs EXTERIOR:ROOF:Roofing	2026	2,465,152
					Other		
			Q228	DSF0001087542	IP Surveillance Camera Installation	2026	325,000
						P.S. 228 (ECC) Total:	\$6,651,143
21	Queens	Q260		P.S. 307			
				DSF0001075524	State of Good Repair - System Replacements - Exterior Masonry	2026	1,674,535
					Exterior:Chimney		
					Exterior:Exterior Walls		
				DSF0001075522	State of Good Repair - System Replacements - Roofs Exterior:Roof:Roofing	2026	713,137

City Council District	Borough	Building ID	Org ID	School	Project #	Description	FY - Construction Start	Total
						Exterior:Roof:Specialties		
							P.S. 307 Total:	\$2,387,672
21	Queens	Q292		P.S. 92				
				DS	F0001034346	System Expansion - New Physical Education Faciliti Playgrounds	es - 2025	1,310,168
				DS	F0001111866	System Expansion - New Physical Education Faciliti Playgrounds Accessibility	es - 2025	52,129
						, 100000 binty	P.S. 92 Total:	\$1,362,297
21	Queens	Q456		HS FOR AR	RTS AND BUS. (DL NUTN X)		
				DS	F0001036314	State of Good Repair - Building Upgrade - Flood Elimination	2026	15,262,989
						HS FOR ARTS AND I	BUS. (OL NUTN X) Total:	\$15,262,989
21	Queens	Q721		P.S. 16 (OL	D Q721 SPED)			
						Other		
			Q016	DS	F0001087544	IP Surveillance Camera Installation	2025	402,901
						P.S.	16 (OLD Q721 SPED) Tota	I: \$402,901

City Council District	Borough	Building ID	Org ID	School	Project #	Description	FY - Construction Start	n Total
22	Queens	Q084		P.S. 84				
				D	SF0001072602	State of Good Repair - Building Upgrade - Low-Voltage Electrical System	2026	1,254,700
						Auxiliary Signal/Bell System		
						Fire Alarm System		
						Public Address System		
				D	SF0001021852	State of Good Repair - System Replacements - Exterior Masonry	2026	8,204,202
						Exterior:Areaway		
						Exterior:Chimney		
						Exterior:Exterior Walls		
				D	SF0001021851	State of Good Repair - System Replacements - Roofs	2026	1,779,296
						Exterior:Roof:Roofing		
						Exterior:Roof:Specialties		
				D	SF0001072613	State of Good Repair - System Replacements - Ventilation	2025	1,538,018
						MOTOR STARTER		
						Ventilation:Exhaust Fan		
						Ventilation:Heating and Ventilating Unit		
						Ventilation:Metal Ductwork		
				D	SF0001085195	State of Good Repair - System Replacements - Windows	2026	1,199,525
							P.S. 84 Total:	\$13,975,741
22	Queens	Q141		I.S. 141				
			Q141	D	SF0001111667	State of Good Repair - System Replacements - Cafeteria / Multipurpose Room Upgrade	2025	666,666

City Council District	Borough	Building ID	Org ID	School	Project #	Description	FY - Construction Start	Total
							I.S. 141 Total:	\$666,666
22	Queens	Q452		LONG ISLA	ND CITY HS (NE	EW)		
			Q993	DS	F0001112174	Educational Enhancements - Educational Enhancements - Room Conversions / Partitioning	2025	959,018
				DS	F0001076153	State of Good Repair - Building Upgrade - Low-Voltage Electrical System	2025	1,454,096
						Auxiliary Signal/Bell System		
						Public Address System		
							HS (NEW) Total	¢2 /12 11/

LONG ISLAND CITY HS (NEW) Total: \$2,413,114

City Council District	Borough	Building ID	Org ID	School Project #	Description	FY - Construction Start	Total
			0.9.0			olari	Total
23	Queens	Q018		P.S. 18			
					Other		
			Q018	DSF0001087490	IP Surveillance Camera Installation	2026	375,000
						P.S. 18 Total:	\$375,000
23	Queens	Q033		P.S. 33			
				DSF0001099478	State of Good Repair - Building Upgrade - Flood Elimination	2026	3,653,234
					Drain/Waste/Vent and Storm System:Sump Pump		
					Interior:Structural:Foundation Walls		
					Interior:Structural:Vaults-Bunkers		
			Q033	DSF0001099489	State of Good Repair - System Replacements - Toilets - Students	2025	200,000
					Other		
			Q033	DSF0001087494	IP Surveillance Camera Installation	2026	450,000
						P.S. 33 Total:	\$4,303,234
23	Queens	Q035		P.S. 35			
			Q035	DSF0001112051	Educational Enhancements - Educational Enhancements - Room Conversions / Partitioning	2025	729,950
			Q035	DSF0001112058	Educational Enhancements - Educational Enhancements - Room Conversions / Partitioning	2025	126,736
					Accessibility		
						P.S. 35 Total:	\$856,686
23	Queens	Q115		THE JAMES J. AMBROSE	SCHOOL		

City Council District	Borough	Building ID	Org ID	School	Project #	Description	FY - Constructior Start	n Total
			Q115	[DSF0001087516	<i>Other</i> IP Surveillance Camera Installation	2026	400,000
						THE JAMES J. AMBR	OSE SCHOOL Tota	l: \$400,000
23	Queens	Q133		P.S. 133				
				[DSF0001101271	State of Good Repair - Building Upgrade - Flood Elimination	2025	2,617,797
						Drain/Waste/Vent and Storm System:Sump Pump Interior:Structural:Foundation Walls Interior:Structural:Vaults-Bunkers		
				I	DSF0001101276	State of Good Repair - System Replacements - Exterior Masonry	2025	3,135,272
						Exterior:Chimney Exterior:Exterior Walls		
				I	DSF0001101275	State of Good Repair - System Replacements - Parapets Exterior:Coping	2025	126,222
						Exterior:Parapets		
				[DSF0001073534	State of Good Repair - System Replacements - Roofs Exterior:Roof:Roofing	2025	5,923,997
						Exterior:Roof:Specialties		
						Other		
			Q133	[DSF0001087520	IP Surveillance Camera Installation	2026	400,000
							P.S. 133 Total:	\$12,203,288
23	Queens	Q188		P.S. 188				

Other

City Council District	Borough	Building ID	Org ID	School Project #	Description	FY - Construction Start	Total
			Q188	DSF0001087531	IP Surveillance Camera Installation	2026	375,000
						P.S. 188 Total	: \$375,000
23	Queens	Q191		P.S. 191			
				DSF0001112369	System Expansion - New Physical Education Facilities - Playgrounds	2027	2,000,000
-						P.S. 191 Total:	\$2,000,000
23	Queens	Q213		P.S. 213			
				DSF0000998304	State of Good Repair - System Replacements - Exterior Masonry Exterior:Exterior Walls	2026	6,407,186
				DSF0001024213	State of Good Repair - System Replacements - Parapets Exterior:Parapets	2026	7,214,949
				DSF0001024214	State of Good Repair - System Replacements - Windows Exterior:Windows	2026	6,120,666
					Other		
			Q213	DSF0001087536	IP Surveillance Camera Installation	2026	400,000
						P.S. 213 Total:	\$20,142,801
23	Queens	Q221		P.S. 221			
					Other		
			Q221	DSF0001087540	IP Surveillance Camera Installation	2026	400,000
						P.S. 221 Total	: \$400,000
23	Queens	Q238		I.S. 238			

City Council District	Borough	Building ID	Org ID	School	Project #	Description	FY - Construction Start	Total
				C	OSF0001103193	State of Good Repair - System Replacements - Roofs Exterior:Roof:Roofing	2026	6,655,535
						Exterior:Roof:Specialties		
							I.S. 238 Total:	\$6,655,535
23	Queens	Q415		BENJAM	IN N. CARDOZO HS	3		
				C	OSF0000891081	State of Good Repair - System Replacements - Domestic Piping	2025	1,572,219
				C	OSF0001111694	State of Good Repair - System Replacements - Kitchen Areas	2026	825,000
						BENJAMIN N. CA	RDOZO HS Total:	\$2,397,219
23	Queens	Q416		CARDOZ	O HS AF			
				C	OSF0001113731	State of Good Repair - System Replacements - Electrical Systems	2025	247,887
						CAF	RDOZO HS AF Total	: \$247,887
23	Queens	Q435		MARTIN	VAN BUREN HS			
				C	OSF0001034985	Educational Enhancements - Educational Enhancements - Accessibility	2026	10,661,681
				C	OSF0001083856	Educational Enhancements - Educational Enhancements - Accessibility	2026	1,648,653
						Low-Voltage Electrical System Fire Alarm System		
						Public Address System		
						MARTIN VAN I	BUREN HS Total:	\$12,310,334
23	Queens	Q566		QNS HS	OF TEACH., LIB. AF	RTS&SCI		
				C	SF0001087220	State of Good Repair - Building Upgrade - Low-Voltage	2025	1,131,543

City Council		Building					FY - Constructior	ı
District	Borough	ID	Org ID	School	Project #	Description	Start	Total
						Electrical System		
			Q566	I	DSF0001113719	State of Good Repair - System Replacements - Cafeteria / Multipurpose Room Upgrade	2025	666,666
				I	DSF0001087219	State of Good Repair - System Replacements - Exterior Masonry	2025	2,793,926
				I	DSF0001076534	State of Good Repair - System Replacements - Parapets Exterior:Coping Exterior:Parapets	2025	6,131,795
				I	DSF0001076533	State of Good Repair - System Replacements - Roofs Exterior:Roof:Roofing Exterior:Roof:Specialties	2025	8,561,720
								¢40.005.050

QNS HS OF TEACH., LIB. ARTS&SCI Total: \$19,285,650

City Council	Dereuch	Building	0	Cabaal	Decise of #	Description	FY - Construction	
District	Borough	ID	Org ID	School	Project #	Description	Start	Total
24	Queens	Q082		P.S. 82				
				I	DSF0001128120	State of Good Repair - System Replacements - Toilets - Students	2025	200,000
			Q082	I	DSF0001087508	<i>Other</i> IP Surveillance Camera Installation	2026	375,000
							P.S. 82 Total	I: \$575,000
24	Queens	Q086		P.S. 86				
			Q086	I	DSF0001087509	<i>Other</i> IP Surveillance Camera Installation	2025	304,959
							P.S. 86 Tota	l: \$304,959
24	Queens	Q131		P.S. 131				
				I	DSF0000996901	State of Good Repair - Building Upgrade - Flood Elimination	2025	1,725,862
						Interior:Structural:Foundation Walls		
				I	DSF0000996903	State of Good Repair - System Replacements - Exterior Masonry	2025	3,175,679
						Exterior:Exterior Walls		
				[DSF0001073502	State of Good Repair - System Replacements - Paved Area - Concrete	2025	3,735,876
						Site:Drainage System for Concrete Site:Retaining Walls		
				I	DSF0000960540	State of Good Repair - System Replacements - Windows EXTERIOR:WINDOWS	2025	9,149,127
							PS 131 Total	\$17 786 544

P.S. 131 Total: \$17,786,544

City Council District	Borough	Building ID	Org ID	School Proje	t # Description	on	FY - Construction Start	Total
24	Queens	Q168		J.H.S. 168				
				DSF0001117	86 State of G / Multipur	ood Repair - System Replacements - Cafeteria pose Room Upgrade	2025	666,666
							J.H.S. 168 Tota	I: \$666,666
24	Queens	Q173		P.S. 173				
			Q173	DSF0001087	Other 529 IP Surveill	ance Camera Installation	2026	425,000
							P.S. 173 Tota	I: \$425,000
24	Queens	Q200		P.S. 200				
				DSF0001102	Masonry	cood Repair - System Replacements - Exterior	2025	4,179,094
					Exte	erior:Chimney erior:Exterior Walls		
				DSF0001102	Exte	cood Repair - System Replacements - Parapets erior:Coping erior:Parapets	2025	1,226,124
				DSF0001074	75 State of G Exte	Bood Repair - System Replacements - Roofs erior:Roof:Roofing erior:Roof:Specialties	2025	4,871,437
							P.S. 200 Total:	\$10,276,655
24	Queens	Q201		P.S. 201				
			Q201	DSF0001087	<i>Other</i> 33 IP Surveill	ance Camera Installation	2025	396,590

City Council		Building					FY - Construction	
District	Borough	ID	Org ID	School	Project #	Description	Start	Total
							P.S. 201 Tota	l: \$396,590
24	Queens	Q206		P.S. 20	6			
					DSF0001024096	State of Good Repair - System Replacements - Exterior Masonry	2026	3,443,141
						Exterior:Areaway		
						Exterior:Chimney Exterior:Exterior Walls		
					DSF0001024095	State of Good Repair - System Replacements - Parapets Exterior:Coping	2026	2,384,332
						Exterior:Parapets		
					DSF0001024094	State of Good Repair - System Replacements - Roofs Exterior:Roof:Roofing	2026	4,533,722
						Exterior:Roof:Specialties		
							P.S. 206 Total:	\$10,361,195
24	Queens	Q220		P.S. 22	D			
					DSF0001075115	State of Good Repair - System Replacements - Exterior Masonry	2026	1,878,440
						Exterior:Chimney		
						Exterior:Exterior Walls		
						Exterior:Louver		
						Other		
			Q220		DSF0001087539	IP Surveillance Camera Installation	2026	400,000
							P.S. 220 Total:	\$2,278,440
24	Queens	Q470		JAMAI	CAHS			

City Council District	Borough	Building ID	Org ID	School	Project #	Description	FY - Construction Start	Total
					DSF0001076297	State of Good Repair - Building Upgrade - Flood Elimination	2025	2,243,894
						Interior:Structural:Foundation Walls		
						Interior:Structural:Vaults-Bunkers		
							JAMAICA HS Total:	\$2,243,894
24	Queens	Q515		TOWNS	END HARRIS HS			
					DSF0001111682	State of Good Repair - System Replacements - Cafeteria / Multipurpose Room Upgrade	2025	666,666
						TOWNSI	END HARRIS HS Total:	\$666,666
24	Queens	Q680		YOUNG	WOMENS' LEADER	RSHIP SCHOOL		
					DSF0001076715	State of Good Repair - Building Upgrade - Climate Control	2025	12,130,326
						Climate Control System		
					DSF0001104663	State of Good Repair - Building Upgrade - Low-Voltage Electrical System	2025	1,667,647
						Auxiliary Signal/Bell System		
						Fire Alarm System		
						Public Address System		
					DSF0000999284	State of Good Repair - System Replacements - Exterior Masonry	2025	1,912,539
						Exterior:Exterior Walls		
					DSF0001025878	State of Good Repair - System Replacements - Roofs Exterior:Plaza Deck	2025	1,728,383
						Exterior:Roof:Roofing		
						Exterior:Roof:Specialties		
								\$17 /38 80

YOUNG WOMENS' LEADERSHIP SCHOOL Total: \$17,438,895

City Council District	Borough	Building ID	Org ID	School	Project #	Description	FY - Construction Start	Total
25	Queens	Q089		P.S. 89				
				DS	SF0001111821	State of Good Repair - Building Upgrade - Flood Elimination	2026	2,708,766
				DS	SF0001111820	State of Good Repair - System Replacements - Exterior Masonry	2026	1,096,864
				DS	SF0001072709	State of Good Repair - System Replacements - Roofs Exterior:Plaza Deck Exterior:Roof:Roofing	2026	2,168,901
				DS	SF0001111800	State of Good Repair - System Replacements - Ventilation	2025	1,390,326
				DS	SF0001111822	State of Good Repair - System Replacements - Windows	2026	8,384,396
							P.S. 89 Total:	\$15,749,253
25	Queens	Q145		I.S. 145				
			Q145	DS	SF0001111666	State of Good Repair - System Replacements - Cafeteria / Multipurpose Room Upgrade	2026	666,666
							I.S. 145 Tota	I: \$666,666
25	Queens	Q149		P.S. 149				
				DS	SF0001111768	State of Good Repair - Building Upgrade - Flood Elimination	2025	2,415,967
				DS	SF0001023093	State of Good Repair - System Replacements - Exterior Masonry Exterior:Areaway	2025	8,186,502
						Exterior:Exterior Walls		
				DS	SF0001023092	State of Good Repair - System Replacements - Parapets	2025	5,855,524

City Council District	Borough	Building ID	Org ID	School	Project #	Description	FY - Construction Start	Total
						Exterior:Coping Exterior:Parapets		
				D	SF0001111770	State of Good Repair - System Replacements - Paved Area - Concrete	2025	714,550
				D	SF0001023091	State of Good Repair - System Replacements - Roofs Exterior:Roof:Roofing Exterior:Roof:Specialties	2025	4,230,943
				D	SF0001111769	State of Good Repair - System Replacements - Windows	2025	8,825,865
							P.S. 149 Total:	\$30,229,351
25	Queens	Q152		P.S. 152				
				D	SF0001023146	State of Good Repair - Building Upgrade - Low-Voltage Electrical System	2026	1,136,812
						Fire Alarm System		
				D	SF0001023154	State of Good Repair - System Replacements - Exterior Masonry	2026	495,362
						Exterior:Chimney Exterior:Exterior Walls		
				D	SF0001023153	State of Good Repair - System Replacements - Parapets Exterior:Coping Exterior:Parapets	2026	1,373,508
				D	SF0000997323	State of Good Repair - System Replacements - Roofs Exterior:Roof:Roofing	2026	6,020,719
				D	SF0001023158	State of Good Repair - System Replacements - Ventilation	2025	5,483,092
						Ventilation:Exhaust Fan		

City Council District	Borough	Building ID	Org ID	School	Project #	Description	FY - Construction Start	Total
					DSF0001034309	State of Good Repair - System Replacements - Windows Exterior:Windows	2026	852,070
			Q152		DSF0001087525	<i>Other</i> IP Surveillance Camera Installation	2026	450,000
							P.S. 152 Total:	\$15,811,563
25	Queens	Q222		P.S. 222	2 (ECC)			
						Other		
			Q222		DSF0001087541	IP Surveillance Camera Installation	2026	325,000
							P.S. 222 (ECC) Total	\$325,000
25	Queens	Q455		NEWTO	WN HS			
			Q455		DSF0001112296	Educational Enhancements - Educational Enhancements - Room Conversions / Partitioning	2026	1,019,700
					DSF0001112297	Educational Enhancements - Educational Enhancements - Room Conversions / Partitioning Accessibility	2026	50,000
						Ν	EWTOWN HS Total:	\$1,069,700
25	Queens	Q744		ELMHU	RST EDUCATIONA	L CAMPUS		
			Q744		DSF0001111688	State of Good Repair - System Replacements - Cafeteria / Multipurpose Room Upgrade	2025	666,666
			Q744		DSF0001112291	System Expansion - New Construction-Additional Capacity - Capacity - Interior Modernization Accessibility	2025	50,000
						ELMHURST EDUCATI	ONAL CAMPUS Total	\$716,666

ELMHURST EDUCATIONAL CAMPUS Total: \$716,666

City Council District	Borough	Building ID	Org ID	School	Project #	Description	FY - Construction Start	Total
26	Queens	Q012		P.S. 12				
						Other		
			Q012	D	SF0001087489	IP Surveillance Camera Installation	2025	345,347
							P.S. 12 Total:	\$345,347
26	Queens	Q125		I.S. 125				
				D	SF0001073391	State of Good Repair - Building Upgrade - Flood Elimination	2026	1,656,897
						Drain/Waste/Vent and Storm System:Sump Pump		
						Interior:Structural:Foundation Walls		
						Interior:Structural:Vaults-Bunkers		
							I.S. 125 Total:	\$1,656,897
26	Queens	Q150		P.S. 150				
			Q150	D	SF0001113862	System Expansion - New Physical Education Facilities - Playgrounds	2026	2,350,000
						Other		
			Q150	D	SF0001087524	IP Surveillance Camera Installation	2025	324,839
							P.S. 150 Total:	\$2,674,839
26	Queens	Q166		P.S. 166				
						Other		
			Q166	D	SF0001087528	IP Surveillance Camera Installation	2025	392,430
							P.S. 166 Total:	\$392,430
26	Queens	Q204		I.S. 204				

City Council District	Borough	Building ID	Org ID	School Project #	Description	FY - Construction Start	Total
			Q204	DSF0001111665	State of Good Repair - System Replacements - Cafeteria / Multipurpose Room Upgrade	2025	666,666
						I.S. 204 Total:	\$666,666
26	Queens	Q404		HUNTERS POINT CAMPUS			
			Q301	DSF0001113723	State of Good Repair - System Replacements - Cafeteria / Multipurpose Room Upgrade	2025	666,666
					HUNTERS	POINT CAMPUS Total:	\$666,666
26	Queens	Q570		FRANK SINATRA HIGH SCH	IOOL		
				DSF0001104493	State of Good Repair - System Replacements - Toilets - Students	2025	79,322
					FRANK SINATE	A HIGH SCHOOL Total	\$79,322
26	Queens	Q600		QUEENS VOC HS			
			Q600	DSF0001111734	State of Good Repair - System Replacements - Cafeteria / Multipurpose Room Upgrade	2026	684,000
				DSF0001132277	State of Good Repair - System Replacements - Heating Plant Upgrade	2026	200,000
					Q	UEENS VOC HS Total:	\$884,000
26	Queens	Q610		AVIATION HS			
				DSF0001035198	State of Good Repair - Building Upgrade - Climate Control	2025	6,516,707
				DSF0001132293	State of Good Repair - Building Upgrade - Elevators and Escalators	2025	477,060
						AVIATION HS Total:	\$6,993,767
26	Queens	Q725		HS FOR INFORMATION TEC	СН		

City Counci District	l Borough	Building ID	Org ID	School	Project #	Description		FY - Construction Start	Total
				DS	F0001104784	State of Good Repair - Building Upg Escalators	rade - Elevators and	2025	64,632
							HS FOR INFORM	ATION TECH Total:	\$64,632
26	Queens	Q735		QUEENS H	IIGH SCHOOL CO	OMPLEX			
			Q299	DS	F0001087545	<i>Other</i> IP Surveillance Camera Installation		2025	505,365
							QUEENS HIGH SCHOOL	COMPLEX Total:	\$505,365

CC26-3

City Council District	Borough	Building ID	Org ID	School	Project #	Description	FY - Construction Start	n Total
27	Queens	Q008		J.H.S. 8				
				[DSF0001099048	State of Good Repair - Building Upgrade - Flood Elimination	2026	2,712,884
						Interior:Structural:Foundation Walls		
						Interior:Structural:Vaults-Bunkers		
				[DSF0001099053	State of Good Repair - System Replacements - Exterior Masonry	2026	4,376,543
						Exterior:Areaway		
						Exterior:Exterior Soffits		
						Exterior:Exterior Walls		
				[DSF0001099052	State of Good Repair - System Replacements - Parapets Exterior:Parapets	2026	1,584,123
				[DSF0001071341	State of Good Repair - System Replacements - Roofs Exterior:Roof:Roofing	2026	7,678,768
						Exterior:Roof:Specialties		
							J.H.S. 8 Total:	\$16,352,318
27	Queens	Q034		P.S. 34				
						Other		
			Q034	[DSF0001087495	IP Surveillance Camera Installation	2026	400,000
							P.S. 34 Tota	l: \$400,000
27	Queens	Q037		P.S. 37				
			Q037	[DSF0001112050	Educational Enhancements - Educational Enhancements - Room Conversions / Partitioning	2025	537,526
			Q037	I	DSF0001112057	Educational Enhancements - Educational Enhancements	2025	140,532

City Council District	Borough	Building ID	Org ID	School F	Project #	Description	FY - Construction Start	Total
						- Room Conversions / Partitioning Accessibility		
07	0	0110		D.0.440			P.S. 37 Total:	\$678,058
27	Queens	Q118		P.S. 118		04		
			Q118	DSF000	1087517	<i>Other</i> IP Surveillance Camera Installation	2026	400,000
							P.S. 118 Total:	\$400,000
27	Queens	Q192		I.S. 192				
			Q192	DSF000	1112053	Educational Enhancements - Educational Enhancements - Room Conversions / Partitioning	2025	968,844
			Q192	DSF000	1112059	Educational Enhancements - Educational Enhancements - Room Conversions / Partitioning Accessibility	2026	202,404
							I.S. 192 Total:	\$1,171,248
27	Queens	Q490		CAMPUS MAGN	ET HS (JAC	KSON)		
			Q498	DSF000	1113961	Educational Enhancements - Educational Enhancements - Room Conversions / Partitioning	2026	888,375
			Q243	DSF000	1113962	Educational Enhancements - Educational Enhancements - Room Conversions / Partitioning	2026	1,042,875
			Q313	DSF000	1113963	Educational Enhancements - Educational Enhancements - Room Conversions / Partitioning	2026	1,042,875
			Q313	DSF000	1113964	Educational Enhancements - Educational Enhancements - Room Conversions / Partitioning Accessibility	2026	50,000
			Q243	DSF000	1113965	Educational Enhancements - Educational Enhancements - Room Conversions / Partitioning	2026	50,000

City Council		Building				FY - Construction	
District	Borough	ID O	org ID Schoo	ol Project #	Description	Start	Total
					Accessibility		
		C	2498	DSF0001113966	Educational Enhancements - Educational Enhancements - Room Conversions / Partitioning Accessibility	2026	50,000
		C	Q492	DSF0001113967	System Expansion - New Construction-Additional Capacity - Capacity - Interior Modernization Accessibility	2026	50,000
					CAMPUS MAGNET HS (JACKSON) Total:	\$3,174,125

City Council District	Borough	Building ID	Org ID	School Project #	Description	FY - Construction Start	Total
	Dorougii	10	ergib			oturt	- Otal
28	Queens	Q030		P.S. 30			
					Other		
			Q354	DSF0001087492	IP Surveillance Camera Installation	2025	380,455
						P.S. 30 Total	: \$380,455
28	Queens	Q040		P.S. 40			
				DSF0001021119	State of Good Repair - System Replacements - Roofs Exterior:Roof:Roofing	2025	7,279,517
				DSF0001112190	State of Good Repair - System Replacements - Windows	2025	10,839,300
						P.S. 40 Total:	\$18,118,817
28	Queens	Q045		P.S. 45			
				DSF0001112202	System Expansion - New Physical Education Facilities - Playgrounds	2025	1,208,308
					Other		
			Q045	DSF0001087497	IP Surveillance Camera Installation	2026	375,000
						P.S. 45 Total:	\$1,583,308
28	Queens	Q072		J.H.S. 72			
			Q072	DSF0001113715	State of Good Repair - System Replacements - Toilets - Students	2025	200,000
						J.H.S. 72 Total	: \$200,000
28	Queens	Q080		P.S. 80			
					Other		

City Council District	Borough	Building ID	Org ID	School Project #	Description	FY - Construction Start	Total
			Q080	DSF0001087506	IP Surveillance Camera Installation	2026	425,000
						P.S. 80 Total:	\$425,000
28	Queens	Q100		P.S. 100			
					Other		
			Q100	DSF0001087512	IP Surveillance Camera Installation	2026	425,000
						P.S. 100 Total:	\$425,000
28	Queens	Q121		P.S. 121			
					Other		
			Q121	DSF0001087518	IP Surveillance Camera Installation	2026	400,000
						P.S. 121 Total:	\$400,000
28	Queens	Q140		P.S. 140			
					Other		
			Q140	DSF0001087523	IP Surveillance Camera Installation	2025	383,671
						P.S. 140 Total:	\$383,671
28	Queens	Q226		I.S. 226			
				DSF0001024419	State of Good Repair - System Replacements - Roofs Exterior:Roof:Roofing	2025	553,168
					Exterior:Roof:Specialties		
				DSF0000998503	State of Good Repair - System Replacements - Ventilation	2025	8,445,768
						I.S. 226 Total:	\$8,998,936

City Council		Building					FY - Construction	
District	Borough	ID	Org ID	School	Project #	Description	Start	Total
28	Queens	Q400		AUGUST M	ARTIN HS			
			Q400	DS	F0001112193	Educational Enhancements - Educational Enhancements - Room Conversions / Partitioning	2026	1,697,668
			Q400	DS	F0001112194	Educational Enhancements - Educational Enhancements - Room Conversions / Partitioning Accessibility	2026	50,000
						AUGUST M	ARTIN HS Total:	\$1,747,668

City Council	Densuel	Building	0	Cabaal D	Due is at #	Description	FY - Construction	Tetel
District	Borough	ID	Org ID	School F	Project #	Description	Start	Total
29	Queens	Q051		P.S. 51 (ECC)				
				DSF000	1099784	State of Good Repair - System Replacements - Heating Plant Upgrade	2025	75,560
			Q051	DSF000 ²	1087498	Other IP Surveillance Camera Installation	2026	300,000
							P.S. 51 (ECC) Total:	\$375,560
29	Queens	Q054		P.S. 54				
						Other		
			Q054	DSF000 ²	1087500	IP Surveillance Camera Installation	2026	350,000
							P.S. 54 Total:	\$350,000
29	Queens	Q055		P.S. 55				
						Other		
			Q055	DSF000 ²	1087501	IP Surveillance Camera Installation	2026	375,000
							P.S. 55 Total:	\$375,000
29	Queens	Q090		P.S. 90				
						Other		
			Q090	DSF000 ²	1087510	IP Surveillance Camera Installation	2026	425,000
							P.S. 90 Total:	\$425,000
29	Queens	Q101		P.S. 101				
			Q101	DSF0001	1087513	<i>Other</i> IP Surveillance Camera Installation	2026	375,000

City Council District	Borough	Building ID	Org ID	School Project #	Description	FY - Construction Start	Total
						P.S. 101 Total:	\$375,000
29	Queens	Q157		J.H.S. 157			
			Q157	DSF0001111669	State of Good Repair - System Replacements - Cafeteria / Multipurpose Room Upgrade	2025	666,666
						J.H.S. 157 Total:	\$666,666
29	Queens	Q175		P.S. 175			
					Other		
			Q175	DSF0001087530	IP Surveillance Camera Installation	2026	425,000
						P.S. 175 Total:	\$425,000
29	Queens	Q254		P.S. 254			
					Other		
			Q254	DSF0001087543	IP Surveillance Camera Installation	2025	392,913
						P.S. 254 Total:	\$392,913
29	Queens	Q440		FOREST HILLS HS			
				DSF0001103972	State of Good Repair - System Replacements - Roofs Exterior:Roof:Roofing	2025	14,770,480
					FOREST	HILLS HS Total:	\$14,770,480
29	Queens	Q686		METROPOLITAN AVENUE	CAMPUS		
			Q686	DSF0001111668	State of Good Repair - System Replacements - Cafeteria / Multipurpose Room Upgrade	2025	1,179,666
					METROPOLITAN AVEN	JE CAMPUS Total:	\$1,179,666

City Council		Building					FY - Construction	
District	Borough	ID	Org ID	School	Project #	Description	Start	Total
30	Queens	Q005		I.S. 5				
			Q005		DSF0001111737	State of Good Repair - System Replacements - Cafeteria / Multipurpose Room Upgrade	2025	666,666
							I.S. 5 Total:	\$666,666
30	Queens	Q049		P.S. 49				
					DSF0001111733	State of Good Repair - System Replacements - Kitchen Areas	2026	825,000
							P.S. 49 Total:	\$825,000
30	Queens	Q058		P.S. 58				
					DSF0001099901	State of Good Repair - System Replacements - Heating Plant Upgrade	2026	255,163
						Gas Service: Gas Meter Room Exhaust Fan		
						Heating Plant:Boiler Auxiliaries		
						Heating Plant:Boiler System		
						Heating Plant:Fuel System		
						Heating:Unit Heater/Cabinet Heater		
							P.S. 58 Total:	\$255,163
30	Queens	Q071		P.S. 71				
			Q071		DSF0001112052	Educational Enhancements - Educational Enhancements - Room Conversions / Partitioning	2025	810,646
			Q071		DSF0001112056	Educational Enhancements - Educational Enhancements - Room Conversions / Partitioning Accessibility Other	2025	153,402

City Council District	Borough	Building ID	Org ID	School	Project #	Description	FY - Construction Start	Total
			Q071		DSF0001087504	IP Surveillance Camera Installation	2025	549,860
00	0	0070		10.70			P.S. 71 Total:	\$1,513,908
30	Queens	Q073	Q073	I.S. 73	DSF0000912583	State of Good Repair - Building Upgrade - Low-Voltage Electrical System	2026	1,460,925
							I.S. 73 Total:	\$1,460,925
30	Queens	Q087		P.S. 87				
					DSF0001072671	State of Good Repair - System Replacements - Exterior Masonry	2026	7,930,902
						Exterior:Areaway		
						Exterior:Exterior Walls		
					DSF0001111781	State of Good Repair - System Replacements - Roofs	2026	2,726,096
							P.S. 87 Total:	\$10,656,998
30	Queens	Q093		I.S. 93				
			Q093		DSF0001111745	State of Good Repair - System Replacements - Cafeteria / Multipurpose Room Upgrade	2025	666,666
							I.S. 93 Tota	I: \$666,666
30	Queens	Q485		GROVE	R CLEVELAND HS			
			Q485		DSF0001112176	Educational Enhancements - Educational Enhancements - Room Conversions / Partitioning	2025	1,079,620
			Q485		DSF0001112177	Educational Enhancements - Educational Enhancements - Room Conversions / Partitioning Accessibility	2025	197,803

GROVER CLEVELAND HS Total: \$1,277,423

City Council District	Borough	Building ID	Org ID	School	Project #	Description	FY - Construction Start	Total
30	Queens	Q585		MASPETH	HIGH SCHOOL			
			Q585	DS	SF0001111739	State of Good Repair - System Replacements - / Multipurpose Room Upgrade	Cafeteria 2025	666,666
							MASPETH HIGH SCHOOL Total:	\$666,666

City Council District	Borough	Building ID	Org ID	School	Project #	Description	FY - Construction Start	Total
31	Queens	Q038		P.S. 38				
			Q038		DSF0001099601	State of Good Repair - System Replacements - Kitchen Areas	2025	104,272
						Other		
			Q038		DSF0001087496	IP Surveillance Camera Installation	2026	325,000
							P.S. 38 Total:	\$429,272
31	Queens	Q042		P.S. 42				
					DSF0001113860	State of Good Repair - System Replacements - Toilets - Students	2025	200,000
							P.S. 42 Total:	\$200,000
31	Queens	Q052		P.S. 52				
						Other		
			Q052		DSF0001087499	IP Surveillance Camera Installation	2026	400,000
							P.S. 52 Total:	\$400,000
31	Queens	Q053		I.S. 53				. ,
			Q053		DSF0001111681	State of Good Repair - System Replacements - Cafeteria / Multipurpose Room Upgrade	2025	666,666
							I.S. 53 Total:	\$666,666
31	Queens	Q104		P.S. 104	L			·
						Other		
			Q104		DSF0001087514	IP Surveillance Camera Installation	2026	400,000
							P.S. 104 Total:	\$400,000
31	Queens	Q105		P.S. 105	5			

City Council		Building				FY - Construction	
District	Borough	ID	Org ID	School Project #	Description	Start	Total
			Q105	DSF0001111646	State of Good Repair - System Replacements - Toilets - Students	2025	200,000
				DSF0001128534	System Expansion - New Physical Education Facilities - Playgrounds	2025	772,500
					Site:Playgrounds:Play Equipment		
					Site:Playgrounds:Safety Surfacing		
						P.S. 105 Total:	\$972,500
31	Queens	Q106		P.S. 106			
					Other		
			Q106	DSF0001087515	IP Surveillance Camera Installation	2026	300,000
							<u> </u>
	_	_				P.S. 106 Total:	\$300,000
31	Queens	Q132		P.S. 132			
					Other		
			Q132	DSF0001087519	IP Surveillance Camera Installation	2026	375,000
						P.S. 132 Total:	\$375,000
31	Queens	Q181		P.S. 181			
				DSF0001129980	State of Good Repair - System Replacements - Heating Plant Upgrade	2026	200,000
						P.S. 181 Total:	\$200,000
31	Queens	Q183		P.S. 183			
				DSF0001102243	State of Good Repair - Building Upgrade - Flood Elimination	2026	2,458,649
					Interior:Structural:Foundation Walls		
				DSF0001102244	State of Good Repair - System Replacements - Roofs Exterior:Roof:Roofing	2026	5,893,672

City Council District	Borough	Building ID	Org ID	School Project #	Description	FY - Construction Start	Total
						P.S. 183 Total:	\$8,352,321
31	Queens	Q195		P.S. 195			
					Other		
			Q195	DSF0001087532	IP Surveillance Camera Installation	2026	400,000
						P.S. 195 Total:	\$400,000
31	Queens	Q215		P.S. 215			
					Other		
			Q362	DSF0001087538	IP Surveillance Camera Installation	2025	358,093
						P.S. 215 Total:	\$358,093
31	Queens	Q420		SPRINGFIELD GARDENS H	IS		
			Q272	DSF0001112294	Educational Enhancements - Educational Enhancements - Room Conversions / Partitioning	2025	877,949
			Q272	DSF0001112295	Educational Enhancements - Educational Enhancements - Room Conversions / Partitioning	2026	165,804
				DSF0001103859	Accessibility State of Good Repair - System Replacements - Cafeteria / Multipurpose Room Upgrade	2025	540,202
					SPRINGFIELD G	ARDENS HS Total:	\$1,583,955
31	Queens	Q465		FAR ROCKAWAY HS			
			Q309	DSF0001113892	Educational Enhancements - Educational Enhancements - Room Conversions / Partitioning	2026	965,625
			Q309	DSF0001113903	Educational Enhancements - Educational Enhancements - Room Conversions / Partitioning	2026	50,000
				DSF0001104185	Accessibility State of Good Repair - Building Upgrade - Low-Voltage Electrical System	2026	3,805,496

City Council District	Borough	Building ID	Org ID	School	Project #	Description	FY - Construction Start	Total
						Auxiliary Signal/Bell System		
						Fire Alarm System		
			Q309	I	DSF0001112292	System Expansion - New Construction-Additional Capacity - Capacity - Interior Modernization	2025	234,257
			Q302	I	DSF0001113901	Accessibility System Expansion - New Construction-Additional Capacity - Capacity - Interior Modernization	2026	50,000
						Accessibility		
							FAR ROCKAWAY HS Total:	\$5,105,378

City Council		Building				FY - Construction	
District	Borough	ID	Org ID	School Project #	Description	Start	Total
32	Queens	Q060		P.S. 60			
					Other		
			Q060	DSF0001087502	IP Surveillance Camera Installation	2026	425,000
						P.S. 60 Total:	\$425,000
32	Queens	Q064		P.S. 64			
					Other		
			Q064	DSF0001087503	IP Surveillance Camera Installation	2026	375,000
						P.S. 64 Total:	\$375,000
32	Queens	Q113		P.S./I.S. 113			
				DSF0001022372	State of Good Repair - System Replacements - Exterior Masonry	2025	3,810,282
					Exterior:Areaway		
					Exterior:Exterior Walls		
				DSF0001111773	State of Good Repair - System Replacements - Roofs	2025	1,249,064
						P.S./I.S. 113 Total:	\$5,059,346
32	Queens	Q137		M.S. 137			
			Q137	DSF0001111670	State of Good Repair - System Replacements - Cafeteria / Multipurpose Room Upgrade	2025	666,666
						M.S. 137 Total:	\$666,666
32	Queens	Q202		I.S. 202			
				DSF0000949223	State of Good Repair - Building Upgrade - Flood Elimination	2025	3,102,004

City Council District	Borough	Building ID	Org ID	School	Project #	Description	FY - Construction Start	n Total
						DRAIN/WASTE/VENT AND STORM SYSTEM: Sump Pump INTERIOR:STRUCTURAL:FOUNDATION WALLS		
				DS	F0000949227	State of Good Repair - System Replacements - Exterior Masonry EXTERIOR:AREAWAY EXTERIOR:CHIMNEY EXTERIOR:EXTERIOR WALLS	2025	6,711,838
				DS	F0000949226	State of Good Repair - System Replacements - Parapets EXTERIOR:PARAPETS	2025	970,832
				DS	F0001024041	State of Good Repair - System Replacements - Paved Area - Concrete Site:Paving:Site Sidewalks & Walkways:Concrete	2025	723,426
				DS	F0000949225	State of Good Repair - System Replacements - Roofs EXTERIOR:ROOF:Roofing EXTERIOR:ROOF:Specialties	2025	8,253,133
				DS	F0001035196	State of Good Repair - System Replacements - Windows	2025	7,052,197
32	Queens	Q207		P.S. 207			I.S. 202 Total:	\$26,813,430
					F0001111817	State of Good Repair - System Replacements - Exterior Masonry	2025	171,003
				DS	F0001074898	State of Good Repair - System Replacements - Roofs Exterior:Roof:Roofing	2025	4,713,694
							P.S. 207 Total:	\$4,884,697
32	Queens	Q225		P.S. 225				

City Council District	Borough	Building ID	Org ID	School	Project #	Description	FY - Constructior Start	ı Total
			Q318	l	DSF0001083931	Educational Enhancements - Educational Enhancements - Room Conversions / Partitioning	2025	511,552
			Q318	I	DSF0001083932	Educational Enhancements - Educational Enhancements - Room Conversions / Partitioning	2025	319,383
				I	DSF0001024400	State of Good Repair - System Replacements - Exterior Masonry	2025	1,947,948
						Exterior: Awnings and Canopies		
						Exterior:Chimney		
						Exterior:Exterior Walls		
				I	DSF0001024399	State of Good Repair - System Replacements - Parapets Exterior:Parapets	2025	2,150,893
				I	DSF0001024398	State of Good Repair - System Replacements - Roofs Exterior:Roof:Roofing	2025	6,521,679
						Exterior:Roof:Specialties		
				I	DSF0001111872	State of Good Repair - System Replacements - Windows	2025	4,336,685
							P.S. 225 Total:	\$15,788,140
32	Queens	Q262		P.S. 262				
				I	DSF0001087156	State of Good Repair - System Replacements - Electrification	2025	13,198,360
				I	DSF0001111920	State of Good Repair - System Replacements - Electrification	2025	2,193,408
						Roofs		
				I	DSF0001112092	State of Good Repair - System Replacements - Electrification	2025	891,735
						Low-Voltage Electrical System		
							P.S. 262 Total:	\$16.283.503

P.S. 262 Total: \$16,283,503

City Council		Building					FY - Construction	
District	Borough	ID	Org ID	School	Project #	Description	Start	Total
32	Queens	Q410		BEACH CH	ANNEL EDUCA	TIONAL CAMPUS		
				DS	F0000904102	State of Good Repair - System Replacements - Paved Area - Concrete SITE:PAVING:Site Sidewalks & Walkways:Concrete SITE:RETAINING WALLS SITE:STAIRS/RAMPS: EXTERIOR	2026	14,810,939
						BEACH CHANNEL EDUCATIONAL	CAMPUS Total:	\$14,810,939
32	Queens	Q486		DISTRICT 2	7 PRE-K CENTE	ER @ 160-06 CROSS BAY BOULEVARD		
				DS	F0001111913	State of Good Repair - System Replacements - Heating Plant Upgrade	2025	196,440
						DISTRICT 27 PRE-K CENTER @ 160-06 CROSS BAY	BOULEVARD Tota	al: \$196,440

City Council		Building				FY - Construction	
District	Borough	ID	Org ID	School Project #	Description	Start	Total
33	Brooklyn	K008		P.S. 8			
					Other		
			K008	DSF0001087363	IP Surveillance Camera Installation	2026	400,000
						P.S. 8 Total:	\$400,000
33	Brooklyn	K031		P.S. 31 (OLD 126)			
					Other		
			K031	DSF0001087373	IP Surveillance Camera Installation	2026	425,000
						P.S. 31 (OLD 126) Total:	\$425,000
33	Brooklyn	K034		P.S. 34			
					Other		
			K034	DSF0001087374	IP Surveillance Camera Installation	2026	325,000
						P.S. 34 Total:	\$325,000
33	Brooklyn	K038		P.S. 38			
					Other		
			K038	DSF0001087375	IP Surveillance Camera Installation	2025	292,615
						P.S. 38 Total:	\$292,615
33	Brooklyn	K110		P.S. 110			
					Other		
			K110	DSF0001087390	IP Surveillance Camera Installation	2026	400,000
						P.S. 110 Total:	\$400,000

City Council District	Borough	Building ID	Org ID	School Project #	Description	FY - Construction Start	Total
33	Brooklyn	K126		J.H.S. 126			
				DSF0001089744	State of Good Repair - Building Upgrade - Flood Elimination	2025	436,572
					Interior:Structural:Foundation Walls		
					Interior:Structural:Vaults-Bunkers		
			K126	DSF0001111712	State of Good Repair - System Replacements - Cafeteria / Multipurpose Room Upgrade	2025	666,666
				DSF0001089747	State of Good Repair - System Replacements - Exterior Masonry	2025	1,728,216
					Exterior:Areaway		
					Exterior:Chimney		
					Exterior:Exterior Soffits		
					Exterior:Exterior Walls		
					Exterior:Louver		
				DSF0001062004	State of Good Repair - System Replacements - Roofs Exterior:Roof:Roofing	2025	4,934,908
					Exterior:Roof:Specialties		
						J.H.S. 126 Total:	\$7,766,362
33	Brooklyn	K157		P.S. 157			
			K157	DSF0001083802	State of Good Repair - System Replacements - Kitchen Areas	2025	893,002
						P.S. 157 Total:	\$893,002
33	Brooklyn	K261		P.S. 261			
			K261	DSF0000872231	State of Good Repair - Building Upgrade - Flood Elimination	2025	1,450,810

City Council District	Borough	Building ID	Org ID	School Project #	Description	FY - Construction Start	Total
					DRAIN/WASTE/VENT AND STORM SYSTEM: Sump Pump		
					INTERIOR:STRUCTURAL:FOUNDATION WALLS		
					INTERIOR:STRUCTURAL:VAULTS-BUNKERS		
			K261	DSF0001035191	State of Good Repair - Rehabilitation of Physical Education Facilities - Playground Redevelopment	2025	1,463,699
			K261	DSF0001083690	State of Good Repair - Rehabilitation of Physical Education Facilities - Playground Redevelopment Accessibility	2025	164,638
			K369	DSF0000895047	State of Good Repair - System Replacements - Parapets EXTERIOR:PARAPETS	2025	1,808,312
			K261	DSF0000895046	State of Good Repair - System Replacements - Roofs EXTERIOR:ROOF:Roofing	2025	2,561,062
				DSF0000940371	System Expansion - New Physical Education Facilities - Playgrounds	2025	1,335,102
					SITE:PAVING:Student Use:Asphalt		
					SITE:PLAYGROUNDS:Play Equipment		
						P.S. 261 Total:	\$8,783,623
33	Brooklyn	K380		P.S. 380			
			K380	DSF0001113831	System Expansion - New Physical Education Facilities - Playgrounds	2026	2,350,000
						P.S. 380 Total:	\$2,350,000
33	Brooklyn	K610		AUTOMOTIVE TRADES VO	C HS		
			K610	DSF0001111713	State of Good Repair - System Replacements - Cafeteria / Multipurpose Room Upgrade	2025	666,666
				DSF0001111695	State of Good Repair - System Replacements - Kitchen	2026	825,000

City Council		Building					FY - Construction	
District	Borough	ID	Org ID	School	Project #	Description	Start	Total
						Areas		
						AUTOMOTIVE TRAD	ES VOC HS Total:	\$1,491,666
33	Brooklyn	K805		WATERS E	DGE EDUCATIO	NAL COMPLEX		
				DS	F0001111708	State of Good Repair - System Replacements - Cafeteria / Multipurpose Room Upgrade	2026	566,666
				DS	F0001111697	State of Good Repair - System Replacements - Kitchen Areas	2026	825,000
						WATERS EDGE EDUCATIONAL	COMPLEX Total:	\$1,391,666

City Council		Building					FY - Construction	
District	Borough	ID	Org ID	School	Project #	Description	Start	Total
34	Brooklyn	K016		P.S. 16				
						Other		
			K016		DSF0001087368	IP Surveillance Camera Installation	2025	407,515
							P.S. 16 Total:	\$407,515
34	Brooklyn	K017		P.S. 17				
				l	DSF0001111710	State of Good Repair - System Replacements - Cafeteria / Multipurpose Room Upgrade	2026	566,666
							P.S. 17 Total:	\$566,666
34	34 Brooklyn	K018		P.S. 18				
	Diodityn					Other		
			K018	l	DSF0001087369	IP Surveillance Camera Installation	2026	300,000
							P.S. 18 Total:	\$300,000
34	Brooklyn	K019		P.S. 19				
						Other		
			K414	I	DSF0001087370	IP Surveillance Camera Installation	2026	425,000
							P.S. 19 Total:	\$425,000
34	Brooklyn	K050		J.H.S. 50)			
			K050	l	DSF0001111911	Educational Enhancements - Educational Enhancements - Room Conversions / Partitioning	2025	772,657
			K050	l	DSF0001111942	Educational Enhancements - Educational Enhancements - Room Conversions / Partitioning Accessibility	2025	191,336

City Council District	Borough	Building ID	Org ID	School Project #	Description	FY - Constructio Start	on Total
			K050	DSF0001111711	State of Good Repair - System Replacements - Cafeteria / Multipurpose Room Upgrade	2025	666,666
						J.H.S. 50 Tota	l: \$1,630,659
34	Brooklyn	K111		I.S. 111			
			КСВО	DSF0001089504	State of Good Repair - System Replacements - Heating Plant Upgrade	2026	79,684
						I.S. 111 T	otal: \$79,684
34	Brooklyn	K120		P.S. 120			
				DSF0000961143	Educational Enhancements - Educational Enhancements - Accessibility	2025	12,064,824
				DSF0001011242	Educational Enhancements - Educational Enhancements - Accessibility	2025	2,290,814
					Low-Voltage Electrical System Fire Alarm System		
					Public Address System		
				DSF0001011246	State of Good Repair - System Replacements - Exterior Masonry	2025	4,463,992
					Exterior:Areaway		
					Exterior:Chimney		
					Exterior:Exterior Walls		
				D050004044045	Exterior:Louver		
				DSF0001011245	State of Good Repair - System Replacements - Parapets Exterior:Coping	2025	3,533,214
					Exterior:Parapets		
				DSF0001011244	State of Good Repair - System Replacements - Roofs Exterior:Roof:Roofing	2025	3,337,998

City Council		Building				FY - Construction	
District	Borough	ID	Org ID	School Project #	Description	Start	Total
					Exterior:Roof:Specialties		
						P.S. 120 Total:	\$25,690,842
34	Brooklyn	K132		P.S. 132			
			K132	DSF0001089813	State of Good Repair - Building Upgrade - Low-Voltage Electrical System	2026	330,297
					Other		
			K132	DSF0001087397	IP Surveillance Camera Installation	2025	382,090
						P.S. 132 Total:	\$712,38
34 Br	Brooklyn	K147		P.S. 147			
			K147	DSF0001111714	State of Good Repair - System Replacements - Cafeteria / Multipurpose Room Upgrade	2026	566,666
				DSF0001062249	State of Good Repair - System Replacements - Floors Interior:Classrooms/Corridors/Admin Spaces:Floor Finish	2026	4,497,577
					Other		
			K147	DSF0001087401	IP Surveillance Camera Installation	2025	443,690
						P.S. 147 Total:	\$5,507,933
34	Brooklyn	K250		P.S. 250			
				DSF0001064233	State of Good Repair - System Replacements - Parapets Exterior:Parapets	2026	355,255
			K250	DSF0001087436	<i>Other</i> IP Surveillance Camera Installation	2026	425,000
						P.S. 250 Total:	\$780,255

City Council District	Borough	Building ID	Org ID	School Project #	Description	FY - Construction Start	Total
34	Brooklyn	K257		P.S. 257			
				DSF0001113453	Other Ansul Systems	2025	1,574,244
						P.S. 257 Total:	\$1,574,244
34	Brooklyn	K319		P.S. 319			
					Other		
			K319	DSF0001087450	IP Surveillance Camera Installation	2026	250,000
						P.S. 319 Total:	\$250,000
34	Brooklyn	K450		GRAND STREET CAMPUS	(OLD E.D.HS)		
				DSF0001112227	State of Good Repair - System Replacements - Kitchen Areas	2025	198,171
					GRAND STREET CAMPUS	(OLD E.D.HS) Total:	\$198,171
34	Brooklyn	K799		BROOKLYN EAST ALTERN	IATE LEARNING CENTER		
				DSF0001111848	Other IP Surveillance Camera Installation	2026	300,000
					BROOKLYN EAST ALTERNATE LEAR	NING CENTER Total:	\$300,000
34	Queens	Q081		P.S. 81			
					Other		
			Q081	DSF0001087507	IP Surveillance Camera Installation	2026	400,000
						P.S. 81 Total:	\$400,000
34	Queens	Q239		P.S. 239			

City Council District	Borough	Building ID	Org ID	School	Project #	Description	FY - Construction Start	Total
					DSF0001024634	State of Good Repair - System Replacements - Exterior Masonry	2026	2,270,810
						Exterior: Awnings and Canopies		
						Exterior:Exterior Soffits		
						Exterior:Exterior Walls		
							P.S. 239 Total:	\$2,270,810
34	Queens	Q245		P.S. 24	5 ECC (@ SENECA	AVE)		
					DSF0001075462	State of Good Repair - System Replacements - Electrification	2025	5,132,906
						Roofs Exterior:Roof:Roofing		
						Exterior:Roof:Specialties		
					DSF0001087155	State of Good Repair - System Replacements - Electrification	2025	6,090,049
						P.S. 245 ECC (@ SEI	NECA AVE) Total:	\$11,222,955
34	Queens	Q849		I.S. 77				
			Q077		DSF0001034708	System Expansion - New Physical Education Facilities - Playgrounds	2025	2,350,000
							I.S. 77 Total:	\$2,350,000

City Council		Building					FY - Construction	
District	Borough	ID	Org ID	School	Project #	Description	Start	Total
35	Brooklyn	K009		P.S. 9				
			K009		DSF0001034706	System Expansion - New Physical Education Facilities - Playgrounds	2026	2,350,000
						Other		
			K009		DSF0001087364	IP Surveillance Camera Installation	2025	242,730
							P.S. 9 Total:	\$2,592,730
35	Brooklyn	K011		P.S. 11				
			K011		DSF0001087366	<i>Other</i> IP Surveillance Camera Installation	2026	425,000
							P.S. 11 Total:	\$425,000
35	Brooklyn	K020		P.S. 20			1.0. 11 10101	φ+20,000
	,				DSF0001009788	State of Good Repair - System Replacements - Exterior Masonry	2025	4,680,338
						Exterior:Areaway		
						Exterior:Exterior Walls		
						Exterior:Louver		
					DSF0001009787	State of Good Repair - System Replacements - Parapets	2025	1,474,363
						Exterior:Coping		
					DSF0001009786	Exterior:Parapets	0005	
					D3F0001009760	State of Good Repair - System Replacements - Roofs Exterior:Roof:Roofing	2025	4,617,697
						Exterior:Roof:Specialties		
						······	PS 20 Total:	¢10 772 308

P.S. 20 Total: \$10,772,398

City Council District	Borough	Building ID	Org ID	School	Project #	Description	FY - Construction Start	n Total
35	Brooklyn	K067		P.S. 67				
					DSF0001034903	Educational Enhancements - Educational Enhancements - Accessibility	s 2026	15,028,293
					DSF0001061163	Educational Enhancements - Educational Enhancements - Accessibility	s 2026	2,250,096
						Low-Voltage Electrical System Auxiliary Signal/Bell System		
						Public Address System		
			K067		DSF0001088915	State of Good Repair - System Replacements - Heating Plant Upgrade	2026	91,717
							P.S. 67 Total:	\$17,370,106
35 Bro	Brooklyn	K085		P.S. 753	(OLD P85/STERLIN	NG HS)		
					DSF0001009292	Educational Enhancements - Educational Enhancements - Accessibility	s 2026	4,524,681
					DSF0001010675	State of Good Repair - System Replacements - Parapets Exterior:Coping	2026	3,235,424
						Exterior:Parapets		
					DSF0001010674	State of Good Repair - System Replacements - Roofs Exterior:Roof:Roofing	2026	4,024,244
						Exterior:Roof:Specialties		
						P.S. 753 (OLD P85/S	TERLING HS) Total:	\$11,784,349
35	Brooklyn	K241		P.S. 241	l			
						Other		
			K241		DSF0001087432	IP Surveillance Camera Installation	2025	309,330
							P.S. 241 Tota	l: \$309,330

City Council District	Borough	Building ID	Org ID	School Project #	Description	FY - Constructior Start	n Total
35	Brooklyn	K320		P.S. 375			
				DSF0001111724	State of Good Repair - System Replacements - Cafeteria / Multipurpose Room Upgrade	2025	666,666
				DSF0001111774	State of Good Repair - System Replacements - Exterior Masonry	2025	3,344,336
				DSF0001111776	State of Good Repair - System Replacements - Parapets	2025	1,439,870
				DSF0001065337	State of Good Repair - System Replacements - Roofs Exterior:Plaza Deck	2025	11,419,788
					Exterior:Roof:Roofing		
					Exterior:Roof:Specialties		
						P.S. 375 Total:	\$16,870,660
35	Brooklyn	K590		MIDDLE COLLEGE HS			
			K590	DSF0001111725	State of Good Repair - System Replacements - Cafeteria / Multipurpose Room Upgrade	2025	666,666
					MIDDLE	COLLEGE HS Tota	l: \$666,666
35	Brooklyn	K600		CLARA BARTON HS			
			K600	DSF0001111726	State of Good Repair - System Replacements - Cafeteria / Multipurpose Room Upgrade	2025	666,666
					CLAR	A BARTON HS Tota	II: \$666,666
35	Brooklyn	K813		DIST. OFFICE #13 (OLD 9	AX)		
				DSF0001067166	State of Good Repair - System Replacements - Exterior Masonry	2025	851,750
					Exterior:Exterior Walls		
					DIST. OFFICE	#13 (OLD 9 AX) Tota	l: \$851.750

DIST. OFFICE #13 (OLD 9 AX) Total: \$851,750

City Council		Building					FY - Construction	
District	Borough	ID	Org ID	School	Project #	Description	Start	Total
36	Brooklyn	K003		P.S. 3				
						Other		
			K003		DSF0001087360	IP Surveillance Camera Installation	2025	245,400
							P.S. 3 Total:	\$245,400
36	Brooklyn	K021		P.S. 21				
					DSF0001112373	System Expansion - New Physical Education Facilities - Playgrounds	2027	2,000,000
							P.S. 21 Total:	\$2,000,000
36	Brooklyn	K023		P.S. 23				
						Other		
			K023		DSF0001087372	IP Surveillance Camera Installation	2025	403,150
							P.S. 23 Total:	\$403,150
36	Brooklyn	K025		P.S. 25				
					DSF0000960720	System Expansion - New Physical Education Facilities - Playgrounds Accessibility	2025	462,963
						Accessibility	P.S. 25 Total:	\$462,963
36	Brooklyn	K026		P.S. 26			P.5. 25 Total:	φ 4 02,903
50	Brooklyn	1020	K026		DSF0001111720	State of Good Repair - System Replacements - Cafeteria / Multipurpose Room Upgrade	2025	666,666
							P.S. 26 Total:	\$666,666
36	Brooklyn	K033		I.S. 33				

City Council District	Borough	Building ID	Org ID	School	Project #	Description	FY - Construction Start	Total
			K368		DSF0001113786	Educational Enhancements - Educational Enhancements - School Improvement and Restructuring	2025	573,712
				I	DSF0001113717	Technology State of Good Repair - System Replacements - Toilets - Students	2025	200,000
							I.S. 33 Total:	\$773,712
36	Brooklyn	K044		P.S. 44				
				I	DSF0001088546	State of Good Repair - Building Upgrade - Flood Elimination	2026	2,390,650
						Interior:Structural:Foundation Walls		
						Other		
			K044	l	DSF0001087378	IP Surveillance Camera Installation	2026	425,000
							P.S. 44 Total:	\$2,815,650
36	Brooklyn	K057		J.H.S. 57	,			
			K057	I	DSF0001113785	Educational Enhancements - Educational Enhancements - School Improvement and Restructuring	2025	60,180
						Technology		
				[DSF0001010345	State of Good Repair - System Replacements - Exterior Masonry	2025	374,078
						Exterior:Areaway Exterior:Chimney		
						Exterior:Exterior Walls		
				I	DSF0001010344	State of Good Repair - System Replacements - Parapets	2025	1,293,447
						Exterior:Coping		.,,
						Exterior:Parapets		
				I	DSF0001061040	State of Good Repair - System Replacements - Paved	2025	198,499

City Council District	Borough	Building ID	Org ID	School	Project #	Description	FY - Construction Start	n Total
						Area - Concrete		
						Exterior:Loading Dock		
						Site:Paving:Site Sidewalks & Walkways:Concrete		
						Site:Paving:Student Non-Use:Concrete		
			K057		DSF0001088774	State of Good Repair - System Replacements - Toilets - Students	2025	200,000
					DSF0001085605	State of Good Repair - System Replacements - Windows	2025	8,483,774
							J.H.S. 57 Total:	\$10,609,978
36	Brooklyn	K059		P.S. 59				
					DSF0001088806	State of Good Repair - System Replacements - Exterior Masonry	2026	5,604,576
						Exterior:Areaway		
						Exterior: Awnings and Canopies		
						Exterior:Chimney		
						Exterior:Exterior Walls		
					DSF0001088805	State of Good Repair - System Replacements - Parapets Exterior:Parapets	2026	1,071,345
					DSF0001061068	State of Good Repair - System Replacements - Roofs Exterior:Roof:Roofing	2026	9,988,118
						Exterior:Roof:Specialties		
					DSF0001112243	State of Good Repair - System Replacements - Windows	2026	7,300,346
							P.S. 59 Total:	\$23,964,385
36	Brooklyn	K081		P.S. 81				
	-				DSF0001061328	State of Good Repair - Building Upgrade - Flood	2025	386,871

City Council District	Borough	Building ID	Org ID	School	Project #	Description	FY - Construction Start	Total
						Elimination		
						Interior:Structural:Foundation Walls		
				D	SF0001010644	State of Good Repair - System Replacements - Exterior Masonry	2025	1,538,858
						Exterior:Areaway		
						Exterior:Chimney		
						Exterior:Exterior Soffits		
						Exterior:Exterior Walls		
						Exterior:Louver		
				D	SF0001010642	State of Good Repair - System Replacements - Roofs Exterior:Roof:Roofing	2025	5,231,420
						Exterior:Roof:Specialties		
			K081	D	SF0001089077	State of Good Repair - System Replacements - Toilets - Students	2025	200,000
							P.S. 81 Total:	\$7,357,149
36	Brooklyn	K138		P.S. 138				
			K138	D	SF0001111722	State of Good Repair - System Replacements - Cafeteria / Multipurpose Room Upgrade	2025	666,666
							P.S. 138 Total:	\$666,666
36	Brooklyn	K243		P.S. 243				
			K243	D	SF0001113713	State of Good Repair - System Replacements - Cafeteria / Multipurpose Room Upgrade	2025	666,666
			K243	D	SF0001111643	State of Good Repair - System Replacements - Toilets - Students	2025	200,000
						Other		

City Council		Building	a 15			FY - Construction	
District	Borough	ID	Org ID	School Project #	Description	Start	Total
			K243	DSF0001087433	IP Surveillance Camera Installation	2025	324,627
						P.S. 243 Total:	\$1,191,293
36	Brooklyn	K258		I.S. 258			
			K140	DSF0001113712	State of Good Repair - System Replacements - Cafeteria / Multipurpose Room Upgrade	2025	666,666
						I.S. 258 Total:	\$666,666
36	Brooklyn	K262		P.S. 262			
	·			DSF0001119832	State of Good Repair - System Replacements - Toilets - Students	2025	200,000
					Other		
			K262	DSF0001087440	IP Surveillance Camera Installation	2026	425,000
						P.S. 262 Total:	\$625,000
36	Brooklyn	K308		P.S. 308			
				DSF0001120594	State of Good Repair - System Replacements - Toilets - Students	2025	200,000
				DSF0001036311	System Expansion - New Physical Education Facilities - Playgrounds	2025	3,544,412
						P.S. 308 Total:	\$3,744,412
36	Brooklyn	K335		P.S. 335			
			K335	DSF0001093164	State of Good Repair - System Replacements - Toilets - Students	2026	200,000
						P.S. 335 Total:	\$200,000
36	Brooklyn	K458		BOYS HS (OLD)			

City Council		Building					FY - Construction	
District	Borough	ID	Org ID	School	Project #	Description	Start	Total
				DS	F0001111707	State of Good Repair - System Replacements - Cafeteria / Multipurpose Room Upgrade	2025	666,666
			K553	DS	F0001083805	State of Good Repair - System Replacements - Kitchen Areas	2025	911,002
						BC	YS HS (OLD) Total:	\$1,577,668
36	Brooklyn	K625		ROBESON	HS COMP&BUS	GTC (A HML)		
			K122	DS	F0001113714	State of Good Repair - System Replacements - Cafeteria / Multipurpose Room Upgrade	2025	666,666
						ROBESON HS COMP&B	US TC (A HML) Total:	\$666,666
36	Brooklyn	K743		ADULT LR	NG CTR (OLD G	RLS HS)		
				DS	F0001111849	<i>Other</i> IP Surveillance Camera Installation	2026	400,000
						ADULT LRNG CTR (OLD GRLS HS) Total:	\$400,000

City Council District	Borough	Building ID	Org ID	School	Project #	Description	FY - Construction Start	Total
37	Brooklyn	K007		P.S. 7				
						Other		
			K004		DSF0001087362	IP Surveillance Camera Installation	2025	314,011
							P.S. 7 Total	: \$314,011
37	Brooklyn	K045		P.S. 45				
					DSF0000961141	Educational Enhancements - Educational Enhancements - Accessibility	2026	18,201,025
							P.S. 45 Total:	\$18,201,025
37	Brooklyn	K065		P.S. 65				
					DSF0001088868	State of Good Repair - Building Upgrade - Flood Elimination	2026	793,868
						Drain/Waste/Vent and Storm System:Sump Pump		
						Interior:Structural:Foundation Walls		
					DSF0001088870	State of Good Repair - System Replacements - Exterior Masonry	2025	4,454,184
						Exterior:Exterior Walls		
							P.S. 65 Total:	\$5,248,052
37	Brooklyn	K075		P.S. 75				
						Other		
			K075		DSF0001087383	IP Surveillance Camera Installation	2026	400,000
							P.S. 75 Total	: \$400,000
37	Brooklyn	K086		P.S. 86				
					DSF0001061379	State of Good Repair - Building Upgrade - Flood Elimination	2025	1,323,823

City Council District	Borough	Building ID	Org ID	School	Project #	Description	FY - Construction Start	Total
						Drain/Waste/Vent and Storm System:Sump Pump		
						Interior:Structural:Foundation Walls		
				[DSF0001010693	State of Good Repair - System Replacements - Exterior Masonry	2025	5,980,502
						Exterior:Areaway		
						Exterior:Exterior Walls		
				[DSF0001010692	State of Good Repair - System Replacements - Roofs Exterior:Roof:Roofing	2025	611,813
							P.S. 86 Total:	\$7,916,138
37	Brooklyn	K106		P.S. 106				
	-					Other		
			K106	[DSF0001087388	IP Surveillance Camera Installation	2026	425,000
							P.S. 106 Total:	\$425,000
37	Brooklyn	K116		P.S. 116				
						Other		
			K116	[OSF0001087392	IP Surveillance Camera Installation	2026	375,000
. <u> </u>								¢075 000
							P.S. 116 Total:	\$375,000
37	Brooklyn	K171		I.S. 171				
			K171	[DSF0001111731	State of Good Repair - System Replacements - Cafeteria / Multipurpose Room Upgrade	2025	666,666
							I.S. 171 Total:	\$666,666
37	Brooklyn	K214		P.S. 214				
						Other		
			K214	[DSF0001087426	IP Surveillance Camera Installation	2026	425,000

City Council District	Borough	Building ID	Org ID	School Project #	Description	FY - Construction Start	Total
						P.S. 214 Total:	\$425,000
37	Brooklyn	K298		P.S. 298			
			K298	DSF0001092696	State of Good Repair - System Replacements - Toilets - Students	2026	200,000
						P.S. 298 Total:	\$200,000
37	Brooklyn	K299		P.S. 299			
					Other		
			K299	DSF0001087446	IP Surveillance Camera Installation	2026	425,000
						P.S. 299 Total:	\$425,000
37	Brooklyn	K302		I.S. 302			
				DSF0001083707	Educational Enhancements - Educational Enhancements - Accessibility	2026	7,265,940
						I.S. 302 Total:	\$7,265,940
37	Brooklyn	K332		P.S. 332			
					Other		
			K401	DSF0001087452	IP Surveillance Camera Installation	2025	277,263
						P.S. 332 Total:	\$277,263
37	Brooklyn	K345		P.S. 345			
					Other		
			K345	DSF0001087453	IP Surveillance Camera Installation	2026	425,000
						P.S. 345 Total:	\$425,000
37	Brooklyn	K376		P.S. 376A			
					Other		

City Council District	Borough	Building ID	Org ID	School P	roject #	Description	FY - Construction Start	Total
			K376	DSF0001	087455	IP Surveillance Camera Installation	2026	400,000
							P.S. 376A Total:	\$400,000
37	Brooklyn	K377		P.S. 377				
			K377	DSF0001	112377	Educational Enhancements - Educational Enhancements - School Improvement and Restructuring Technology	2025	51,414
						Other		
			K377	DSF0001	087456	IP Surveillance Camera Installation	2026	450,000
							P.S. 377 Total:	\$501,414
37	Brooklyn	K384		P.S. 384				
				DSF0001	093397	State of Good Repair - System Replacements - Parapets Exterior:Parapets	2026	3,316,097
				DSF0001	014986	State of Good Repair - System Replacements - Roofs Exterior:Roof:Roofing Exterior:Roof:Specialties	2026	5,802,653
							P.S. 384 Total:	\$9,118,750
37	Brooklyn	K480		BUSHWICK EDUC		CAMPUS		<i>Q</i> (<i>q</i>),
-	,		K549	DSF0001	-	State of Good Repair - System Replacements - Heating Plant Upgrade	2026	768,143
						BUSHWICK EDUCATIO	NAL CAMPUS Total:	\$768,143
37	Brooklyn	K660		WILLIAM MAXWE	LL CTE H	S		
			K660	DSF0001	083800	State of Good Repair - System Replacements - Kitchen Areas	2025	1,985,797
						WILLIAM MAXW	ELL CTE HS Total:	\$1,985,797

City Council District	Borough	Building ID	Org ID	School	Project #	Description	FY - Construction Start	Total
38	Brooklyn	K001		P.S. 1				
	-				DSF0001034906	Educational Enhancements - Educational Enhancements - Accessibility	2026	10,272,318
					DSF0001083827	State of Good Repair - Building Upgrade - Low-Voltage Electrical System	2026	1,640,506
					DSF0001009411	State of Good Repair - System Replacements - Exterior Masonry Exterior:Chimney Exterior:Exterior Walls Exterior:Louver	2026	447,237
					DSF0001009410	State of Good Repair - System Replacements - Parapets Exterior:Coping Exterior:Parapets	2026	241,320
					DSF0001009409	State of Good Repair - System Replacements - Roofs Exterior:Roof:Roofing Exterior:Roof:Specialties	2026	3,339,505
							P.S. 1 Total:	\$15,940,886
38	Brooklyn	K024		P.S. 24				
					DSF0001088281	State of Good Repair - Building Upgrade - Flood Elimination	2026	2,682,193
						Drain/Waste/Vent and Storm System:Sump Pump Interior:Structural:Foundation Walls		
							P.S. 24 Total:	\$2,682,193
38	Brooklyn	K069		P.S. 69				
	2					Othor		

Other

City Council District	Borough	Building ID	Org ID	School	Project #	Description	FY - Construction Start	Total
			K069	<u> </u>	DSF0001087382	IP Surveillance Camera Installation	2025	230,673
							P.S. 69 Total	\$230,673
38	Brooklyn	K094		P.S. 94				
				I	DSF0001061493	State of Good Repair - Building Upgrade - Climate Control	2025	3,678,195
						Climate Control System		
				I	DSF0001061494	State of Good Repair - Building Upgrade - Low-Voltage Electrical System	2025	943,760
						Auxiliary Signal/Bell System		
						Public Address System		
				I	DSF0001010809	State of Good Repair - System Replacements - Ventilation	2025	7,397,444
							P.S. 94 Total:	\$12,019,399
38	Brooklyn	K124		P.S. 124				
				I	DSF0001089728	State of Good Repair - Building Upgrade - Flood Elimination	2026	1,139,027
						Drain/Waste/Vent and Storm System:Sump Pump		
						Interior:Structural:Foundation Walls		
				I	DSF0001111693	State of Good Repair - System Replacements - Kitchen Areas	2026	825,000
						Other		
			K124	I	DSF0001087394	IP Surveillance Camera Installation	2026	325,000
							P.S. 124 Total:	\$2,289,027
38	Brooklyn	K169		P.S. 169				

City Council District	Borough	Building ID	Org ID	School Project #	Description	FY - Construction Start	Total
			K169	DSF0001087411	<i>Other</i> IP Surveillance Camera Installation	2025	419,544
38	Brooklyn	K172		P.S. 172		P.S. 169 Total:	\$419,544
	,		K172	DSF0001087412	<i>Other</i> IP Surveillance Camera Installation	2026	350,000
38	Brooklyn	K200		P.S. 200		P.S. 172 Total:	\$350,000
	,		K200	DSF0001087422	<i>Other</i> IP Surveillance Camera Installation	2025	511,147
						P.S. 200 Total:	\$511,147
38	Brooklyn	K201	K201	I.S. 201 DSF0001111738	State of Good Repair - System Replacements - Cafeteria / Multipurpose Room Upgrade	2025	666,666
				DSF0001085174	State of Good Repair - System Replacements - Gymnasium Upgrade	2025	1,584,823
				DSF0001087170	State of Good Repair - System Replacements - Gymnasium Upgrade Accessibility	2025	147,410
38	Brooklyn	K204		P.S. 204		I.S. 201 Total:	\$2,398,899
50	BIOOKIYII	1/204	K204	DSF0001087423	<i>Other</i> IP Surveillance Camera Installation	2026	425,000

City Council District	Borough	Building ID	Org ID	School	Project #	Description	FY - Construction Start	Total
							P.S. 204 Total:	\$425,000
38	Brooklyn	K314		P.S. 314				
				DS	F0001112226	State of Good Repair - System Replacements - Kitchen Areas	2025	158,488
			K506	DS	F0001092926	State of Good Repair - System Replacements - Toilets - Students	2025	309,000
							P.S. 314 Total:	\$467,488
38	Brooklyn	K445		NEW UTRE	ECHT HS			
			K445	DS	F0001111740	State of Good Repair - System Replacements - Cafeteria / Multipurpose Room Upgrade	2025	666,666
						NEW	JTRECHT HS Total:	\$666,666
38	Brooklyn	K564		SUNSET P	ARK HS			
				DS	F0001111717	State of Good Repair - System Replacements - Cafeteria / Multipurpose Room Upgrade	2025	666,666
						CUNIC		¢666 666

SUNSET PARK HS Total: \$666,666

City Council		Building					FY - Construction	
District	Borough	ID	Org ID	School	Project #	Description	Start	Total
39	Brooklyn	K010		P.S. 10				
						Other		
			K010		DSF0001087365	IP Surveillance Camera Installation	2025	287,565
							P.S. 10 Total:	\$287,565
39	Brooklyn	K039		P.S. 39				
						Other		
			K039		DSF0001087376	IP Surveillance Camera Installation	2026	300,000
							P.S. 39 Total:	\$300,000
39	Brooklyn	K051		I.S. 51				
			K051		DSF0001111716	State of Good Repair - System Replacements - Cafeteria / Multipurpose Room Upgrade	2025	666,666
							I.S. 51 Total:	\$666,666
39	Brooklyn	K058		P.S. 58				
						Other		
			K058		DSF0001087381	IP Surveillance Camera Installation	2026	450,000
							P.S. 58 Total:	\$450,000
39	Brooklyn	K107		P.S. 10	7			
						Other		
			K107		DSF0001087389	IP Surveillance Camera Installation	2026	350,000
							P.S. 107 Total:	\$350,000

City Council District	Borough	Building ID	Org ID	School Project #	Description	FY - Construction Start	Total
39	Brooklyn	K130		P.S. 130			
			K130	DSF0001087395	<i>Other</i> IP Surveillance Camera Installation	2026	375,000
						P.S. 130 Total:	\$375,000
39	Brooklyn	K142		J.H.S. 142			
				DSF0001111715	State of Good Repair - System Replacements - Cafeteria / Multipurpose Room Upgrade	2025	666,666
						J.H.S. 142 Total:	\$666,666
39	Brooklyn	K154		P.S. 154			
					Other		
			K154	DSF0001087406	IP Surveillance Camera Installation	2026	350,000
						P.S. 154 Total:	\$350,000
39	Brooklyn	K179		P.S. 179			
					Other		
			K179	DSF0001087414	IP Surveillance Camera Installation	2025	323,977
						P.S. 179 Total:	\$323,977
39	Brooklyn	K230		P.S. 230			
					Other		
			K230	DSF0001087431	IP Surveillance Camera Installation	2025	368,944
						P.S. 230 Total:	\$368,944
39	Brooklyn	K293		I.S. 293			

City Council District	Borough	Building ID	Org ID	School Project #	Description	FY - Construction Start	Total
			K497	DSF0001111675	State of Good Repair - System Replacements - Cafeteria / Multipurpose Room Upgrade	2025	684,000
						I.S. 293 Total:	\$684,000
39	Brooklyn	K764		P.S. 372 ANNEX			
				DSF0001113766	State of Good Repair - System Replacements - Ventilation	2025	255,821
						P.S. 372 ANNEX Total:	\$255,821
39	Brooklyn	K834		P.S. 372 (OUR LADY OF PE	EACE)		
			K372	DSF0001083942	System Expansion - New Physical Education Facilities - Playgrounds	2025	886,253
					P.S. 372 (OUR LA	DY OF PEACE) Total:	\$886,253
39	Brooklyn	K845		P.S. 295			
				DSF0001111718	State of Good Repair - System Replacements - Cafeteria / Multipurpose Room Upgrade	2026	653,666
				DSF0001094998	State of Good Repair - System Replacements - Exterior Masonry Exterior:Chimney Exterior:Cornice Exterior:Exterior Walls	2026	4,825,095
				DSF0001111766	State of Good Repair - System Replacements - Roofs	2026	2,892,409
			K295	DSF0000991254	State of Good Repair - System Replacements - Ventilation Motor Starter/Contactor Ventilation:Exhaust Fan Ventilation:Metal Ductwork	2025	3,343,020

City Council District	Borough	Building ID	Org ID	School	Project #	Description	FY - Construction Start	Total
						Ventilation:Supply Fan		

P.S. 295 Total: \$11,714,190

City Council District	Borough	Building ID	Org ID	School Project #	Description	FY - Construction Start	Total
District	Borougn		OIGID		Description	Start	Total
40	Brooklyn	K006		P.S. 6			
				DSF0001112366	System Expansion - New Physical Education Facilities - Playgrounds	2026	2,000,000
					Other		
			K006	DSF0001087361	IP Surveillance Camera Installation	2026	400,000
						P.S. 6 Total:	\$2,400,000
40	Brooklyn	K061		I.S. 61			
			K061	DSF0001111721	State of Good Repair - System Replacements - Cafeteria / Multipurpose Room Upgrade	2025	666,666
						I.S. 61 Total:	\$666,666
40	Brooklyn	K091		P.S. 91			
					Other		
			K091	DSF0001087385	IP Surveillance Camera Installation	2025	354,338
						P.S. 91 Total:	\$354,338
40	Brooklyn	K139		P.S. 139			
				DSF0001062173	State of Good Repair - System Replacements - Exterior Masonry	2026	828,566
					Exterior:Areaway		
					Exterior:Exterior Walls		
					Other		
			K139	DSF0001087400	IP Surveillance Camera Installation	2025	421,741
						P.S. 139 Total:	\$1,250,307

City Council District	Borough	Building ID	Org ID	School Project #	Description	FY - Construction Start	Total
40	Brooklyn	K397		P.S. 397			
			K397	DSF0001087457	<i>Other</i> IP Surveillance Camera Installation	2026	325,000
						P.S. 397 Total:	\$325,000
40	Brooklyn	K399		P.S. 399			
					Other		
			K399	DSF0001087458	IP Surveillance Camera Installation	2026	325,000
						P.S. 399 Total:	\$325,000
40	Brooklyn	K465		ERASMUS HALL CAMPUS			
				DSF0001015450	State of Good Repair - Building Upgrade - Flood Elimination	2026	4,986,861
					Interior:Structural:Foundation Walls		
				DSF0001015455	State of Good Repair - System Replacements - Exterior Masonry	2026	31,798,518
					Exterior:Exterior Walls		
				DSF0001121709	State of Good Repair - System Replacements - Heating Plant Upgrade	2026	1,892,889
					Gas Service: Gas Distribution Piping		
					Gas Service: Gas Meter Room Exhaust Fan		
					Gas Service: Gas Meter Room Vent		
					Heating Plant:Boiler System		
					Heating Plant:Fuel System		
					Heating:Heating Coil in Ductwork		
					Heating:Radiator/Convector/Fin Tube		

City Council		Building					FY - Construction	
District	Borough	ID	Org ID	School	Project #	Description	Start	Total
						Heating:Unit Heater/Cabinet Heater		
				DS	SF0001015453	State of Good Repair - System Replacements - Parapets	2026	18,114,558
				DS	F0001015452	State of Good Repair - System Replacements - Roofs Exterior:Roof:Roofing	2026	12,913,309
				DS	SF0001087242	State of Good Repair - System Replacements - Windows	2026	10,621,879
						ERASMUS HALL	CAMPUS Total:	\$80,328,014
40	Brooklyn	K849		P.S. 134				
			K134	DS	SF0001087459	<i>Other</i> IP Surveillance Camera Installation	2026	350,000
							P.S. 134 Tota	l: \$350,000

City Council	_	Building					FY - Construction	
District	Borough	ID	Org ID	School	Project #	Description	Start	Total
41	Brooklyn	K012		P.S. 12				
				ļ	DSF0001088032	State of Good Repair - Building Upgrade - Low-Voltage Electrical System	2026	3,451,140
						Auxiliary Signal/Bell System		
						Fire Alarm System		
						Public Address System		
						Sprinklers, Standpipe, Fire System:Wet Sprinkler Alarm Valve Assembly		
			K012	l	DSF0001083797	State of Good Repair - System Replacements - Kitchen Areas	2025	1,387,080
							P.S. 12 Total:	\$4,838,220
41	Brooklyn	K040		P.S. 40				
						Other		
			K040		DSF0001087377	IP Surveillance Camera Installation	2025	393,517
							P.S. 40 Total:	\$393,517
41	Brooklyn	K055		I.S. 55				<i><i><i>vooo,o</i></i></i>
	Brooklyn	1000	K493		DSF0001113880	Educational Enhancements - Educational Enhancements	2025	140.050
			11430	I	0001113000	- School Improvement and Restructuring	2025	140,250
						Technology		
							I.S. 55 Total:	\$140,250
41	Brooklyn	K135		P.S. 135				
						Other		
			K135		DSF0001087398	IP Surveillance Camera Installation	2026	375,000

City Council District	Borough	Building ID	Org ID	School Project #	Description	FY - Construction Start	Total
						P.S. 135 Total:	\$375,000
41	Brooklyn	K137		P.S. 137			
				DSF0001089875	State of Good Repair - Building Upgrade - Flood Elimination	2026	1,341,097
					Drain/Waste/Vent and Storm System:Sump Pump		
					Interior:Structural:Foundation Walls		
					Interior:Structural:Vaults-Bunkers		
					Other		
			K137	DSF0001087399	IP Surveillance Camera Installation	2026	350,000
						P.S. 137 Total:	\$1,691,097
41	Brooklyn	K150		P.S. 150			
					Other		
			K150	DSF0001087403	IP Surveillance Camera Installation	2025	230,739
						P.S. 150 Total:	\$230,739
41	Brooklyn	K178		P.S. 178			
			K178	DSF0001090504	State of Good Repair - System Replacements - Heating Plant Upgrade	2026	201,541
						P.S. 178 Total:	\$201,541
41	Brooklyn	K183		P.S. 183			
	·		K446	DSF0001090601	State of Good Repair - System Replacements - Toilets - Students	2025	200,000
						P.S. 183 Total:	\$200,000
41	Brooklyn	K191		P.S. 191			

City Council District	Borough	Building ID	Org ID	School	Project #	Description	FY - Construction Start	Total
			- 5			Other		
			K191		DSF0001087417	IP Surveillance Camera Installation	2025	322,900
							P.S. 191 Total:	\$322,900
41	Brooklyn	K221		P.S. 221				
					DSF0001063667	State of Good Repair - Building Upgrade - Flood Elimination	2026	694,724
						Drain/Waste/Vent and Storm System:Sump Pump		
						Interior:Structural:Foundation Walls		
					DSF0001012959	State of Good Repair - System Replacements - Exterior Masonry	2026	4,705,499
						Exterior:Chimney		
						Exterior:Exterior Walls		
					DSF0001012958	State of Good Repair - System Replacements - Parapets Exterior:Parapets	2026	461,754
					DSF0001012957	State of Good Repair - System Replacements - Roofs	2026	469,499
						Exterior:Roof:Roofing		
						Exterior:Roof:Specialties		
						Other		
			K221		DSF0001087430	IP Surveillance Camera Installation	2025	303,653
							P.S. 221 Total:	\$6,635,129
41	Brooklyn	K232		I.S. 232				
			K581		DSF0001008740	Educational Enhancements - Educational Enhancements - Room Conversions / Partitioning Accessibility	2025	206,073

City Council District	Borough	Building ID	Org ID	School	Project #	Description	FY - Construction Start	Total
			K581	[DSF0001008741	Educational Enhancements - Educational Enhancements - Room Conversions / Partitioning Accessibility	2025	132,509
			K581	Γ	DSF0001008743	Educational Enhancements - Educational Enhancements - School Improvement and Restructuring Accessibility	2025	150,161
							I.S. 232 Total:	\$488,743
41	Brooklyn	K252		I.S. 252				
			K588	Γ	DSF0001111677	State of Good Repair - System Replacements - Cafeteria / Multipurpose Room Upgrade	2025	666,666
							I.S. 252 Total:	\$666,666
41	Brooklyn	K263		P.S./I.S. 3	323			
				Γ	DSF0001111644	State of Good Repair - System Replacements - Toilets - Students	2026	200,000
							P.S./I.S. 323 Total:	\$200,000
41	Brooklyn	K284		P.S. 284				
			K284	Ε	DSF0000849835	Educational Enhancements - Educational Enhancements - Innovative, Diverse, Equitable, Accessible Spaces	2025	8,304,271
						Swimming Pools INTERIOR:POOLS		
						SWIMMING POOL		
				Γ	DSF0001083967	Educational Enhancements - Educational Enhancements - Innovative, Diverse, Equitable, Accessible Spaces	2025	47,657
				_		Accessibility		
				Γ	DSF0001014058	State of Good Repair - Building Upgrade - Flood Elimination	2025	3,207,675

City Council District	Borough	Building ID	Org ID	School Project #	Description	FY - Construction Start	Total
					Drain/Waste/Vent and Storm System:Sump Pump		
					Interior:Structural:Foundation Walls		
				DSF0001014064	State of Good Repair - System Replacements - Exterior Masonry	2025	10,227,228
					Exterior:Cornice		
					Exterior:Exterior Walls		
				DSF0001014063	State of Good Repair - System Replacements - Parapets	2025	424,914
					Exterior:Coping		
					Exterior:Parapets		
				DSF0001014062	State of Good Repair - System Replacements - Roofs	2025	4,757,739
					Exterior:Plaza Deck		
					Exterior:Roof:Roofing		
					Exterior:Roof:Specialties		
				DSF0001036326	State of Good Repair - System Replacements - Windows Exterior:Windows	2025	8,177,309
						P.S. 284 Total:	\$35,146,793
41	Brooklyn	K309		P.S. 309			
	-				Other		
			K309	DSF0001087448	IP Surveillance Camera Installation	2026	425,000
-						P.S. 309 Tota	I: \$425,000
41	Brooklyn	K327		P.S. 327 (TANDEM K396-D	075)		
	-			DSF0001087240	State of Good Repair - System Replacements - Exterior Masonry	2026	1,456,255
				DSF0001065402	State of Good Repair - System Replacements - Parapets	2026	433,669

City Council District	Borough	Building ID	Org ID	School	Project #	Description	FY - Construction Start	Total
						Exterior:Parapets		
					DSF0001065401	State of Good Repair - System Replacements - Roofs Exterior:Roof:Roofing	2026	12,568,982
						Exterior:Roof:Specialties		
						P.S. 327 (TANDEN	I K396-D75) Total:	\$14,458,906
41	Brooklyn	K391		I.S. 391				
					DSF0001087239	State of Good Repair - Building Upgrade - Low-Voltage Electrical System	2025	3,240,599
					DSF0001093443	State of Good Repair - System Replacements - Heating Plant Upgrade	2025	5,543,929
						Air Conditioning Split System Air Conditioning:Chilled Water System:Air Cooled Chiller		
						Air Conditioning:Chilled Water System:Air Cooled Condenser		
						Air Conditioning:Chilled Water System:Chilled Water Distribution: Piping, Pumps and Auxiliaries		
						Air Conditioning:Refrigerant Piping		
						Air Conditioning:Return Fan		
							I.S. 391 Total:	\$8,784,528
41	Brooklyn	K457		BOYS H	IS AF (OLD)			
			K553		DSF0001093850	State of Good Repair - Rehabilitation of Physical Education Facilities - Athletic Fields	2025	50,000
						BO	YS HS AF (OLD) Tot	al: \$50,000
41	Brooklyn	K907		BROWN	ISVILLE DIPLOMA I	PLUS HS		

City Council District	Borough	Building ID	Org ID	School	Project #	Description	FY - Construction Start	Total
				D	SF0001113747	State of Good Repair - System Replacements - Domestic Piping	2025	55,932
						Waste System		
						BROWNSVILLE DIPL	OMA PLUS HS Total:	\$55,932
41	Brooklyn	KBAC		SHIRLEY	CHISHOLM DCC #	¥ 4		
				D	SF0001112184	System Expansion - New Construction-Additional Capacity - Leased Facility Improvements Accessibility	2025	63,421
						SHIRLEY CHIS	HOLM DCC # 4 Total:	\$63,421

City Council District	Dereush	Building ID		School Project #	Description	FY - Construction Start	Total
District	Borough	טו	Org ID	School Project #	Description	Start	Total
42	Brooklyn	K013		P.S. 13			
			K013	DSF0001113768	Educational Enhancements - Educational Enhancements - School Improvement and Restructuring Technology	2025	54,741
					Other		
			K013	DSF0001087367	IP Surveillance Camera Installation	2025	414,813
						P.S. 13 Total:	\$469,554
42	Brooklyn	K072		P.S. 72			
			K677	DSF0001111728	State of Good Repair - System Replacements - Cafeteria / Multipurpose Room Upgrade	2025	666,666
						P.S. 72 Total:	\$666,666
42	Brooklyn	K149		P.S. 149			
					Other		
			K149	DSF0001087402	IP Surveillance Camera Installation	2025	313,825
						P.S. 149 Total:	\$313,825
42	Brooklyn	K158		P.S. 158			
					Other		
			K158	DSF0001087407	IP Surveillance Camera Installation	2025	303,165
						P.S. 158 Total:	\$303,165
42	Brooklyn	K159		P.S. 159			
			KAEO		Other		
			K159	DSF0001087408	IP Surveillance Camera Installation	2026	400,000

City Council District	Borough	Building ID	Org ID	School	Project #	Description	FY - Construction Start	Total
							P.S. 159 Total:	\$400,000
42	Brooklyn	K165		P.S. 165				
						Other		
			K165	DSFC	0001087410	IP Surveillance Camera Installation	2026	400,000
							P.S. 165 Total:	\$400,000
42 Brooklyn	K166		I.S. 166					
				DSFC	001117959	State of Good Repair - System Replacements - Heating Plant Upgrade	2026	185,703
							I.S. 166 Total:	\$185,703
42 Brooklyn	Brooklyn	K190		P.S. 190				
						Other		
				DSFC	0001035019	IP Surveillance Camera Installation	2025	350,833
							P.S. 190 Total:	\$350,833
42	Brooklyn	K218		I.S. 218				
				DSFC	0001085808	State of Good Repair - System Replacements - Exterior Masonry	2025	906,940
							I.S. 218 Total:	\$906,940
42	Brooklyn	K260		P.S. 260				
						Other		
			K325	DSFC	0001087439	IP Surveillance Camera Installation	2026	400,000
							P.S. 260 Total:	\$400,000

City Council District	Borough	Building ID	Org ID	School Project #	Description	FY - Construction Start	Total
42	Brooklyn	K273		P.S. 273			
			K273	DSF0001087442	<i>Other</i> IP Surveillance Camera Installation	2025	320,956
						P.S. 273 Total:	\$320,956
42	Brooklyn	K292		I.S. 292			
				DSF0001092609	State of Good Repair - System Replacements - Exterior Masonry	2025	1,561,481
					Exterior:Areaway		
					Exterior:Chimney		
					Exterior: Exterior Soffits		
					Exterior:Exterior Walls		
					Exterior:Louver		
				DSF0001064959	State of Good Repair - System Replacements - Roofs	2025	5,724,450
					Exterior:Roof:Roofing		
					Exterior:Roof:Specialties		
						I.S. 292 Total:	\$7,285,931
42	Brooklyn	K306		P.S. 306			
					Other		
			K306	DSF0001087447	IP Surveillance Camera Installation	2025	385,635
						P.S. 306 Total:	\$385,635
42	Brooklyn	K328		P.S. 328			
				DSF0001112368	System Expansion - New Physical Education Facilities - Playgrounds	2027	2,000,000

District Borough ID Org ID School Project # Description K328 DSF0001087451 IP Surveillance Camera Installation 42 Brooklyn K364 I.S. 364 K364 DSF0001087454 Other IP Surveillance Camera Installation	Start 2025 P.S. 328 Total: 2026 I.S. 364 Total	Total 328,267 \$2,328,267 300,000 1: \$300,000
42 Brooklyn K364 I.S. 364 <i>Other</i>	P.S. 328 Total: 2026	\$2,328,267 300,000
Other	2026	300,000
Other		
•		
K364 DSF0001087454 IP Surveillance Camera Installation		
	I.S. 364 Total	: \$300.000
		+)
42 Brooklyn K436 JEFFERSON HS AF		
DSF0001066063 State of Good Repair - Rehabilitation of Physical Education Facilities - Athletic Fields	2025	40,412,428
Athletic Field:Exterior Lighting		
Athletic Field:Local Sound System		
Athletic Field:Scoreboard		
Athletic Fields: Playing Surface		
Athletic Fields:Seating		
Classroom/Corridor/Administrative Space:Lighting Lighting Fixture - Fluorescent	:	
Classroom/Corridor/Administrative Space:Lighting Lighting Fixture - Incandescent	:	
Domestic Water System		
Drain/Waste/Vent and Storm System: Sewage/Waste/Vent Piping		
Exterior:Doors:Doors and Frames		
Exterior:Doors:Transom/Side Light		

Exterior:Exterior Walls Exterior:Roof:Roofing Exterior:Stairs/Ramps: Exterior Fixtures:Staff and Other Fixtures:Student:Drinking Fountain Fixtures:Student:Lavatory/Sink Fixtures:Student:Locker Room Shower Fixtures:Student:Toilet Fixtures:Student:Urinal Gas Fired Furnace Gas Service:Gas Distribution Piping Grounding System Interior:Toilet Rooms - Staff	uction Total
Exterior:Stairs/Ramps: Exterior Fixtures:Staff and Other Fixtures:Student:Drinking Fountain Fixtures:Student:Lavatory/Sink Fixtures:Student:Locker Room Shower Fixtures:Student:Toilet Fixtures:Student:Urinal Gas Fired Furnace Gas Service:Gas Distribution Piping Grounding System Interior:Toilet Rooms - Staff	
Fixtures:Staff and OtherFixtures:Student:Drinking FountainFixtures:Student:Lavatory/SinkFixtures:Student:Locker Room ShowerFixtures:Student:ToiletFixtures:Student:UrinalGas Fired FurnaceGas Service:Gas Distribution PipingGrounding SystemInterior:Toilet Rooms - Staff	
Fixtures:Student:Drinking Fountain Fixtures:Student:Lavatory/Sink Fixtures:Student:Locker Room Shower Fixtures:Student:Toilet Fixtures:Student:Urinal Gas Fired Furnace Gas Service:Gas Distribution Piping Grounding System Interior:Toilet Rooms - Staff	
Fixtures:Student:Lavatory/Sink Fixtures:Student:Locker Room Shower Fixtures:Student:Toilet Fixtures:Student:Urinal Gas Fired Furnace Gas Service:Gas Distribution Piping Grounding System Interior:Toilet Rooms - Staff	
Fixtures:Student:Lavatory/Sink Fixtures:Student:Locker Room Shower Fixtures:Student:Toilet Fixtures:Student:Urinal Gas Fired Furnace Gas Service:Gas Distribution Piping Grounding System Interior:Toilet Rooms - Staff	
Fixtures:Student:Toilet Fixtures:Student:Urinal Gas Fired Furnace Gas Service:Gas Distribution Piping Grounding System Interior:Toilet Rooms - Staff	
Fixtures:Student:Urinal Gas Fired Furnace Gas Service:Gas Distribution Piping Grounding System Interior:Toilet Rooms - Staff	
Gas Fired Furnace Gas Service:Gas Distribution Piping Grounding System Interior:Toilet Rooms - Staff	
Gas Service:Gas Distribution Piping Grounding System Interior:Toilet Rooms - Staff	
Grounding System Interior:Toilet Rooms - Staff	
Interior: Toilet Rooms - Staff	
Interior: Toilet Rooms - Staff	
Looker Poomilighting Lighting Eivturg - Elugropoont	
Locker Room:Lighting:Lighting Fixture - Fluorescent	
Panel Board	
Service Switch	
Site:Drainage System for Concrete	
Site:Fences	
Site:Irrigation System	
Site:Paving:Site Sidewalks & Walkways:Asphalt	
Site:Paving:Student Non-Use:Asphalt	
Site:Paving:Student Use:Asphalt	
Site:Retaining Walls	
Site:Site Walls (Not Retaining Walls)	
Switchboard	

City Council District	Borough	Building ID	Org ID	School	Project #	Description	FY - Construction Start	Total
						Telephone System		
						Toilet Room - Staff:Lighting:Lighting Fixture - Fluorescent		
						Toilet Room - Staff:Lighting:Lighting Fixture - Incandescent		
						Toilet Room - Student:Lighting:Lighting Fixtur Fluorescent	e -	
						Ventilation:Metal Ductwork		
				D	SF0001083910	State of Good Repair - Rehabilitation of Physical Education Facilities - Athletic Fields	2025	31,204,874
							JEFFERSON HS AF Total:	\$71,617,302

City Council	Dental	Building	0			FY - Construction	T . / . I
District	Borough	ID	Org ID	School Project #	Description	Start	Total
43	Brooklyn	K096		I.S. 96			
			K096	DSF0001112100	Educational Enhancements - Educational Enhancements - School Improvement and Restructuring Toilets - Students	2025	320,000
						I.S. 96 Total:	\$320,000
43	Brooklyn	K105		P.S. 105			
					Other		
			K105	DSF0001087387	IP Surveillance Camera Installation	2026	450,000
						P.S. 105 Total:	\$450,000
43	Brooklyn	K205		P.S. 205			
				DSF0001091043	State of Good Repair - Building Upgrade - Low-Voltage Electrical System	2026	1,993,937
					Auxiliary Signal/Bell System		
					Public Address System		
					Sprinklers, Standpipe, Fire System:Wet Sprinkler Alarm Valve Assembly		
				DSF0001112371	System Expansion - New Physical Education Facilities - Playgrounds	2027	2,000,000
						P.S. 205 Total:	\$3,993,937
43	Brooklyn	K247		P.S. 247			
					Other		
			K247	DSF0001087434	IP Surveillance Camera Installation	2026	375,000
						P.S. 247 Total:	\$375,000

City Council District	Borough	Building ID	Org ID	School	Project #	Description	FY - Construction Start	Total
43	Brooklyn	K721		BROOKLY	N STUDIO (TANI	DEM K128)		
				DS	F0001111689	State of Good Repair - System Replacements - Cafeteria / Multipurpose Room Upgrade	2025	666,666
						BROOKLYN STUDIO (T	ANDEM K128) Total:	\$666,666

City Council District	Borough	Building ID	Org ID	School Project #	Description	FY - Construction Start	Total
44	Brooklyn	K048		P.S. 48	•		
	Brooklyn				04har		
			K048	DSF0001087379	Other IP Surveillance Camera Installation	2026	400,000
						P.S. 48 Total:	\$400,000
44	Brooklyn	K131		P.S. 131			
				DSF0001112397	State of Good Repair - System Replacements - Domestic Piping	2026	871,786
				DSF0001112396	System Expansion - New Physical Education Facilities - Playgrounds	2026	233,758
				DSF0001113883	System Expansion - New Physical Education Facilities - Playgrounds Accessibility	2025	50,000
					Other		
			K131	DSF0001087396	IP Surveillance Camera Installation	2025	403,638
						P.S. 131 Total:	\$1,559,182
44	Brooklyn	K177		P.S. 177			
					Other		
			K177	DSF0001087413	IP Surveillance Camera Installation	2026	425,000
						P.S. 177 Total:	\$425,000
44	Brooklyn	K180		P.S. 180			
			K180	DSF0001034703	System Expansion - New Physical Education Facilities - Playgrounds	2025	2,364,495
						P.S. 180 Total:	\$2,364,495

City Council District	Borough	Building ID	Org ID	School Project	# Description	FY - Construction Start	Total
44	Brooklyn	K215		P.S. 215			
					Other		
			K215	DSF000108742	7 IP Surveillance Camera Installation	2026	400,000
						P.S. 215 Total:	\$400,000
44	Brooklyn	K223		I.S. 223			
			K223	DSF000082191	1 State of Good Repair - Building Upgrade - Reinforcing Support Elements	2025	533,861
						I.S. 223 Total:	\$533,861
44	Brooklyn	K228		I.S. 228			
			K228	DSF000111390	9 System Expansion - New Construction-Additional Capacity - Capacity - Interior Modernization Accessibility	2026	50,000
						I.S. 228 Total:	\$50,000
44	Brooklyn	K505		FRANKLIN D. ROOSEVI	ELT HS		
				DSF000111169	9 State of Good Repair - System Replacements - Kitchen Areas	2026	825,000
					FRANKLIN D. R	OOSEVELT HS Total:	\$825,000
44	Brooklyn	K525		EDWARD R. MURROW	HS		
				DSF000111170	0 State of Good Repair - System Replacements - Kitchen Areas	2026	825,000
					EDWARD R	. MURROW HS Total:	\$825,000

City Council	_	Building					FY - Construction	_
District	Borough	ID	Org ID	School	Project #	Description	Start	Total
45	Brooklyn	K119		P.S. 119				
						Other		
			K119	DSF000	01087393	IP Surveillance Camera Installation	2026	375,000
							P.S. 119 Total:	\$375,000
45	Brooklyn	K152		P.S. 152				
						Other		
			K315	DSF000	01087404	IP Surveillance Camera Installation	2026	500,000
							P.S. 152 Total:	\$500,000
45	Brooklyn	K181		P.S. 181				
			K181	DSF000)1111723	State of Good Repair - System Replacements - Cafeteria / Multipurpose Room Upgrade	2026	566,666
							P.S. 181 Total:	\$566,666
45	Brooklyn	K193		P.S. 193				
						Other		
			K193	DSF000	01087418	IP Surveillance Camera Installation	2026	400,000
							P.S. 193 Total:	\$400,000
45	Brooklyn	K208		P.S. 208				
						Other		
			K208	DSF000	01087424	IP Surveillance Camera Installation	2025	352,125
							P.S. 208 Total:	\$352,125

City Council District	Borough	Building ID	Org ID	School Project #	Description	FY - Construction Start	Total
45	Brooklyn	K240		I.S. 240			
			K240	DSF0001111671	State of Good Repair - System Replacements - Cafeteria / Multipurpose Room Upgrade	2025	666,666
						I.S. 240 Total:	\$666,666
45	Brooklyn	K251		P.S. 251			
			K251	DSF0001087437	<i>Other</i> IP Surveillance Camera Installation	2026	400,000
						P.S. 251 Total:	\$400,000
45	Brooklyn	K405		MIDWOOD HS			
				DSF0001093564	State of Good Repair - System Replacements - Electrical Systems	2025	554,926
					Grounding System		
					Panel Board		
					Service Switch Switchboard		
				DSF0001111729	State of Good Repair - System Replacements - Kitchen Areas	2026	825,000
						MIDWOOD HS Total:	\$1,379,926
45	Brooklyn	K415		SAMUEL J. TILDEN EDUCA	ATIONAL CAMPUS		
				DSF0001085800	State of Good Repair - Building Upgrade - Low-Voltage Electrical System	2025	4,776,074
				DSF0001034316	State of Good Repair - System Replacements - Cafeteria / Multipurpose Room Upgrade	2025	3,083,512
				DSF0001034999	State of Good Repair - System Replacements - Cafeteria / Multipurpose Room Upgrade	2025	212,776

City Council		Building		Sahaal	Drojoot #	Description	FY - Construction	Total
District	Borough	ID	Org ID	School	Project #	Description	Start	Total
						Accessibility		
				DS	F0001111744	State of Good Repair - System Replacements - Cafeter / Multipurpose Room Upgrade	a 2025	666,666
						SAMUEL J. TILDEN EDUCAT	IONAL CAMPUS Total:	\$8,739,028
45	Brooklyn	K852		P.S. 326				
						Other		
			K326	DS	F0001087460	IP Surveillance Camera Installation	2026	325,000
							P.S. 326 Total:	\$325,000
45	Brooklyn	K864		P.S. 361 (O	LD 89)			
				DS	F0001034289	State of Good Repair - System Replacements - Exterior Masonry	2025	386,840
						Accessibility		
							P.S. 361 (OLD 89) Total:	\$386,840

New York City School Construction Authority New York City Department of Education Proposed Five-Year Capital Plan Amendment Fiscal Years 2025 - 2029 School Based Report City Council District 46 Fiscal Years 2025 - 2027

City Council District	Borough	Building ID	Org ID	School	Project #	Description	FY - Construction Start	Total
46	Brooklyn	K078		I.S. 78				
	,		K078		SF0001112107	Educational Enhancements - Educational Enhancements - Room Conversions / Partitioning	2025	1,240,345
			K078	DS	SF0001112110	Educational Enhancements - Educational Enhancements - Room Conversions / Partitioning	2025	225,115
						Accessibility		
							I.S. 78 Total:	\$1,465,460
46	Brooklyn	K115		P.S. 115				
						Other		
			K115	DS	SF0001087391	IP Surveillance Camera Installation	2025	354,701
							P.S. 115 Total:	\$354,701
46	Brooklyn	K194		P.S. 194				
						Other		
			K194	DS	SF0001087419	IP Surveillance Camera Installation	2026	400,000
							P.S. 194 Total:	\$400,000
46	Brooklyn	K277		P.S. 277				
						Other		
			K277	DS	SF0001087443	IP Surveillance Camera Installation	2026	375,000
							P.S. 277 Total:	\$375,000
46	Brooklyn	K279		P.S. 279				
			K279	ח	SF0001087444	<i>Other</i> IP Surveillance Camera Installation	2020	450.000
			11219	Da	51 000 1007 444		2026	450,000

New York City School Construction Authority New York City Department of Education Proposed Five-Year Capital Plan Amendment Fiscal Years 2025 - 2029 School Based Report City Council District 46 Fiscal Years 2025 - 2027

City Council District	Porough	Building		Sahaal	Drojoot #	Description	FY - Construction Start	Total
District	Borough	ID	Org ID	School	Project #	Description	Start	Total
							P.S. 279 Total:	\$450,000
46	Brooklyn	K312		P.S. 312				
						Other		
			K312	DS	SF0001087449	IP Surveillance Camera Installation	2026	425,000
							P.S. 312 Total:	\$425,000
46	Brooklyn	K495		FRANK J.	MACCHIAROLA	EDUCATIONAL COMPLEX		
			K611	DS	SF0001112111	Educational Enhancements - Educational Enhancements - Room Conversions / Partitioning	2025	687,837
				DS	SF0001112112	Educational Enhancements - Educational Enhancements - Room Conversions / Partitioning Accessibility	2025	76,479
						FRANK J. MACCHIAROLA EDUCATIONA	L COMPLEX Total:	\$764,316

New York City School Construction Authority New York City Department of Education Proposed Five-Year Capital Plan Amendment Fiscal Years 2025 - 2029 School Based Report City Council District 47 Fiscal Years 2025 - 2027

City Council District	Borough	Building ID	Org ID	School Project #	Description	FY - Construction Start	Total
47	Brooklyn	K090		P.S. 90			
					Other		
			K090	DSF0001087384	IP Surveillance Camera Installation	2025	350,682
						P.S. 90 Total:	\$350,682
47	Brooklyn	K102		P.S. 102			. ,
					Other		
			K102	DSF0001087386	IP Surveillance Camera Installation	2025	349,178
						P.S. 102 Total:	\$349,178
47	Brooklyn	K163		P.S. 163			
				DSF0001062546	State of Good Repair - System Replacements - Exterior Masonry	2026	3,736,831
					Exterior:Chimney		
					Exterior:Exterior Walls		
				DSF0001087262	State of Good Repair - System Replacements - Parapets	2026	448,356
					Other		
			K748	DSF0001087409	IP Surveillance Camera Installation	2026	475,000
						P.S. 163 Total:	\$4,660,187
47	Brooklyn	K185		P.S. 185			
				DSF0001062936	State of Good Repair - System Replacements - Floors Interior:Classrooms/Corridors/Admin Spaces:Floor Finish	2025	2,580,897
				DSF0001111803	State of Good Repair - System Replacements - Floors	2025	384,103

New York City School Construction Authority New York City Department of Education Proposed Five-Year Capital Plan Amendment Fiscal Years 2025 - 2029 School Based Report City Council District 47 Fiscal Years 2025 - 2027

		Duilding				FY - Construction	
City Council District	Borough	Building ID	Org ID	School Project #	Description	Start	Total
			-	-	Accessibility		
					Other		
			K185	DSF0001087415	IP Surveillance Camera Installation	2026	375,000
						P.S. 185 Total:	\$3,340,000
47	Brooklyn	K188		P.S. 188			
					Other		
			K188	DSF0001087416	IP Surveillance Camera Installation	2025	457,031
						P.S. 188 Total:	\$457,031
47	Brooklyn	K212		P.S. 212			
					Other		
			K212	DSF0001087425	IP Surveillance Camera Installation	2026	425,000
						P.S. 212 Total:	\$425,000
47	Brooklyn	K216		P.S. 216			
					Other		
			K216	DSF0001087428	IP Surveillance Camera Installation	2026	400,000
						P.S. 216 Total:	\$400,000
47	Brooklyn	K239		I.S. 239			
			K239	DSF0001111676	State of Good Repair - System Replacements - Cafeteria / Multipurpose Room Upgrade	2025	666,666
						I.S. 239 Total:	\$666,666
47	Brooklyn	K400		LAFAYETTE EDUCATIONA	L CAMPUS		

New York City School Construction Authority New York City Department of Education Proposed Five-Year Capital Plan Amendment Fiscal Years 2025 - 2029 School Based Report City Council District 47 Fiscal Years 2025 - 2027

City Council District	Borough	Building ID	Org ID	School	Project #	Description	FY - Constructior Start	ı Total
					DSF0001111678	State of Good Repair - System Replacements - Cafeteria / Multipurpose Room Upgrade	2025	666,666
			K337		DSF0001093534	State of Good Repair - System Replacements - Toilets - Students	2026	200,000
						LAFAYETTE EDUCATION	AL CAMPUS Tota	I: \$866,666
47	Brooklyn	K410		ABRAHA	AM LINCOLN HS			
					DSF0001085834	State of Good Repair - Rehabilitation of Physical Education Facilities - Swimming Pools	2025	19,909,140
					DSF0001111804	State of Good Repair - Rehabilitation of Physical Education Facilities - Swimming Pools Accessibility	2025	1,476,028
						ABRAHAM LIN	COLN HS Total:	\$21,385,168
47	Brooklyn	K490		FORT H	AMILTON HS			
					DSF0001035205	State of Good Repair - Building Upgrade - Climate Control	2026	11,719,346
			K490		DSF0000912504	State of Good Repair - System Replacements - Domestic Piping	2025	1,365,854
						FORT HAM	LTON HS Total:	\$13,085,200
47	Brooklyn	K940		I.S. 30				
						Other		
			K030		DSF0001087461	IP Surveillance Camera Installation	2026	300,000
							I.S. 30 Tota	I: \$300,000

New York City School Construction Authority New York City Department of Education Proposed Five-Year Capital Plan Amendment Fiscal Years 2025 - 2029 School Based Report City Council District 48 Fiscal Years 2025 - 2027

City Council District	Borough	Building ID	Org ID	School	Project #	Description	FY - Construction Start	Total
48	Brooklyn	K014		I.S. 14				
				DS	F0001088082	State of Good Repair - System Replacements - Exterior Masonry	2025	1,495,905
						Exterior:Areaway		
						Exterior:Exterior Walls		
						Exterior:Louver		
				DS	F0001060336	State of Good Repair - System Replacements - Parapets Exterior:Parapets	2025	1,779,315
							I.S. 14 Total:	\$3,275,220
48	Brooklyn	K153		P.S. 153				
						Other		
			K153	DS	F0001087405	IP Surveillance Camera Installation	2026	375,000
							P.S. 153 Total:	\$375,000
48	Brooklyn	K195		P.S. 195				
						Other		
			K195	DS	F0001087420	IP Surveillance Camera Installation	2026	350,000
							P.S. 195 Total:	\$350,000
48	Brooklyn	K197		P.S. 197				
						Other		
			K197	DS	F0001087421	IP Surveillance Camera Installation	2025	478,940
							P.S. 197 Total:	\$478,940

New York City School Construction Authority New York City Department of Education Proposed Five-Year Capital Plan Amendment Fiscal Years 2025 - 2029 School Based Report City Council District 48 Fiscal Years 2025 - 2027

City Council District	Borough	Building ID	Org ID	School	Project #	Description	FY - Construction Start	Total
48	Brooklyn	K209		P.S. 209				
				DS	F0001112198	Educational Enhancements - Educational Enhancements - Room Conversions / Partitioning	2025	1,038,326
			K209	DS	F0001112199	Educational Enhancements - Educational Enhancements - Room Conversions / Partitioning Accessibility	2025	59,048
							P.S. 209 Total:	\$1,097,374
48	Brooklyn	K234		I.S. 234				
			K234	DS	F0001111672	State of Good Repair - System Replacements - Cafeteria / Multipurpose Room Upgrade	2025	666,666
							I.S. 234 Total	: \$666,666
48	Brooklyn	K286		P.S. 811 (O	LD P286)			
				DS	F0000912810	Educational Enhancements - Educational Enhancements - Accessibility	2026	13,873,450
				DS	F0001014094	State of Good Repair - Building Upgrade - Low-Voltage Electrical System	2026	3,163,810
						Fire Alarm System		
						Public Address System		
						P.S. 811 (OLD P286) Total:	\$17,037,260
48	Brooklyn	K535		LEON GOL	DSTEIN HS			
			K535	DS	F0001111732	State of Good Repair - System Replacements - Cafeteria / Multipurpose Room Upgrade	2025	666,666
						LEON GO	DLDSTEIN HS Total	: \$666,66

New York City School Construction Authority New York City Department of Education Proposed Five-Year Capital Plan Amendment Fiscal Years 2025 - 2029 School Based Report City Council District 49 Fiscal Years 2025 - 2027

City Council		Building					FY - Construction	
District	Borough	ID	Org ID	School	Project #	Description	Start	Total
49	Staten Island	R013		P.S. 13				
			R013	I	DSF0001112178	Educational Enhancements - Educational Enhancements - Room Conversions / Partitioning	2026	937,656
			R013	I	DSF0001112179	Educational Enhancements - Educational Enhancements - Room Conversions / Partitioning	2025	64,287
						Accessibility		
				[DSF0001105502	State of Good Repair - System Replacements - Heating Plant Upgrade	2025	5,234,386
						Air Conditioning Split System Air Conditioning:Chilled Water System:Air Cooled Chiller		
						Air Conditioning:Chilled Water System:Air Cooled Condenser		
						Air Conditioning:Chilled Water System:Chilled Water Distribution: Piping, Pumps and Auxiliaries		
						Air Conditioning:Return Fan		
							P.S. 13 Total:	\$6,236,329
49	Staten Island	R014		P.S. 14				
				I	DSF0001105522	State of Good Repair - System Replacements - Toilets - Students	2025	200,000
							P.S. 14 Total:	\$200,000
49	Staten Island	R018		P.S. 18				
			R018	I	DSF0001111647	State of Good Repair - System Replacements - Toilets - Students	2025	200,000
							P.S. 18 Total:	\$200,000

New York City School Construction Authority New York City Department of Education Proposed Five-Year Capital Plan Amendment Fiscal Years 2025 - 2029 School Based Report City Council District 49 Fiscal Years 2025 - 2027

City Council District	Borough	Building ID	Org ID	School	Project #	Description	FY - Construction Start	Total
49	Staten Island	R020	OIGID	P.S. 20	Project #	Description	Start	TOLAI
43	Staten Island	11020		F.3. 20	DSF0001105588	State of Good Repair - System Replacements - Exterior Masonry Exterior:Chimney	2026	1,328,378
					DSF0001105587	State of Good Repair - System Replacements - Parapets Exterior:Parapets	2026	1,983,629
					DSF0001077627	State of Good Repair - System Replacements - Roofs Exterior:Roof:Roofing Exterior:Roof:Specialties	2026	1,996,769
							P.S. 20 Total:	\$5,308,776
49	Staten Island	R035		P.S. 35				
			R035		DSF0001087549	<i>Other</i> IP Surveillance Camera Installation	2026	300,000
							P.S. 35 Total:	\$300,000
49	Staten Island	R049		I.S. 49				
					DSF0001106045	State of Good Repair - System Replacements - Toilets - Students	2025	309,000
							I.S. 49 Total:	\$309,000
49	Staten Island	R061		I.S. 61				
					DSF0001112054	State of Good Repair - System Replacements - Paved Area - Blacktop	2025	944,061
							I.S. 61 Total:	\$944,061
49	Staten Island	R082		I.S. 82				

New York City School Construction Authority New York City Department of Education Proposed Five-Year Capital Plan Amendment Fiscal Years 2025 - 2029 School Based Report City Council District 49 Fiscal Years 2025 - 2027

City Council		Building					FY - Construction	
District	Borough	ID	Org ID	School	Project #	Description	Start	Total
			R028	DS	F0001111736	State of Good Repair - System Replacements - Cafeteria / Multipurpose Room Upgrade	2026	684,000
							I.S. 82 Total:	\$684,000
49	Staten Island	R470		CONCORD	HS (OLD 12)			
			R470	DS	F0001111648	State of Good Repair - System Replacements - Toilets - Students	2026	200,000
						CONCORD	HS (OLD 12) Total:	\$200,000

New York City School Construction Authority New York City Department of Education Proposed Five-Year Capital Plan Amendment Fiscal Years 2025 - 2029 School Based Report City Council District 50 Fiscal Years 2025 - 2027

City Council		Building				FY - Construction	
District	Borough	ID	Org ID	School Proje	t # Description	Start	Total
50	Staten Island	R026		P.S. 26			
			R026	DSF0001113	11 Educational Enhancements - Educational Enhancements - Room Conversions / Partitioning	2026	1,081,500
			R026	DSF0001113	12 Educational Enhancements - Educational Enhancements - Room Conversions / Partitioning Accessibility	2026	50,000
			R026	DSF0001105		2026	109,794
						P.S. 26 Total:	\$1,241,294
50	Staten Island	R051		I.S. 51			
			R051	DSF0001111	61 State of Good Repair - System Replacements - Cafeteria / Multipurpose Room Upgrade	2025	666,666
						I.S. 51 Total:	\$666,666
50	Staten Island	R435		NEW DORP HS (NEW			
				DSF0001111	58 State of Good Repair - System Replacements - Cafeteria / Multipurpose Room Upgrade	2025	666,666
					NEW DO	RP HS (NEW) Total:	\$666,666
50	Staten Island	R440		STATEN ISLAND TEC	HNICAL HS		
				DSF0001078	12 State of Good Repair - Building Upgrade - Reinforcing Support Elements	2025	2,355,628
					Interior:Structural:Columns/Beams/Bearing Walls		
				DSF0001111	57 State of Good Repair - System Replacements - Cafeteria / Multipurpose Room Upgrade	2025	666,666
					STATEN ISLAND TEC	HNICAL HS Total:	\$3,022,294

New York City School Construction Authority New York City Department of Education Proposed Five-Year Capital Plan Amendment Fiscal Years 2025 - 2029 School Based Report City Council District 50 Fiscal Years 2025 - 2027

City Council District	Borough	Building ID	Org ID	School	Project #	Description	FY - Construction Start	Total
50	Staten Island	R880		P.S. 80 (PE	TR COMPL-BLD	IG B)		
				DS	F0001078785	State of Good Repair - Building Upgrade - Reinforcing Support Elements	2025	2,929,725
						Interior:Structural:Columns/Beams/Bearing Walls		
						P.S. 80 (PETR COM	PI-BIDG B) Total	\$2 929 725

P.S. 80 (PETR COMPL-BLDG B) Total: \$2,929,725

New York City School Construction Authority New York City Department of Education Proposed Five-Year Capital Plan Amendment Fiscal Years 2025 - 2029 School Based Report City Council District 51 Fiscal Years 2025 - 2027

City Council District	Borough	Building ID	Org ID	School	Project #	Description	FY - Construction Start	Total
51	Staten Island	R007		I.S. 7				
01		1.007	R007		DSF0001105450	State of Good Repair - System Replacements - Ventilation	2025	188,894
							I.S. 7 Total:	\$188,894
51	Staten Island	R008		P.S. 8				
						Other		
			R008		DSF0001087546	IP Surveillance Camera Installation	2026	400,000
							P.S. 8 Total:	\$400,000
51	Staten Island	R024		I.S. 24				
			R024		DSF0001111664	State of Good Repair - System Replacements - Cafeteria / Multipurpose Room Upgrade	2025	666,666
							I.S. 24 Total:	\$666,666
51	Staten Island	R032		P.S. 32				
					DSF0001085302	State of Good Repair - System Replacements - Exterior Masonry	2026	2,679,231
							P.S. 32 Total:	\$2,679,231
51	Staten Island	R034		I.S. 34 (OLD TOTTENVILLE)			
			R034		DSF0000792707	State of Good Repair - Building Upgrade - Climate Control	2026	2,961,807
			D004		D050004444000	CLIMATE CONTROL SYSTEM		
			R034		DSF0001111663	State of Good Repair - System Replacements - Cafeteria / Multipurpose Room Upgrade	2025	666,666
			R034		DSF0000798376	State of Good Repair - System Replacements - Heating	2026	8,785,186

New York City School Construction Authority New York City Department of Education Proposed Five-Year Capital Plan Amendment Fiscal Years 2025 - 2029 School Based Report City Council District 51 Fiscal Years 2025 - 2027

City Council District	Borough	Building ID	Org ID) School	Project #		FY -	
						Description	Construction Start	Tota
			- 3			Plant Upgrade		
						I.S. 34 (OLD TOTT	ENVILLE) Total:	\$12,413,65
51	Staten Island	R043		JERON	IE PARKER CAMPUS	6		
					DSF0001111662	State of Good Repair - System Replacements - Cafeteria / Multipurpose Room Upgrade	2025	666,666
						JEROME PARK	ER CAMPUS Total:	\$666,666
51	Staten Island	R053		P.S. 53	i			
					DSF0001111861	State of Good Repair - Building Upgrade - Flood Elimination	2025	2,982,987
							P.S. 53 Total:	\$2,982,987
51	Staten Island	R055		P.S. 55				
						Other		
			R055		DSF0001087550	IP Surveillance Camera Installation	2026	400,000
							P.S. 55 Total:	\$400,000
51	Staten Island	R072		I.S. 72				
			R072		DSF0001111660	State of Good Repair - System Replacements - Cafeteria / Multipurpose Room Upgrade	2025	666,666
							I.S. 72 Total:	\$666,666
51	Staten Island	R075		I.S. 75				
			R075		DSF0001111659	State of Good Repair - System Replacements - Cafeteria / Multipurpose Room Upgrade	2025	666,666
							I.S. 75 Total:	\$666,666

New York City School Construction Authority New York City Department of Education Proposed Five-Year Capital Plan Amendment Fiscal Years 2025 - 2029 School Based Report City Council District 51 Fiscal Years 2025 - 2027

City Council District	Borough	Building ID	Org ID	School	Project #	Description	FY - Construction Start	n Total
51	Staten Island	R455		TOTTENVIL	LE HS			
				DSI	F0001106539	State of Good Repair - System Replacements - Electrical Systems	2025	3,238,608
						Grounding System		
						Panel Board		
						Service Switch		
						Switchboard		
				DSI	F0001134229	State of Good Repair - System Replacements - Exterior Masonry	2026	11,531,603
						Exterior:Chimney		
						Exterior:Exterior Soffits		
						Exterior:Exterior Walls		
						TOTTE	NVILLE HS Total:	\$14,770,211
51	Staten Island	R456		TOTTENVIL	LE HS AF			
				DSI	F0001027839	State of Good Repair - Rehabilitation of Physical Education Facilities - Athletic Fields	2025	32,177,050
						TOTTENVI	LE HS AF Total:	\$32,177,050
51	Staten Island	R840		P.S. 37 (OLI	D I24X)			
				DSI	F0001113716	State of Good Repair - System Replacements - Toilets - Students	2025	200,000
						P.S.	37 (OLD I24X) Tota	l: \$200,000